A PANEL STUDY OF INCOME DYNAMICS:

PROCEDURES AND TAPE CODES

1977 INTERVIEWING YEAR

WAVE X

A Supplement

Conducted under Contract with the Office of the Assistant Secretary for Planning and Evaluation, Department of Health, Education and Welfare



SURVEY RESEARCH CENTER



INSTITUTE FOR SOCIAL RESEARCH THE UNIVERSITY OF MICHIGAN ANN ARBOR, MICHIGAN

A PANEL STUDY OF INCOME DYNAMICS:

PROCEDURES AND TAPE CODES

1977 INTERVIEWING YEAR

WAVE X

A Supplement

Conducted under Contract with the Office of the Assistant Secretary for Planning and Evaluation, Department of Health, Education and Welfare



SURVEY RESEARCH CENTER



INSTITUTE FOR SOCIAL RESEARCH THE UNIVERSITY OF MICHIGAN ANN ARBOR, MICHIGAN ISR Code No. 3997

Permission is hereby granted for the quotation of this publication without prior specific permission for purposes of criticism, review, or evaluation, subject only to the "fair use" provisions of the Resolution on Permissions of the Association of American University Presses, including citation of the source.

> ISBN 0-87944-225-5 Published by the Institute for Social Research The University of Michigan, Ann Arbor, Michigan 48106

> > Published 1978 Printed in the United States of America

TABLE OF CONTENTS

Preface	
Section I:	Procedures for the 1977 Interviewing Year 1
Part 1:	Interviewing Procedures, 1977 Occupation Codes, Data Quality, Response Rates, and Weights and Independent Part Samples
Part 2:	1977 Questionnaires
Part 3:	Editing Procedures and Worksheets 41
Part 4:	Coding Procedures
Part 5:	Generated Variables and Additional Data 53
Part 6:	Ten-Year Individual Consistency Checks 55
Part 7:	Data Available
Part 8:	Notes on Use of Data 57
Section II:	Tape Codes for Wave X
Part 1:	1977 Family Tape Code Raw Data
	Generated Data
Part 2:	Ten-Year Individual Tape Code
Section III:	Indexes
Part 1:	Alphabetical Index of Ten-Year Family Code 249
Part 2:	Numerical Index of Ten-Year Family Code
Part 3:	Numerical Index of Ten-Year Individual Code 340
Part 4:	Index of the 1977 Employment Sections

v

PREFACE

Volumes I and II of <u>A Panel Study of Income Dynamics</u> contain the tape codes, indexes, available data, questionnaires and procedures specific to the first five years of data collection (1968-1972). These volumes also describe the early history of the study and basic procedures common to all ten years of interviewing. Five supplemental volumes, including this one, cover procedures, codes and questionnaires for Waves VI - X.

There are now five volumes of analysis in the series called <u>Five Thousand</u> <u>American Families -- Patterns of Economic Progress</u>. A sixth volume is nearing publication.* It is based largely on data gathered from interviewing both heads of families and wives in 1976 and is primarily concerned with sex and race differences in earnings. As in previous volumes, a chapter is devoted to other work in progress or recently completed using the panel study data. We would be happy to hear from anyone who would like to have us report such analysis in Volume VII.

We will have an eleventh wave of interviewing and perhaps more, but these decisions are made on a year-to-year basis, so it is never possible to be complacent about the study's future.

Staff

Greg J. Duncan and James N. Morgan are the principal researchers on this study. Others responsible include Joan Brinser, Richard Coe, Mary Corcoran, Anita Ernst, Beverly Harris, Priscilla Hildebrandt, Dan Hill, Martha Hill, Tecla Loup, Virginia Makrucki, Paula Pelletier, Anne Sears and Charles Stallman. Saul Hoffman, to our regret has left us to teach at the University of Delaware.

^{*}All of these publications may be ordered from the Sales Fulfillment Section, Institute for Social Research, P.O. Box 1248, Ann Arbor, MI 48106. A list of working papers by the study staff may be obtained from Anita Ernst at the Survey Research Center.

SECTION I

PROCEDURES FOR THE 1977 INTERVIEWING YEAR

Part 1: Interviewing Procedures, 1977 Occupation Codes, Data Quality, and Weights and Independent Part Samples

Interviewing Procedures

With no extra questionnaire for wives, 1977 interviewing settled back to normal. However, we attempted at second hand to keep our information about wives up to date by including more questions than usual about them in the head's questionnaire. Other questions which were either new this year or reinstated or expanded from previous questionnaires covered utility costs, the extent of supervision for workers who are supervised, whether retired people had stopped working for reasons of health, whether families who didn't receive food stamps thought that they were eligible for them and, if so, why they didn't get them. Several new questions were also added to identify users of Medicare and Medicaid. The average length of the interview was 25 minutes.

Although there was not much change in the content of the interviews, there was a major innovation in our method of keeping track of them. The whole 1977 field operation was monitored by computer. This was very effective in letting us know at any moment which interviews were outstanding, what part of the country they were in, and which interviewer had them. Bottlenecks could be found immediately, but unfortunately that did not always lead to correcting them. Even when their addresses are known, reaching inner city respondents with no telephones in neighborhoods where interviewers fear to tread is a growing problem that seems to lack a solution. In the last two years we have had to add a new and frustrating category of nonresponse - "never con-Thirty-four people were not contacted this year, most of them in tacted". large cities. New York and Philadelphia were the principal offenders with overall response rates of only 88 and 81 percent respectively.

In spite of interviewing difficulties in some areas, the response rate in 1977 was an improvement over 1976. We took 6,007 interviews out of a possible 6,203 giving us 96.8 percent overall, rising to 97.6 percent if the people we could not possibly have interviewed are removed from the base. These include the deceased, those too ill to talk to us, and recombined families (one interview is lost when couples who have separated and been interviewed separately, get back together).

We were able to interview 308 splitoffs out of a possible 341, giving them a response rate of 90.3. For respondents who had been interviewed before, the response was 98.0 (again subtracting the deceased, etc.) The study is represented at present in 685 counties, 49 states and the District of Columbia, and 13 foreign countries. This year we have no respondents in Montana.

About 150 persuasion letters were written to encourage respondents to do various things: reconsider refusals, suggest times when they would be at home, call us collect, tell us where they were - or where other families members were, and in some cases to fill out their own questionnaires. We also wrote numerous letters to explain the study to splitoffs and others who were interested in knowing more about it or to reassure people who suspected our motives.

Occupation Codes

In coding the 1977 employment sections for heads and wives we continued to use the two digit occupation code developed at the Survey Research Center. Within the usual categories, this code gives much more detail and precision than the one digit code, especially for technical and professional occupations. In the new heads section, the one digit occupation code was still used for head's first job and for his or her fathers' occupation in order to be comparable to previous years. We continued to use our two digit industry code.

Data Quality

Since 1973, when we began to interview mostly by telephone, we have been monitoring the data to make sure that neither telephone interviewing nor the slight trend that seemed to go with it toward interviewing someone other than the head (usually a wife), had an adverse effect on the response rate or the quality of the data. For several years there was no evidence that they did. But we were perplexed in 1976 when, for the first time ever, the response rate fell a little. To confuse us further the number of interviews taken with the head of the family increased which, logically, should improve the quality of the data, but it did not. We had to make more assignments for missing data

than usual. Perhaps husbands are more reluctant than their wives to give out information about their finances.

These small aberrations in 1976 do not seem to be leading to any sort of trend and should probably be blamed on a single year drop in efficiency brought about by overloading the interviewers with 3,482 extra interviews with wives.

The 1977 response rate is up again to 97 percent (Table 1). The rather large drop in the number of telephone interviews (Table 2) probably results from our asking the interviewers, where geographically possible, to visit respondents with no telephones. In the past, before making a personal visit, the interviewers usually had a try at writing to respondents with no telephones in the hope of persuading them to find a public telephone and call the interviewer collect. This seems too much to ask, and anyway many respondents won't do it.

The proportion of family heads interviewed was slightly lower than last year (Table 3) and, according to our measure of it, the data were a little more accurate (Table 4). In 1977 in an all-out effort to eliminate missing data, every incomplete interview was sent back to the interviewer who took it. He or she, in turn, had to go back to the respondent to try to get the missing information. It is a slow process but one that seems bound to improve data quality and perhaps it will phase itself out if having interviews sent back to them reminds interviewers to be very careful not to skip questions.

ANNOAL AND	COMODATIVE TANEE	REDIONDE TATED
		Percent
Year	Annual	Cumulative
1968	76	76
1969	89	68
1970	97	66
1971	97	64
1972	97	62
1973	97	61
1974	97	59
1975	97	57
1976	96	55
1977	97	53

Table 1 ANNUAL AND CUMULATIVE PANEL RESPONSE PATES*

*The deceased, those too ill to be interviewed, and recombined families have not been removed from the base.

Year	Sample Size	Number of Telephone Interviews	Unweighted Percent of Sample
1968	4,802		
1969	4,460		
1970	4,655	67	1.4
1971	4,840	108	2.2
1972	5,060	134	2.6
1973	5,185	4,047	76.6
1974	5,517	4,554	82.5
1975	5,725	4,836	84.5
1976	5,862	5,360	91.4
1977	6,007	5,040	83.9

PROPORTION OF INTERVIEWS BY TELEPHONE

Table 3

PROPORTION OF FAMILY HEADS INTERVIEWED

<u>Year</u>	Total Sample	Proportion of Interviews by Head
1968	4,802	92.6
1969	4,460	93.1
1970	4,655	93.2
1971	4,840	93.3
1972	5,060	93.5
1973	5,285	91.1
1974	5,517	90.0
1975	5,725	88.3
1976	5,862	92.6
1977	6,007	90.0

Table 4*

TOTAL ACCURACY CODES ON HUSBAND AND WIFE INCOME VARIABLES

Year					4 or	
<u>of Data</u>	<u>0</u>	<u>1</u>	2	3	More	Total
1968	94.0	2.5	2.6	0.2	0.8	100.0
1969	95.6	1.6	1.9	0.1	0.8	100.0
1970	96.9	1.3	1.3	0.1	0.5	100.0
1971	97.7	0.9	0.9	0.1	0.4	100.0
1972	97.8	0.8	1.1	0.0	0.3	100.0
1973	97.9	1.1	0.7	0.1	0.2	100.0
1974	98.2	0.9	0.7	0.0	0.2	100.0
1975	98.3	0.8	0.8	0.0	0.2	100.0
1976	97.0	1.2	1.6	0.1	0.2	100.0
1977	97.4	1.1	1.2	0.0	0.3	100.0

*Table 4 is based on four variables:

Accuracy of Head's Labor Income (V84+V88) Accuracy of Wife's Labor Income (V90) Accuracy of Asset Income of Head and Wife (V98)

Accuracy here is determined by the number of assignments made by the editors in order to recreate data missing from an interview. The more assignments, the less reliable the data. The accuracy code values and their meanings are:

- 0. Adequate response: No assignments made.
- <u>Minor assignment</u>: Response was inadequate, but estimates could be made within a probably error of under \$300 or 10 percent of the assignment by using previous years' data or other data in the interview.
- 2. <u>Major assignment</u>: Response was inadequate and estimates had a probable error of at least \$300 and at least 10 percent of the value of the assignment, using any information available in previous interviews or in the current one. Usually these values were assigned from an assignment table.

This table shows the sum of the accuracy codes for the three different income measures. The maximum number possible here would be six for married couples, four for single heads.

Weights and Independent Part Samples

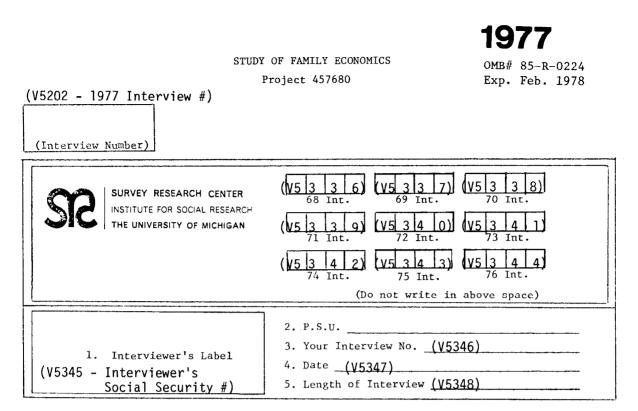
The reader is referred to page 33 of Volume I of <u>A Panel Study of</u> <u>Income Dynamics</u> for a discussion of the revised weights as of the end of the fifth year, for both individuals and families, and of the designation of four independent quarter-samples. Weights are essential to reduce bias from differential sampling rates and differential nonresponse. It has not been necessary to revise them since 1972 because nonresponse has been low. However this year we are updating the individual weights for children born into the sample and for movers in and out. While it is true that if a statistical model is perfectly specified, weights are unnecessary, models are never perfectly specified. In particular, there are often interaction effects involving race, a dimension on which the sampling rates vary widely, so that an unweighted calculation of a multiple regression model would have biased estimates of the effects of race and of a second independent variable with which it interacted in its effect on some dependent variable.

The use of part samples is recommended for separating the selection of a preferred model from the assessment of its stability and power. Simple random subsamples are not independent of the rest of the sample because of the clustered nature of area probability samples. Therefore, four independent quarter-samples are designated in the code. How much of the sample should be reserved for statistical testing depends on how unsure one is about the best model and how important the estimation and testing of one optimal model is felt to be. For illustrations of the results of this separation of the searching from the assessing procedures, see the volumes of findings, Five <u>Thousand American Families--Patterns of Economic Progress</u>, Survey Research Center, Ann Arbor, Michigan, 1974. (Volume I, pp. 6-8 and 342-344; Volume II, Chapter 9; Volume IV, Chapter 2.)

Part 2: 1977 Questionnaire

The following is a copy of the questionnaire used in 1977 with the variable numbers from the merged family tape. Where no variable number appears, the information has been transferred to a worksheet, and the tenth year variable number can be found there. To convert those to merged tape numbers, add 5200.

б



SECTION A: CHILDREN

A1. INTERVIEWER: SEE LISTING BOX, ON PAGE 2 OF COVERSHEET, AND CHECK ONE: (V5355) 1. CHILDREN UNDER 25 IN FU DURING 1976 or 1977 (TURN TO PAGE 2, B1) A2. Did any of the children stop going to school in 1976 or 1977? (V5356) 1. YES 5. NO CHILDREN UNDER 25 IN FU DURING 1976 or 1977 (TURN TO PAGE 2, B1) Person #1 Person #2

A3. Who was that? A4. What was the highest grade (he/she) finished? (GRADE FINISHED) (GRADE FINISHED) (GRADE FINISHED)

(ASK EVERYONE)

Bl. Is there public transportation within walking distance of (here) (your house)?

1. YES 5. NO (GO TO B3) B2. Is it good enough so that a person could use it to get to work?

B3. Do you (or anyone else in the family here) own a car or truck?

1. Y	TES 5. NO (TURN TO PAGE 3, C1)
В4.	How many cars and trucks do you (and your family living here) own?
в5.	During the last year how many miles did you (and your family) drive in (your car/all of your cars)?

(TURN TO PAGE 3, C1)

SECTION C: HOUSING

How many rooms do you have for your family (not counting bathrooms)? (V5362 Do you live in a one-family house, a two-family house, an apartment, a mobile home, (V5363)or what? 7. OTHER (SPECIFY) 1. ONE-FAMILY 3. APARTMENT 2. TWO-FAMILY 4. MOBILE HOME Do you own the (home/apartment), pay rent, or what? C3. (V5364) 1. OWNS OR IS BUYING 5. PAYS RENT 8. NEITHER OWNS NOR RENTS (TURN TO PAGE (TURN TO PAGE 4, C18) 4, C13) (IF OWNS OR IS BUYING) About how much did all your utilities like heat and electricity cost you 5231) _{last year?} per year Could you tell me what the present value of your house (farm) is--I mean С5. about what would it bring if you sold it today? \$ C6. Do you have a mortgage on this property? YES (GO TO C12) NO 1st Mortgage 2nd Mortgage С7. About how much is the remaining principal on this mortgage? C8. How much are your monthly mortgage payments? C9. About how many more years will you have to pay on it? C10. Do you also have a 2nd mortgage? YES (RETURN TO C7) NO (GO TO C11) C11. Do your mortgage payments include property taxes? (V5223) 1. YES 5. NO C12. About how much are your total yearly property taxes including city, county and school taxes? (V5224) \$ (TURN TO PAGE 5, C22)

(IF PAYS <u>RENT</u>)


C13.	About how much rent do you pay a month? \$
C14.	Is this (house/apartment) rented furnished?
614.	
	1. YES 5. NO
C15.	Do you pay for any of the utilities like heat and electricity yourself?
	1. YES 5. NO (TURN TO PAGE 5, C22)
	•
	Cl6. About how much did they cost you altogether last year?
	\$ per year
	C17. Is heating included in your monthly rent?
	1. YES 5. NO
	(TURN TO PAGE 5, C22)
(IF NE	ITHER OWNS NOR RENTS)
019	Here in thet?
C18.	How is that?
C19.	How much would it rent for if it were rented? \$ per
	(MONTH, YEAR)
C20.	Do you pay for any of the utilities like heat and electricity yourself?
	YES NO (TURN TO PAGE 5, C22)
	C21. About how much did they cost you altogether last year?
	\$ per year
	(TURN TO PAGE 5, C22)

(ASK EVERYONE)

C22. Have you (HEAD) moved any time since the spring of 1976?

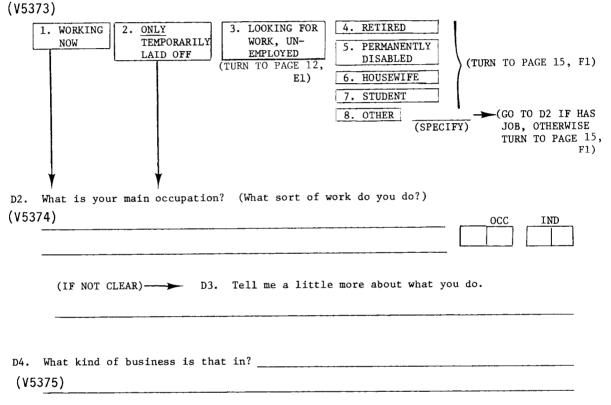
1.	YES 5. NO (GO TO C25)	
C23.	What month was that?	(MOST RECENT MOVE)
C24.	Why did you move?	

C25. Do you think you might move in the next couple of years?



SECTION D: EMPLOYMENT

D1. We would like to know about what you do--are you (HEAD) working now, looking for work, retired, a student, (a housewife,) or what?

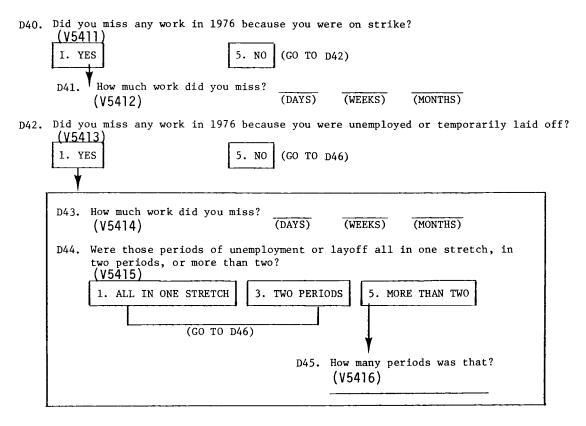


D5. Do you work for someone else, yourself, or what? 3. SELF ONLY (V5376) 1. SOMEONE ELSE 2. BOTH SOMEONE ELSE AND SELF D6. Do you work for the federal, D14. When you work for others, D24. Do you employ state or local government? other people? V5395 do you work for the (V5377) federal, state or local 1. YES 5. NO 1. YES 5. NO government? (TURN TO V5385) PAGE 8, D7. How often does a supervisor 1. YES 5. NO D26) check up on your work? Is it D25. How many? V5396 several times a day, once a D15. How often does a superday, once a week, every few visor check up on your weeks, or less often than work? Is it several that? times a day, once a day, once a week, every few (NUMBER) <u>(V5378)</u> 1. SEVERAL TIMES/DAY weeks, or less often (TURN TO PAGE 8, D26) than that? (V5386) 2. ONCE A DAY 3. ONCE A WEEK 1. SEVERAL TIMES/DAY 4. EVERY FEW WEEKS 2. ONCE A DAY 5. LESS OFTEN 3. ONCE A WEEK 6. R DOES NOT HAVE 4. EVERY FEW WEEKS SUPERVISOR LESS OFTEN 6. R DOES NOT HAVE D8. Do you supervise the work SUPERVISOR of other employees, or tell them what work to do? (V5379) D16. When you work for others, do you supervise the work 5. NO (GO TO YES L1. of other employees, or tell them what work to do? D11) (V5387) 1. YES 5. NO (GO TO D19) D9. About how many people do you supervise? D17. About how many people do you supervise (V5380)(V5388) (NUMBER) (NUMBER) D10. Do you have any say about their pay or D18. Do you have any say about their pay or promotion? promotion? 1. YES 5. NO (V5389) V5381) 11. YES 5. NO D19. Is your current job covered by a union contract? (V5390) (CO TO D21) D11. Is your current job covered (GO TO D21) by a union contract? (V5382) 5. NO 1. YES 1. YES 5. NO (GO TO D20. Do you belong to that labor union? D13) (V5391)D12. Do you belong to 1. YES 5. NO that labor union? (V5383) D21. How long have you worked for your present employer? 1. YES 5. NO (V5392)(MONTHS) (YEARS) D13. How long have you worked for your present employer? D22. When you work for yourself, do you employ other (V5384)people? (V5393) (MONTHS) (YEARS) 5. NO (TURN TO PAGE 8, D26) 1. YES (TURN TO PAGE 8, D26) D23. How many? (TURN TO PAGE 8, D26) (NUMBER) (V5394)

<u>IF L</u>	ESS THAN ONE YEAR IF ONE YEAR OR MORE (GO TO D32)
D 07	
D27.	What month did you start this job?
D28.	What happened to the job you had beforedid the company go out of business, were you laid off, promoted, were you not working, or what?
	5. NO PREVIOUS JOB
	(GO TO D32)
D29.	On the whole, would you say your present job is better or worse than the one you had before?
	1. BETTER 5. WORSE 3. SAME - (GO TO D31)
	D30. Why is it (better/worse)?
D31.	Does your present job pay more than the one you had before?
	1. YES, MORE 5. NO, SAME OR LESS
	(GO TO D32)
2. Did yo	ou miss any work in 197^6 because someone else in the family was sick?
1. YE	5. NO (GO TO D35)
D33.	Was that your wife, a child, or who?
	1. WIFE/ FRIEND 2. CHILD OR CHILDREN 7. OTHER
D34.	How much work did you miss? (DAYS) (WEEKS) (MONTHS)
5. Did yo	ou miss any work in 1976 because you were sick?
1. YE	ES 5. NO (GO TO D37)

D37. How many weeks of paid vacation do you get each year? _____(WEEKS) D38. Did you take any vacation or time off during 1976?

5. NO (TURN TO PAGE 9, D40) 1. YES How much vacation or time off did you take? D39. (DAYS) (WEEKS) (MONTHS)



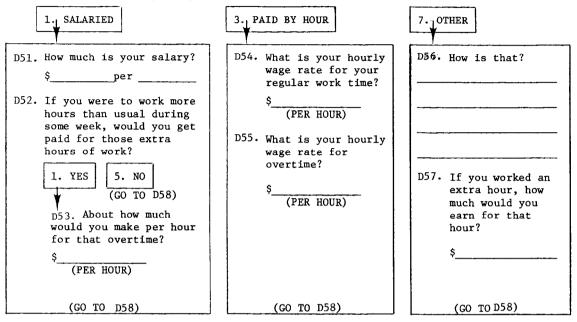
- D46. Then, how many weeks did you actually work on your main job in 1976? (V5417) (WEEKS)
- D47. And, on the average, how many <u>hours a week</u> did you work on your main job in 1976? (V5418)

(HOURS/WEEK)

D48. Did you work any overtime which isn't included in that? (V5419) 1. YES 5. NO (TURN TO PAGE 10, D50) V D49. How many hours did that overtime amount to in 1976? (HOURS)

10

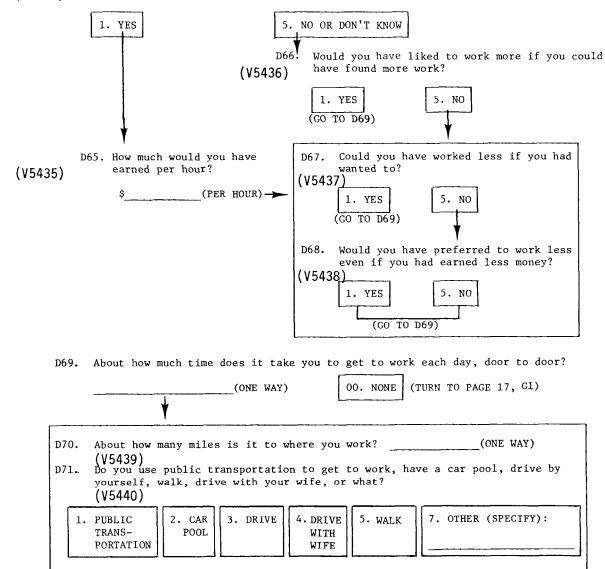
D50. Are you salaried, paid by the hour, or what?



D58. Did you have any extra jobs or other ways of making money in addition to your main job in 1976?

1. Y	ES 5. NO (TURN TO PAGE 11, D64) OCC
D59.	What did you do?
D60.	Anything else?
D61.	About how much did you make per hour at this? \$(PER HOUR)
D62.	And how many weeks did you work on your extra job(s) in 1976?(WEEKS)
D63.	On the average, how many hours a week did you work on your extra job(s)? (HOURS PER WEEK)

D64. Was there more work available (on your job/any of your jobs) so that you could (V5434)have worked more if you had wanted to?



(TURN TO PAGE 17, G1)

	SECTION E: IF LOOKING FOR WORK, UNEMPLOYED IN DI
El.	What kind of job are you looking for?
E2.	How much would you expect to earn? \$ PER
E3.	Will you have to get any training to qualify?
Ε4.	Have you been doing anything in the last four weeks to find a job?
	1. YES 5. NO (GO TO E6)
	E5. How many places have you been to in the last four weeks to find out about a job?
	0. NONE 1. ONE 2. TWO 3. THREE 4. FOUR 5. FIVE OR MORE
E6.	Are there some jobs around here you wouldn't take because of where these jobs are located?
	1. YES 5. NO 8. DON'T KNOW
E7.	Are there some jobs around here you wouldn't take because of the hours they want you to work?
	1. YES 5. NO 8. DON'T KNOW
E8.	Are there jobs available around here that just aren't worth taking?
	1. YES 5. NO (GO TO E10)
	E9. How much do they pay? \$ PER
E10.	Would you be willing to move to another community if you could get a good job there?
	1. YES, MAYBE, OR DEPENDS 5. NO
	Ell. How much would a job have El2. Why is that? to pay for you to be willing to move?
	\$ PER
	(TURN TO PAGE 13, E13)
	(TURN TO PAGE 13, E13)

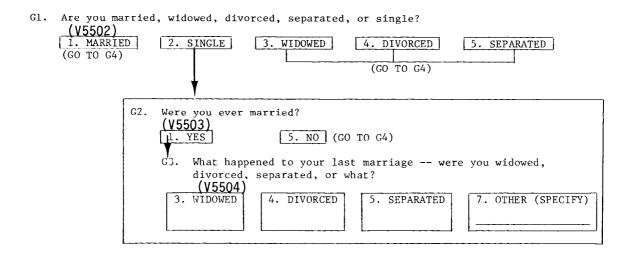
E13.	How long have you been looking for work?
E14.	(V5453) Have you ever had a job?
	(V5454) 1. YES 5. NO (TURN TO PAGE 17, G1)
	E15. What sort of work did you do on your last job? (What was your occupation?) (V5455)
	E16. What kind of business was that in? (V5456)
	E17. Did you supervise the work of other employees or tell them what to do? (V5457) 1. YES 5. NO
	E18. What happened to that jobdid the company go out of business, were you laid off, or what? (V5458)
E19.	When did you last work? (V5459) IF 1976 OR 1977 IF BEFORE 1976 (TURN TO PAGE 17, G1)
E20.	Did you take any vacation or time off during 1976? (V5460) 1. YES 5. NO (GO TO E22)
	E21. How much vacation or time off did you take? (V5461) (DAYS) (WEEKS) (MONTHS)
E22.	Did you miss any work in 1976 because someone else in the family was sick? (V5462) 1. YES 5. NO (GO TO E25)
	E23. Was that your wife, a child, or who? (V5463) 1. WIFE/FRIEND 2. CHILD OR CHILDREN 7. OTHER
	E24. How much work did you miss? (V5464) (DAYS) (WEEKS) (MONTHS)
E25.	Did you miss any work in 1976 because <u>you</u> were sick? (V5465) 1. YES 5. NO (TURN TO PAGE 14, E27)
	E26. How much work did you miss? (V5466) (DAYS) (WEEKS) (MONTHS)

E27.	Did you miss any work in 1976 because you were on strike?
	1. YES 5. NO (GO TO E29)
	E28. How much work did you miss? (DAYS) (WEEKS) (MONTHS)
E29.	Did you miss any work in 1976 because you were unemployed or temporarily laid of
	1. YES 5. NO (GO TO E33)
	E30. How much work did you miss? (DAYS) (WEEKS) (MONTHS)
	E31. Were those periods of unemployment all in one stretch, in two periods, or more than two?
	1. ALL IN ONE STRETCH 3. TWO PERIODS 5. MORE THAN TWO (GO TO E33) E32. How many periods
	was that?
	was that:
E33.	Then, how many weeks did you actually work on your job in 1976?
E33.	
E33. E34.	Then, how many weeks did you actually work on your job in 1976?
	Then, how many weeks did you actually work on your job in 1976?
	Then, how many <u>weeks</u> did you actually work on your job in 1976? (WEEKS) And, on average, how many <u>hours a week</u> did you work when you worked?
E34.	Then, how many weeks did you actually work on your job in 1976? (WEEKS) And, on average, how many hours a week did you work when you worked? (HOURS PER WEEK) On your last job, how much time did it take you to get to work each day, door
E34.	Then, how many weeks did you actually work on your job in 1976? (WEEKS) And, on average, how many hours a week did you work when you worked? (HOURS PER WEEK) On your last job, how much time did it take you to get to work each day, door to door?
E34.	Then, how many weeks did you actually work on your job in 1976?(WEEKS) And, on average, how many hours a week did you work when you worked?(HOURS PER WEEK) On your last job, how much time did it take you to get to work each day, door to door?(ONE WAY) OO. NONE (TURN TO PAGE 17, G1)

F1. INTERVIEWER: REFER TO D1 AND CHECK ONE: (V5477)1. RETIRED 5. PERMANENTLY DISABLED, HOUSEWIFE, (GO TO F3) STUDENT OR OTHER F2. When you retired, was it because of your health? (V5478)1. YES 5. NO During the last year (1976), did you do any work for money? F3. (V5479) 5. NO Are you thinking about getting a job in the future? F4. (V5480)1. YES 5. NO (TURN TO PAGE 16, F14) When might that be? (How soon?) F5. (TURN TO PAGE 16, F14) (V5481)000 IND F6. What kind of work did you do when you worked? (What was your occupation?) (V5482)F7. What kind of business was that in? (V5483) How many weeks did you work last year? (WEEKS) F8. About how many hours a week did you work (when you worked)? F9. (HOURS PER WEEK) (V5485)F10. Are you still working? (V5486) 1. YES (GO TO F12) 5. NO | Fll! What happened to that job--did the company go out of business, were you laid off, or what? (V5487)F12. Are you thinking of getting a job in the future? (V54<u>88)</u> 1. YES 5. NO (TURN TO PAGE 16, F14) F13. When might that be? (How soon?) (V5489)(TURN TO PAGE 16, F14)

	1. "YES" TO THINKING ABOUT GETTING A JOB	5. "NO" TO THINKING ABOUT GETTING A JOB
F15.	♥ What kind of job do you have in	mind?
F16.	How much would you expect to ear	rn? \$ PER
F17.	Would you have to get any training	
		VO (GO TO F20)
	F18. How could you get that the	raining?
	F19. Are you getting any such	training now?
	1. YES 5	. NO
F0 0		the last four weeks to find a job?
F20.		the last four weeks to find a job? NO (GO TO F22)
	V V	
	F21. How many places have year about a job?	ou been to in the last four weeks to find out
	0. NONE 1. ONE 2. TW	0 3. THREE 4. FOUR 5. FIVE OR MORE
F22.		you wouldn't take because of where these jobs
	are located?	5. NO 8. DON'T KNOW
F23.		you wouldn't take because of the hours they
	want you to work?	5. NO 8. DON'T KNOW
F24.	Are there jobs around here that	just aren't worth taking?
1		5. NO (TURN TO PAGE 17, G1)
	<u>1. YES</u>	J. NO (TUNN TO THEE IT, CI)

(ASK EVERYONE)



G4. INTERVIEWER: REFER TO COVER SHEET AND CHECK ONE: (V5505)

	1. MALE HEAD IS MARRIED OR	5. ALL OTHERS
	MALE HEAD HAS BEEN LIVING WITH FEMALE FRIEND FOR ONE YEAR OR MORE	
	L	(TURN TO PAGE 20, G33)
	d your (wife/friend) do any work for mor V5506)	ney in 1976?
	1. YES 5. NO (TURN TO PA	AGE 19, G23)
G	6. What kind of work did she do? (V5507)	
G	7. What kind of business is that in? _ (V5508)	

G8.	Did your (wife/friend) miss any work in 1976 because someone else in the family was sick?
	1. YES 5. NO (GO TO G11)
ſ	G9. Was that you, a child, or who?
	1. HEAD 2. CHILD OR CHILDREN 7. OTHER
	G10. How much work did she miss? (DAYS) (WEEKS) (MONTHS)
G11.	Did your (wife/friend) miss any work in 1976 because <u>she</u> was sick?
	1. YES 5. NO (GO TO G13)
	G12. How much work did she miss? (DAYS) (WEEKS) (MONTHS)
G13.	Did your (wife/friend) take any vacation or time off during 1976?
	1. YES 5. NO (GO TO G15)
	G14. How much vacation or time off did she take? $\overline{(DAYS)}$ (WEEKS) (MONTHS)
G15.	Did your (wife/friend) miss any work in 1976 because she was on strike?
	1. YES 5. NO (GO TO G17)
	G16. How much work did she miss? (DAYS) (WEEKS) (MONTHS)
G17.	Did your (wife/friend) miss any work in 1976 because she was unemployed or temporarily laid off?
	1. YES 5. NO (TURN TO PAGE 19, G21)
	G18. How much work did she miss? (DAYS) (WEEKS) (MONTHS)
	G19. Were those periods of unemployment or layoff all in one stretch, in two periods, or more than two?
	1. ALL IN ONE STRETCH 3. TWO PERIODS 5. MORE THAN TWO (TURN TO PAGE 19, G21)
	G20. How many periods was that? (TURN TO PAGE 19, G21)
	······································

G21. Then, how many weeks did she actually work on her main job in 1976? (WEEKS) (V5522)G22. And, on the average, how many hours a week did she work on her main job in 1976? (V5523)(HOURS/WEEK) G23. INTERVIEWER: REFER TO FAMILY LISTING, PAGE 2 OF COVER SHEET, AND CHECK ONE: (V5524)1. CHILD/CHILDREN UNDER 12 5. NO CHILDREN UNDER 12 | (TURN TO PAGE 20, IN FAMILY NOW IN FAMILY NOW G31) (V_{5525}^{G24}) Is your (wife/friend) working for money now? 1. YES 5. NO (TURN TO PAGE 20, G31) G25. How (are the children/is the child) taken care of while she works? (V5526 - 1st mention) (V5527 - 2nd mention) 7. PUBLIC SCHOOL ONLY (GO TO G29) G26. How many hours per week (are they/is he/is she) taken care of? (HOURS PER WEEK) (V5528)G27. Do you pay money for this? (15529) 5. NO (GO TO G29) 1. YES How much does that cost you per week? G28. (V5530)PER WEEK G29. In the past year how many times did someone have to stay home from work to take care (V5531) of the (children/child) because these arrangements broke down? 1. FAIRLY OFTEN; 2. ONCE 3. ONCE IN A RARELY; 9. DON'T 5. NEVER 2 OR MORE TIMES А WHILE; 3-11 ONCE OR TWICE KNOW PER MONTH MONTH TIMES PER YEAR A YEAR (TURN TO PAGE 20, G31) G30. Who was that? Was it you, your (wife/friend), or someone else? (V5532)(TURN TO PAGE 20, G31)

G31. How do you feel about (your (wife/friend) working) (the possibility of your (wife/friend) working)? Are you very much in favor of it, somewhat in favor of it, neither in favor of nor against it, somewhat against it, or very much against it?

1. VERY	2. SOME-	3. NEITHER	4. SOMEWHAT	5. VERY	8. DON'T
MUCH	WHAT	IN FAVOR	AGAINST	MUCH	KNOW
IN FAVOR	IN FAVOR	NOR AGAINST		AGAINST	

G32. About how much time does your (wife/friend) spend on housework in an average week--I mean time spent cooking, cleaning, and doing other work around the house?

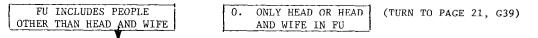
HOURS PER WEEK

(ASK EVERYONE)

G33. About how much time do you (HEAD) spend on housework in an average week? (I mean time spent cooking, cleaning, and doing other work around the house?)

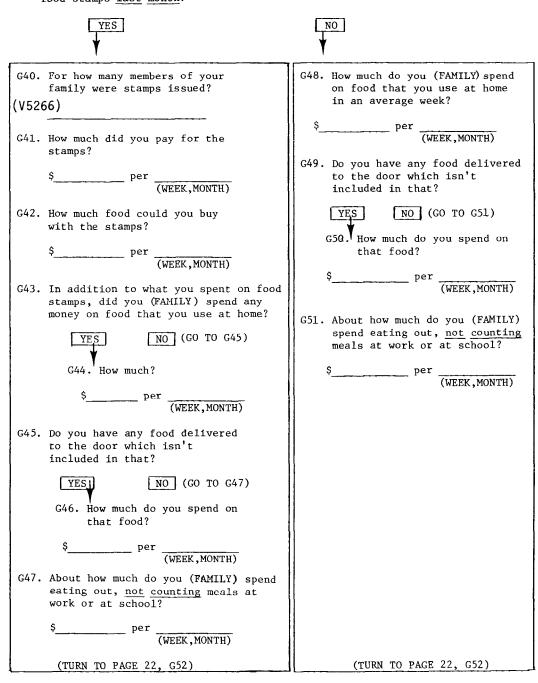
HOURS PER WEEK

G34. INTERVIEWER: CHECK ONE



G35. Does anyone else here in the household help with the housework?

1. YES	5. NO (TURN TO	PAGE 21, C39)	
	Person #1	Person #2	Person #3
G36. Who is that?	(RELATION- (AGE) SHIP TO HEAD)	(RELATION- (AGE) SHIP TO HEAD)	(RELATION~ (AGE) SHIP TO HEAD)
G37. About how mu time does (h she) spend c housework in an average <u>week</u> ?	ne/ on		
G38. Anyone else	2 []YES (ASK G36-3	37 ABOVE) []NO→	←(TURN TO PAGE 21, G39)



Did you (or anyone else now living in your family) receive or buy government food stamps <u>last month</u>?

G39.

GJ2. Did you (PAHEI) use government rood	stamps (commonly stamps) at any time in 1970
1. YES	5. NO
C53. How much did you pay for the stamps in 1976? \$ per (WEEK,MONTH)	G56. Many families who are eligible for food stamps do not get them, and we are interested in finding out why. Do you think you were eligible for food stamps at any time in 1976?
<pre>G54. How much food could you buy with the stamps in 1976? \$ per (WEEK,MONTH) G55. For how many months did you use food stamps in 1976?MONTHSMONTHSMONTHS</pre>	1. YES 3. MAYBE 8. DK 5. NO (TURN TO PAGE 23,H1) G57. Why didn't you (get/try to get) food stamps?
	G58. Can you tell me a little more about that?

G52. Did you (FAMILY) use government food stamps (commodity stamps) at any time in 1976?

SECTION H: INCOME

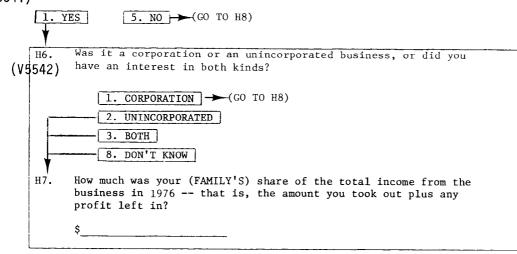
(ASK EVERYONE)

H1. To get an accurate financial picture of people all over the country, we need to know the income of all the families that we interview.

(INTERVIEWER: CHECK ONE)

5. NOT A FARMER OR RANCHER + (GO TO H5) 1. FARMER, OR RANCHER Н2. What were your total receipts from farming in 1976, including soil bank payments and commodity credit loans? (V\$540)\$ Α нз. What were your total operating expenses, not counting living expenses? В That left you a net income from farming of? A-B =Η4. \$ A-B

H5. Did you (R AND FAMILY) own a business at any time in 1976, or have a (V5541) financial interest in any business enterprise?



(ASK EVERYONE)

H8. How much did you (HEAD) receive from wages and salaries in 1976, that is, before anything was deducted for taxes or other things?

- 24
- H9. In addition to this, did you have any income from bonuses, overtime or commissions?

YES					NO (GO TO H11)
н10.	How	much	was	that?	\$

Hll. Did you (HEAD) receive any other income in 1976 from:

(IF " <u>YES</u> " TO	a) professional practice or trade	? \$ per	
ANY ITEM, ASK "How much was it?"	b) farming or market gardening, roomers or boarders?	\$ per	
ENTER AMOUNT AT RIGHT)	c) dividends, interest, rent, trust funds, or royalties?	\$ per	
(IF "NO"	d) ADC, AFDC?	\$ per	
ENTER	e) other welfare?	\$ per	
"0")	f) Social Security?	\$ per	
	g) other retirement pay, pensions or annuities?	\$, per	
	h) unemployment compensation	\$ per	
	i) workmen's compensation	\$ per	
	j) alimony	\$ per	
	k) child support?	\$ per	-
	m) help from relatives?	\$ per	_
	n) Supplemental Security Income, the gold (tan, yellow checks?	w)	_
	<pre>p) anything else?</pre>	\$ per	-

H12. Did anyone (else) not living here now help you (FAMILY) out financially -- I mean give you money, or help with your expenses during 1976?

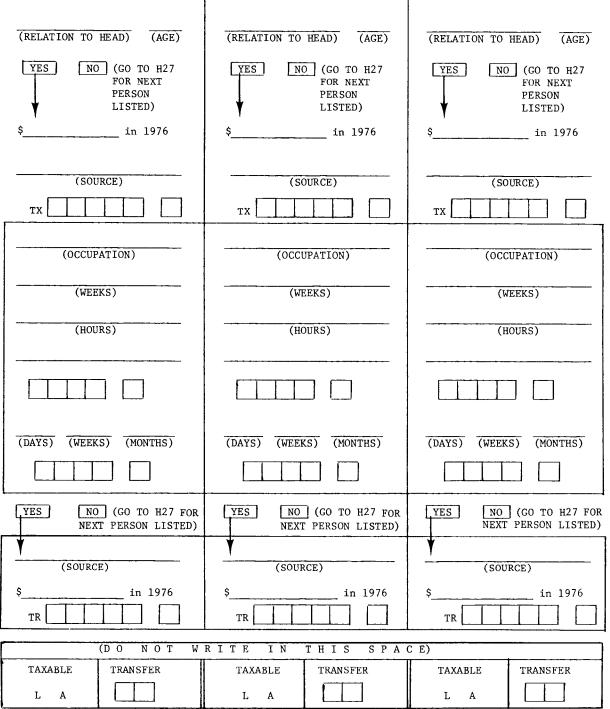
YES	NO (TURN TO PAGE 25,	H14)
H13. How much di	I that amount to last year?	\$

(DO NOT WRITE]	IN THIS SPACE)
HEAD TYPE	INCOME:
TAXABLE	TRANSFER
LA	

H14. INTERVIEWER: REFER TO H11d, H11e, and H (V5543) 1. INCOME FROM WELFARE, ADC, AFDC OR SUPPLEMENTAL SECURITY	11n AND CHECK ONE: 5. NO SU CH INCOME	25 (CO TO H18)
H15. Did welfare also help with your re (V5544) 1. YES H16. What did they pay for? (V5545)	5. NO (GO TO H17)	
H17. There is a public program called (V5546) ance, Welfare, Medical Services) to persons in need. During the p received medical care which has b (Medi-Cal, Medical Assistance, We 1. YES	which provides medic past year, has anyone been or will be paid	al assistance in the family for by Medicaid
H18. INTERVIEWER: DOES HEAD HAVE WIFE OR FEMA YES, WIFE/FRIEND IN FU NO WIFE, H19. Did your (wife/friend) have any f YES NO (GO TO H20. Was it income from wages, salary,	/FRIEND IN FU OR FU F (GO TO H24) income during 1976? H24)	
H22. Did your (wife/friend) receive an	ny unemployment compe] (GO TO H24)	
H24. INTERVIEWER: REFER TO H11f and H20 AND (V5547) 1. HEAD/WIFE HAS INCOME FROM SOCIAL SECURITY H25. Do you (or your wife/frie (V5548) 1. YES 5. NO (TURN TO PAGE 26, H26)	(TURN TO PAGE I DME	om Social Security? THIS SPACE)

NONI	H T 1 1 C € − ★ (TURN T)	EFER BACK TO COVER SHEET AND LI EERE ALL PERSONS OVER 13 OTHER T THE CURRENT HEAD AND WIFE. LIST THOSE IN THE FU <u>AT ANY TIME DURI</u> <u>976</u> , INCLUDING THOSE WHO MOVED UT. O PAGE 28, H39) CION PERSON) have any income in	HAN <u>NG</u>	(RELATION TO HEAD) (AGE) YES NO (GO TO H27 FOR NEXT PERSON LISTED)
		-		
		much did that amount to in 197	6?	\$ in 1976
Н2	9. Was that business	from wages, a pension, a or what?		(SOURCE)
	GES OR BUSINE	355		тх
		rork did (he/she) do? ne about how many weeks (he/she)		(OCCUPATION)
Ŵ	orked?			(WEEKS)
Н32. А	bout how many	hours a week was that?		(HOURS)
нзз. ((IF DON'T KNOW) Was it more than half time?		
	Did (he/she) m nemployment c	niss any work in 1976 because of or a strike? NO (GO TO H36)		
H	135. How much	n work did (he/she) miss?		(DAYS) (WEEKS) (MONTHS)
36. Did	(he/she) have	e any other income?	<u>YI</u>	ES NO (GO TO H27 FOR NEXT PERSON LISTED)
Н37. 4	What was that	from?		(SOURCE)
нз8. н	low much was t	chat last year?		\$ in 1976 TR

(DO NOT WRITE	IN THIS SPACE)
TAXABLE	TRANSFER
LA	



(TURN TO PAGE 28, H39)

(ASK EVERYONE)

28

ł

39. Did anyone <u>else</u> living here in 1976 have any income? (IN YES NO (GO TO H41)	CLUDING CHILDREN UNDER 14)
H40. Who was that?	
(RELATION TO HEAD) (AGE) (RELATION TO HEAD) (AGE) (TURN BACK AND ASK H27-H38 FOR THESE ADDITIONAL MEMBERS)	(RELATION TO HEAD) (AGE)

H41. INTERVIEWER: REFER TO H27-H38 AND CHECK ONE:

1. OTHER FAMILY MEMBERS WITH ADC,	5. NO SUCH PERSONS
AFDC, SUPPLEMENTAL SECURITY, OR OTHER, WELFARE	(GO TO H43)

H42. There is a public program called Medicaid (Medi-Cal, Medical Assistance, Welfare, Medical Services) which provides medical assistance to persons in need. During the past year, has anyone (else) in the family receive medical care which has been or will be paid for by Medicaid (Medi-Cal, Medical Assistance, Welfare, Medical Services)?

H43. INTERVIEWER: REFER TO H27-H38 AND CHECK ONE:



H44. Does anyone (else) in the family have Medicare from Social Security?



H45. Did you get any other money in 1976 -- like a big settlement from an insuranc company, or an inheritance?

H47. Do you help support anyone who doesn't live here with you?
(V5555) 1. YES 5. NO (GO TO H52)
H48. How many?(V5556)
H49. How much money did that amount to in the last year? \$ in 1976
H50. Were any of these people dependent on you for more than half of their (V5557)total support?
1. YES 5. NO (GO TO H52)
H51. V _{How many?} (V5558)
H52. Do you belong to a labor union?
(V5559) <u>1. YES</u> <u>5. NO</u>
H53. Do you have any physical or nervous condition that limits the type of work or $(V5560)$ the amount of work you can do?
1. YES 5. NO (GO TO H55)
H54. Does it limit your work a lot, somewhat, or just a little?
(V5561) 1. A LOT 3. SOMEWHAT 5. JUST A LITTLE
H55. INTERVIEWER: REFER TO PAGE 2 OF COVER SHEET AND CHECK ONE:
(V5562) 1. FU INCLUDES PEOPLE OTHER THAN HEAD 5. HEAD IS ONLY PERSON IN FU (TURN TO PAGE 30, J1)
*
H56. Is there anyone (else) in this family who requires a lot of extra care because of (V5563)(his/her) condition?
<u>[1. YES]</u> [5. NO] (TURN TO PAGE 30, J1)
H57. Who is that? (V5564) (V5565) (RELATION TO HEAD) (AGE)
(TURN TO PAGE 30, J1)

30

INTERVIEWER: REMEMBER TO FILL OUT "BY OBSERVATION" SECTION ON ALL INTERVIEWS

SECTION J: NEW WIFE

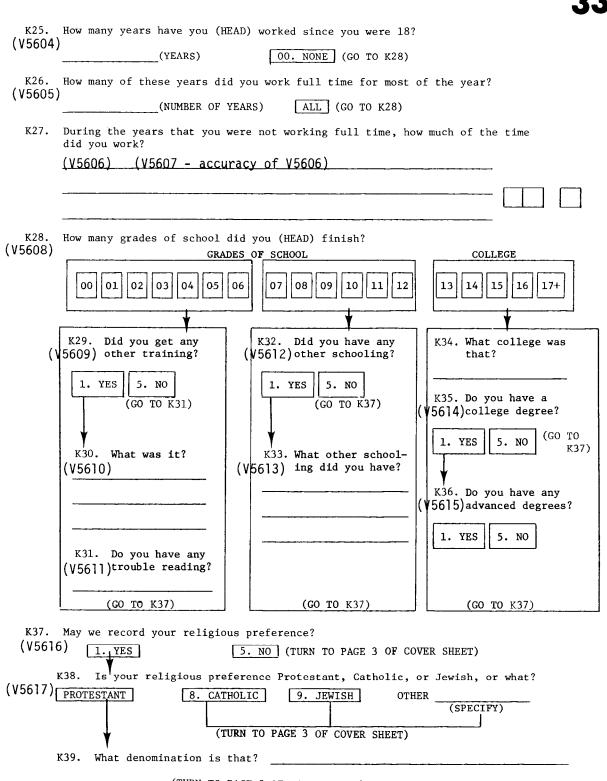
J1. INTERVIEWER: REFER TO COVER SHEET, AND CHECK ONE:

FRIEND) THIS YEAR IN 1976 OF	ME (WIFE/PERMANENT FRIEND) AS R FU HAS NO (WIFE/PERMANENT R FU HAS FEMALE HEAD (TURN TO PAGE 31, K1)
¥	
J2. How many grades of school did your (wife/friend	
GRADES OF SCHOOL	
00 01 02 03 04 05 06 07 08 09 10 11	
	······
J3. Did she have any other schooling? J5	. What college was that?
L. YES 5. NO (CO TO J8)	
J4. What other schooling did she have?	. Does she have a college degree?
	1.1YES 5. NO (GO TO J8)
	J7. Does she have any advanced degrees?
	1. YES 5. NO
(GO TO J8)	(GO TO J8)
J8. How much education did your (wife's/friend's)	father have?
J9. How much education did your (wife's/friend's)	mother have?
J10. How many years altogether has she worked for	money since she was 18?
	(TURN TO PAGE 31, K1)
	-
Jll. How many of these years did she work full tim	
(YEARS) ALL (TU	RN TO PAGE 31, K1)
J12. During the years that she was not working ful she work?	ll time, how much of the time did
(TURN TO PAGE 31, K1)	

SECTION K: NEW HEAD

к1.	INTERVIEWER: CHECK ONE	
(V5578) [1. FU HAS A NEW HEAD THIS YEAR 5. THIS FU HAS THE SAME HEAD AS IN 1976]
	(TURN TO PAGE 3 OF COVER SHEET)	
	K2. Now I have some questions about your family and past experiences. Where did your father and mother grow up? (FROM BIRTH TO 18 YEARS OF	AGE)
ST,	CO- FA	
	Father:(V5579)(V558)(State if U.S., Country if foreign)(COUNTY OF	0)
L	(State if U.S., Country if foreign) (COUNTY OF	TOWN)
ST,	CO- MO	•)
	Mother: (V5581) (V558 (State if U.S., Country if foreign) (COUNTY OF	Z) TOWN)
кз. (V5583)	What was your father's <u>usual</u> occupation when you were growing up?	occ
K4.	Thinking of your (HEAD'S) first full time regular job, what did you do?	occ
(V5584)	0. NEVER WORKED	
	(GO TO K6)	
(V5585)	Have you had a number of different kinds of jobs, or have you mostly worke in the same occupation you started in, or what?	ed
K6.	Do you (HEAD) have any children who don't live with you?	
	YES NO (GO TO K9) (V5586 - oldest child) 1st ↓ (V5587 - 2nd child) 2nd	
	V_7 How many? (VIIMBER) (V5588 - 3rd child) $2nd$	
	(V5589 - total # children) 3^{rd} (V5589 - total # children) 3^{rd} (V5590 - # children by age 25)	
	K8. When were they born? (YEAR BORN) (YEAR BORN) (YEAR BORN) #	
К9.	Did you (HEAD) have any children who are not now living? # BY 2	25
	YES NO (TURN TO PAGE 32, K11)	
	K10. When were they born?	
	(YEAR BORN) (YEAR BORN) (YEAR BORN)	

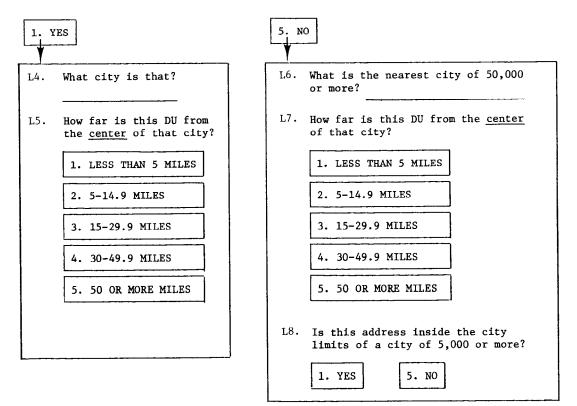
32	
K11.	How many brothers and sisters did you (HEAD) have? 0. NONE (GO TO K13)
	K12. Were any of your brothers or sisters older than you?
	1. YES 5. NO
К13.	Did you (HEAD) grow up on a farm, in a small town, in a large city, or what?
	1. FARM 2. SMALL TOWN 3. LARGE CITY OTHER (SPECIFY)
K14.	In what state and county was that? (EXAMPLE: ILLINOIS, COOK COUNTY)
	ST, CO- H (STATE) (COUNTY)
	(IF DON'T KNOW TO K14) \rightarrow K15. What was the name of the nearest town? (TOWN)
K16.	What other states or <u>countries</u> have you lived in? (Including time spent abroad while in the armed forces.)
K17.	Have you (HEAD) ever moved out of a community where you were living in order to take a job somewhere else?
	1. YES 5. NO
	K18. Have you ever turned down a job because you did not want to move?
	1. YES 5. NO
к19.	Were your parents poor when you were growing up, pretty well off, or what?
K19.	were your parents poor when you were growing up, pretty werr orr, or what.
K20.	How much education did your (HEAD'S) father have?
	(IF LESS THAN 6 GRADES) - K21. Could he read and write?
K22.	How much education did your (HEAD'S) mother have?
W04	(IF LESS THAN 6 GRADES) - K23. Could she read and write?
K24.	Are you (HEAD) a veteran?
	1. YES 5. NO



⁽TURN TO PAGE 3 OF COVER SHEET)

SECTION L: BY OBSERVATION ONLY

- L1. Who was respondent (relation to Head)?
- L2. Number of calls
- L3. Is this address inside of the city limits of a city of 50,000 or more? (INTERVIEWER: CONSULT ROAD MAP IF NECESSARY)



Part 3: Editing Procedures and Worksheets

The editing process serves three main purposes: 1) accounting for all year-to-year changes in family membership, 2) rectifying discrepancies within the interview before coding, and 3) calculating and recording numeric data on the worksheets for keypunching. It is a complicated task requiring a high degree of accuracy; so each interview is checked by another editor.

Each interview is screened for discrepancies requiring a return trip to the field. Family composition editing and occupation coding are the next step. Finally, the massive edit is done and interviews are considered "clean" for coding.

The full array of past interviews is available to editors, though only the past year's interview need be consulted. They are used when the current interview is vague, contradictory, or incomplete despite previous attempts to clarify problems. Project staff closely oversee the editing process and substantive decisions regarding the handling of specific problems are made by this staff.

The techniques used to edit all previous waves were used to edit Wave X. Detailed discussion of these techniques will be found in the documentation of Waves I-V of this survey.

Family Composition Editing

All people in a panel family last year must be accounted for this year-either in the old family or as having moved out to form a new family. Sample members who move out are followed and interviewed in the new family. Family composition editing remains unchanged.

Wave X Changes

WIFE WORK TIME:

The work hours data for Wife's last year's history has been expanded from previous interviews done with Head to be comparable with detail collected from Wife interview in Wave IX. The same detail is now available for both Heads and Wives and the editing methods used are the same for both.

CHILDCAFE:

Annual hours of Childcare (V5268) and Annual Cost of Childcare (V5259) are available in Wave X. Note that the questions were asked only about wives who were working at the time of interview with children in HU under 12 at time

of interview. The edited figures reflect 52 weeks times the weekly figures given in response to Q's G26 and G28. No assignments were made for missing data.

FOOD STAMPS:

The questions regarding food expenditures and Food Stamp use were greatly revised in Wave X. (It is a very good idea to compare the questions and tape codes between Waves IX and X in conjunction with this discussion.) The panel staff feels that the current set of questions is the least ambiguous we have used and therefore elicits the most accurate data. Note especially:

- V5271 Annual Food Expenditure <u>Not Including</u> Food Stamps is only comparable to previous variables called Annual Food Expenditure for those who did not use Food Stamps "last month" (V5266=0).
- 2) For those who used Food Stamps last month (V5266=1-9) Annual Food Expenditure equals V5271+V5267x12). This amount reflects what the actual dollar amount paid for food would be if Food Stamps were used all year and the cost remained constant.
- 3) Another food "expenditure" amount can be created by also adding the value of free food gotten by using Food Stamps: V5271+(V5267x12)+ V5269x12). This amount reflects the actual dollar "value" of food bought by the family on food stamps as opposed to actual dollars paid as on (2).
- 4) This system has eliminated confusion caused by Wave IX (and earlier) QG20(V4361). See discussion in Wave VIII documentation re this variable.

INCOME:

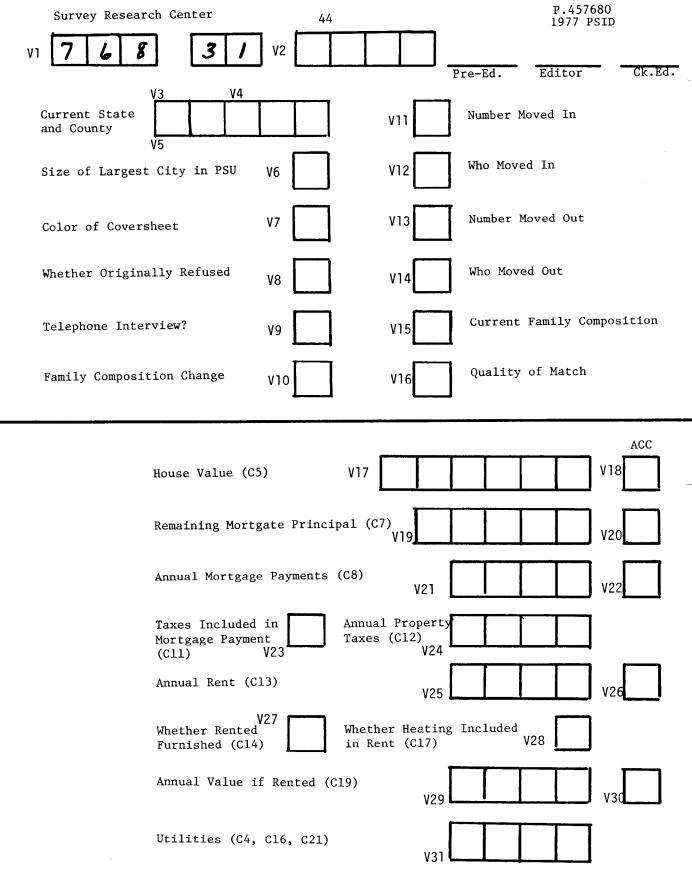
Alimony and Child Support have always been lumped in one amount as a component of Transfer Income. Beginning in Wave X they are separate with Alimony falling in Taxable Income as part of Asset Income (V5294) and Child Support remaining in Transfer Income (V5310).

ESTIMATED FEDERAL INCOME TAX:

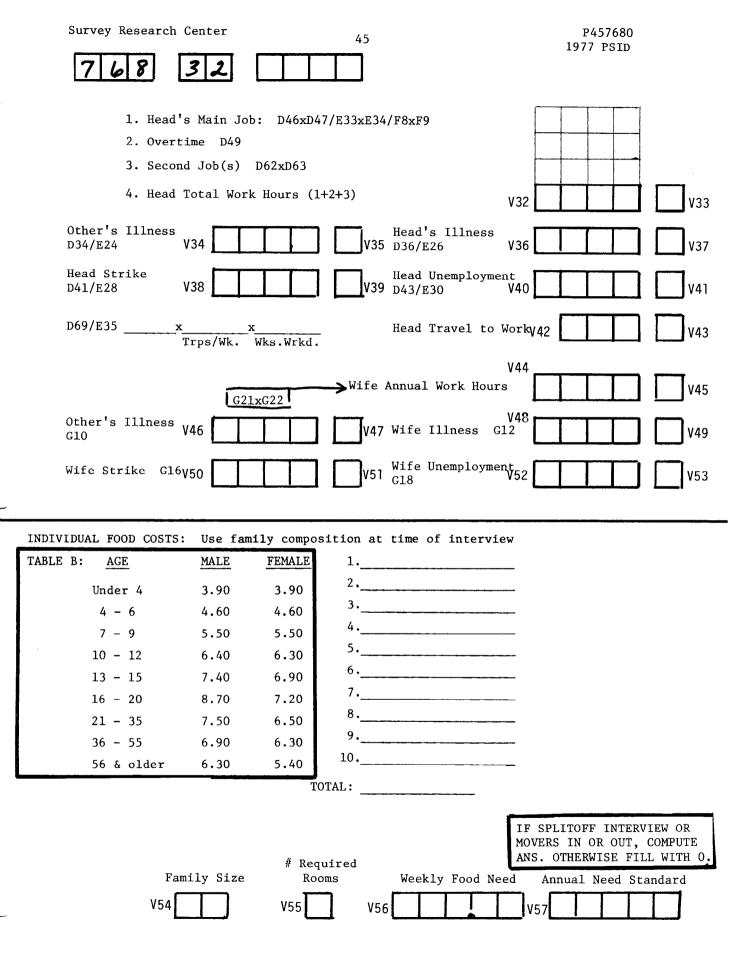
Change in the Standard Deduction and a \$35 per dependent credit for tax year 1976 have been incorporated into our computation of Total Estimated

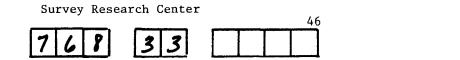
Federal Income Tax of Head and Wife (V5301) and Total Estimated Federal Income Tax of Others (V5321).

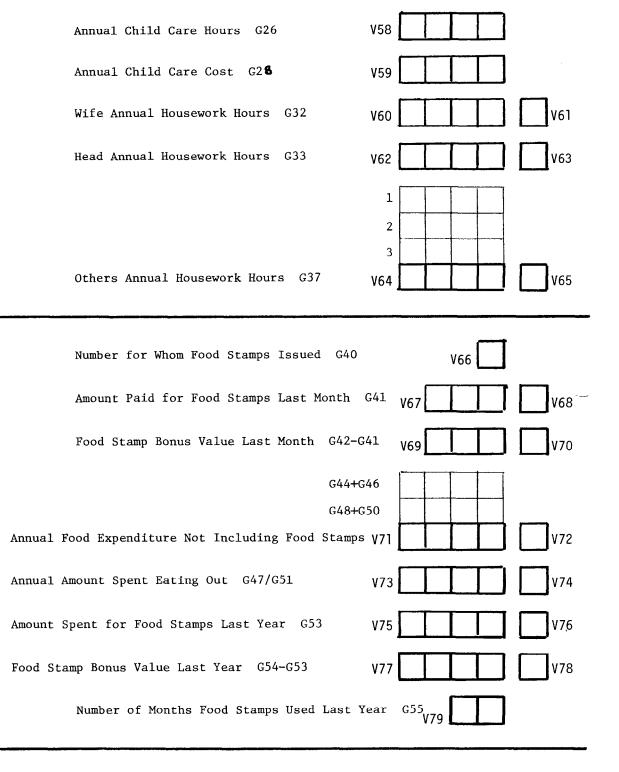
In addition to these changes, there is, for tax year 1976, a special Low Income Credit available. It is a limited negative income tax for lowincome wage earners with dependents. Since this credit can reduce taxes below zero and was available to those who needn't normally file a return, we have created it as a separate variable. See Generation of Variables, this volume, for details.



NOTE: ADD 5200 TO VARIABLE NUMBERS FOR MERGED TEN-YEAR DATA.







Number of Major Adults V80

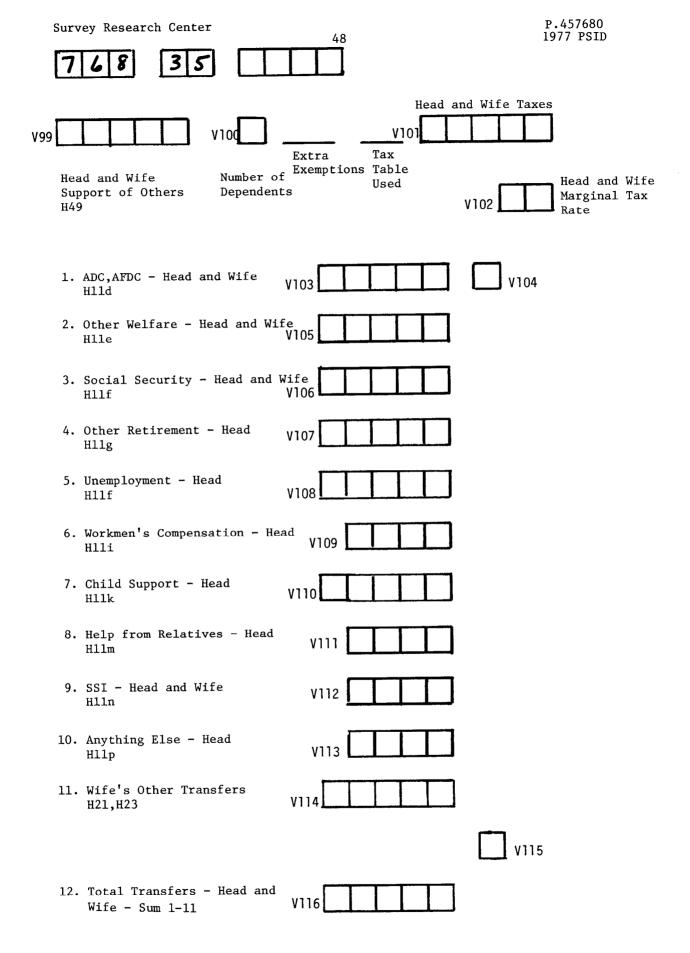
P.457680

1977 PSID

Survey	Research	Center
--------	----------	--------




1.	Labor Part of Farm Income [*] H4	V81	
2.	Labor Part of Business Incom H7	e* V82	A00
3.	Wages Head H8	V83	ACC V84
4.	Bonus, Overtime, Commission H10	V85	
5.	Professional Practice Trade Hlla	V86	
6.	Labor Part of Roomer/Market Gardening* H11b	V87	
			V88
7.	Wages Wife H21	V89	V90
8.	Asset Part of Farm Income* H4	V91	
9.	Asset Part of Business Incom H7	e* V92	
10.	Asset Part of Roomers/Market Gardening* H11b	V93	
11.	Alimony H11j	V94	
12.	Rent, Interest, Dividends H11c	V95	
13.	Wife Assets H21	V96	
14.	Total Head and Wife Taxable Income - Sum 1-13	V97	V 98



Survey Research Center





Part 4: Coding Procedures

Introduction

After each interview has been edited as described in Part 3, the remaining information is coded. This process converts nonnumerical answers into numbers. With open-ended questions, it is a matter of some importance how reliable this coding process is and, particularly in a panel study, whether the procedures are stable from one year to the next. Systematically changed procedures can do more damage than a little random error. The stability of this process from year to year, or coding "drift", has been studied; the results may be found in the 1973 manual.* In this section only the question of reliability, or intercoder variance, is dealt with. This reliability is essentially a measure of the ambiguity of the codes and accuracy of the coders.

Coding Procedures

Coders are trained by a member of the staff before they are allowed to production-code interviews. Training consists of a short talk on the history and purpose of the study, and answers to questions the coders may have about the study in general. The coders are then required to code two practice interviews, which illustrate some of the problems that might be encountered during production-coding.

Approximately ten percent of the interviews (579) were coded twice -once by the coder and a second time by the staff member (or check coder). Check coding consists of an item-by-item check of the coded values independently coded by a second person. This enables the staff to determine before many interviews have been coded whether any coder is having difficulty and if any particular codes are causing unnecessary problems.

A difference is a disagreement between the coder and the check coder. Differences become errors when they are so judged by the check coder. Most errors which are not caught during check coding are discovered and corrected during data cleaning operations. This procedure assumes that when the coder and check coder are in agreement, no error was made.

^{*}Procedures and Tape Codes, 1973 Interviewing Year. Wave VI, a Supplement, Institute for Social Research, Ann Arbor, Michigan 1973, pp. 45-61.

Coding Errors

There were fewer errors this year because of the new pre-editing instructions. They were rewritten to be made clearer. The pre-editors also read each interview to find any inconsistencies and missing information. For example, question A.1. (Were there children under 25 in FU during 1976 or 1977?). This particular question has given trouble in past years, but is now cleaned up before production-coding; thereby lessening the chance of error. The percentage of error in 1977 for that question was only one percent rather than the nearly two percent of 1976.

There was only one variable with a percentage of error of 1.2 percent or over, variable 153 (# of Children). The errors were caused by the counting of all those called children rather than just those in the ages of 0 through 17.

Coding Disagreements

Question B.2., "Is it (public transportation) good enough so that a person could use it to get to work?", (V158) attempts to get a subjective evaluation of the adequacy of public transportation in the respondent's area. Major disagreements in this question are between code 1, good, and code 3, pro-con, and between codes 1 and 9, not ascertained: Sometimes respondents' replies were not very clear, and there was difficulty in deciding whether or not additional remarks included qualifications.

Questions C24 and C27 (V's 168 and 171), use the same code, for why the respondent has moved since the previous interview, if he has, and why he might move in the future, if he might. The majority of disagreements in these variables were between code 8 and codes 5, 6, and 7. Code 8 is a catch all category; ambiguous or mixed reasons are put there, and in the variety of responses it is easy to throw complicated replies into it.

Question G56. (V338) which asks about eligibility for food stamps was new this year. A majority of the disagreements were between "Don't Know" and "Not Ascertained". This was because the respondents did not always understand the question clearly. They would give long answers without clearly stating whether they thought they were eligible or not, or whether they did not know. The disagreements came about in the interpretation of some of these rambling discourses on food stamps in general or what happened if they went to try to buy food stamps. Since the purpose of the question was to find out whether a respondent thought he was eligible for food stamps, the coders sometimes had to interpret from what the respondent said whether a simple yes, no, maybe or don't know was the response.

Question H.24 and H.25 (V's 347 and 348) were also new this year. The problem was that the interviewers mis-checked the central question, the editors did not always catch that error and the coders, unfamiliar with editing procedures, also did not catch the mis-check. This was caught by the check coder and corrected. The coders were told to correct the error when they found it. These variables have been consistency checked, so all error or disagreement have been eliminated.

Questions H.41-44 (V's 349-352) had the same problem, but to a lesser extent. They have also been thoroughly consistency checked. There is no longer any error or disagreement in these variables.

Summary of Reliability

Table 5

RELIABILITY SCORES

Errors 1.2 percent or over:

Question Number	Variable Number	Percent Error
# of Children	V153	1.2

Disagreements 1.2 percent or over:

Question Number	Variable Number	Percent Error
B.2	V158	1.2
C.24	V168	3.1
C.27	V171	3.1
G.56	V338	1.2
H.24	V347	1.4
Н.25	V348	1.4

Overall coding error rates for 1977 are 0.42 per interview as compared to 0.47 for the 1976 interview. Although almost the entire coding staff was new this year, they were an exceptionally accurate group. The clearer preediting instructions also helped reduce the error rates. Part 5: Generated Variables and Additional Data

Various indexes, bracket variables, and complex measures of economic status have been constructed each year using variables derived directly from coded interview data. Each year changes in the interview schedule have made additions and deletions of indexes necessary. In general, if an index could not be built to be exactly comparable to a previous index, no index was constructed.

Income

Several measures of economic status have been generated for all ten years, including money income variables and measures of income adequacy. Family Money Income, one of the simplest indexes, is the total of all family members' earnings, transfers, and capital income (1977 - V5626). Total real income and net real income could not be created in 1977 because there was no information about nonmoney income.

Ratio of Income to Needs

Measurement of a family's economic status requires comparison of the family's income with some measure of its needs. A full description of the needs standard used by the Panel Study is found in our documentation volume for Wave VII, 1974. For analytical purposes, a convenient measure of this relationship is expressed by a ratio of family income to family needs. Total Family Money Income (V5626) divided by Annual Need Standard (V5257) is the only income to needs ratio available for 1977 (V5629). Note that the need standard is not adjusted for inflation.

Bracket Variables

Several numerical variables, such as family money income, have been, until Wave X, given also as bracket (interval) codes. Such interval codes have been constructed for most of the measures where a distribution is useful and appropriate. This includes practically all of the income variables and their components. For Wave X we have provided in the Tape Code 3 pieces of information which allow a user to bracket as his own uses dictate: 1) % Not 0; 2) % Not Ascertained; and 3) Mean Value. This information is provided for any variable for which a bracket was provided last year.

Race

Because the 1977 interview schedule was designed for telephone use, race of respondent, which comes from interviewer observation, was not obtained this year. Respondents were assigned race from 1972 data. In the case of splitoffs, race was assigned from 1972 data of the main family (V5662).

Regional Data Measures

In addition to personality and behavior, locational and environmental factors are potentially important determinants of an individual's economic status. Consequently, the interview data have been supplemented with information on the employment and income characteristics of the county where the panel family lives. Questionnaires are sent each year to state employment offices asking about current labor market conditions in these counties.

College Ratings

Four variables relating to the college attended by Head and the college attended by Wife were added to the dataset in 1975 and updated for New Heads and New Wives in 1976. We have not updated them for 1977 but the data are available. Full descriptions of these variables will be found in our documentation for Wave VIII, 1975.

Low Income Tax Credit

An "earned income credit" was available for Federal Income Tax Year 1976 to low-income workers who maintained a household and had dependent children. The credit may provide a refund or subsidy up to \$400. We have created this as a separate variable (V5649). It can be subtracted from Total Estimated Federal Income Tax of Head and Wife (V5301) to find the added savings in taxes or income subsidy that it gives low-income families.

Eligibility for the credit was figured for Heads and Wives in the following way: (1) assuming that all Heads maintain a household (pay at least half the expenses of the household), then (2) Number of Children in Family Unit Under 18 (V5353) must be greater than zero, and (3) Earned Income, Total Taxable Income of Head and Wife (5297) minus Rent, Interest, Dividends, etc. (V5295), must be greater than zero and less than \$8,000 because the credit is based on earned income, and any credit disappears at earned income of \$8,000.

The credit was computed in the following manner: (1) From Total Taxable

Income of Head and Wife (V5297), subtract \$4,000 with negative amounts equaling zero; (2) subtract 10% of the amount in (1) from 10% of Earned Income as described in above paragraph (this amount not to exceed \$400). For example:

Total Taxable Income	= \$5,000)
Earned Income	= \$4,800	
10% of Earned Income	= \$40) (really \$480, but the limit is \$400)
10% or Total Taxable		
Income minus \$4,000	= \$10) (\$5,000 - \$4,000) x .10

Low Income Credit = \$300 applied to taxes or paid as subsidy

Marital Status

We asked a new series of Marital Status questions in the interview this year. V5650 is a recoding of these new questions to make Marital Status comparable to past years. In all past years a respondent's answer to Marital Status was edited to conform to our definitions. (See Tape Code V's 5502-5504.)

This year we also created nine "Year-to-Year Change in Marital Status" variables (V5672-V5680) which appear only on the ten year merged file. They reflect Head's Change in Marital Status for each pair of succeeding interview years.

Part 6: Ten Year Individual Consistency Check

It was thought necessary at the end of this ten-year period to clean the individual portions of all ten years' worth of data. The first step involved rethinking the person number scheme, as it is important to distinguish between two types of individuals in the 31-39 person number sequence:

1. Children <u>born into</u> the sample whose mother and/or father are/is sample.

All others who have moved into panel families since 1968.
 The "Revised Person Number" variable (V5872) incorporates this distinction.
 When used along with 1968 Family ID, it provides a unique ID for each person on the ten year file.

The consistency check itself involved item by item comparisons of sex, relation to head, age, and (old) person number for each person on the merged individual tape who was in a panel family in 1977. Persons who had appeared or disappeared in any year were moved into or out of the family units for the years they should have been. The family portion of the raw data was also corrected to reflect these changes. Additional inter-year consistency checks are in the works.

Part 7: Data Available

For each year of this study both an individual unit and a family unit tape have been created. In addition, the family tape has been merged with the previous years' family tapes so that there are two, three, four, five, six, seven, eight, nine, and ten year merged family tapes. The individual tapes were merged on five, six, seven, eight, nine, and ten year bases only. Two tapes have also been created using the 1967 S.E.O. data for that part of the sample that was originally interviewed by the Census.

For a detailed description of these tapes, see <u>A Panel Study of Income</u> <u>Dynamics</u>, Volume I, 1972. Briefly, the annual family tapes include one record for each family interviewed that year. The family-individual tapes contain one record for each individual in these families. Included on each record is information specific to the individual plus all the data for the family in which the person was living that year.

The ten-year merged family tape contains all ten years of data for every family interviewed in 1977 (including the 1976 wives' data.) The record for a family which was formed after 1968 contains the data for the main family for the years before the new unit split off. The ten-year individual tape contains the data for the family in which the individual was living each of the ten years and all ten years of individual information. The tape contains records for the following individuals:

- a. Sample members living in the panel families (or in institutions) in 1968 through 1977.
- b. Sample members who were born after 1968. The individual data for these children contain zeros for the years before they were born except for their 1968 person numbers (V5684).
- C. Sample members who were living in panel families in 1968 but who subsequently died or moved out and were not followed. The individual records for the years after these members left contain zeros. Their weight is also zero. These records should only be used to generate 1968 family composition variables (e.g., number of preschool children).
- d. Nonsample members living with panel families in 1977 who moved in after 1968. Individual information before they moved in contains zeros, except for the 1968 person numbers (V5684), and their weight is also zero.

There is a variable on the merged individual tape specifying the type of individual record for years one through five only. This may, however, be updated by the user. This tape is very long (approximately 20,000 records with 10,500 tape locations), so machine capacity should be considered before attempting

analysis on this tape.

All inquiries for information about this study should be made <u>in writing</u> to: Member Services, Inter-University Consortium for Political and Social Research, Institute for Social Research, University of Michigan, P.O. Box 1248, Ann Arbor, Michigan 48106. Refer to Project 457680.

Part 8: Notes on Use of Data

Tricky Aspects of a Self-Replacing Panel

In order to use panel data, one must understand the demography of populations that are continually being replaced. The average age of such a population does not change, even though each member ages, because each year a few very old people die and are "replaced" by some very young ones. Due to this replacement, a panel containing the same families never represents aggregate trends.

The panel data allow one to look at the history of any family which contains sample members in the most recent year, but this implies the introduction of duplicate family records for earlier years in cases where the members of that early family have divided into two or more current ones. To average the 1967 income for all families in the 1977 panel, then, does not give a measure of the average income of all families in 1967. Restricting the analysis to families with the same heads of households all ten years may eliminate too much; the "same head" subgroup is excellent for following fortunes of people over the period, but not for describing national trends. For instance, the splitoffs, who are mostly just entering the labor force, suffer the most unemployment, move the most, have the largest increases in income.

For some purposes, it might prove optimal to study year-to-year changes for all units with the same head for those two years, minimizing the populationturnover problem. For others, it is clearly best to look at <u>individuals</u> so only those who die or disappear are lost. Means for these individuals or their subgroups will, except for nonresponse, represent national trends.

Employment Sequences

The user may have observed that each head of household is asked a different sequence of questions, based upon his reply to Question D1 "We would like to know about your (Head's) present job--are you (Head) working now, looking for work, retired, a housewife, or what?" Current employment

status may be irrelevant to 1977 labor force participation, especially in these times of high unemployment, and, therefore, we have continued with an index which tabulates all variables in the sequence V5373-V5501, as some of the questions in each of the three employment-related sections are similar. Please see Section III, Part 4, for further details.

On Creating a Family Tape From the Merged Ten-Year Individual Tape

Since the ten-year individual tape is very unwieldy with its almost 21,000 cases and 10,500 tape locations, and the researcher might well be interested in analyzing the data largely from a family basis, it was thought helpful to append suggestions on the creation of a family file from the individual data.

The structure of the individual file combines family data for each person in the family unit with that person's unique individual information. Each individual is assigned a unique sequence number (V5848) which indicates that person's position on the 1977 list of people in the family; thus, the first person listed is 01, the second person listed is 02, and so on. To create a family file, it is necessary only to write off onto a new tape those cases where V5848 = 01, since each family must have at least one member, although it may or may not have two or more. It is suggested that V5848 be used as opposed to V5849, relationship to head, because although each family has one and only one <u>current</u> head (i.e., where V5848 = 01-20), it is possible that the head of the family has moved out since the previous inter-view and a new head has become ensconced. Relationship to head of movers-out is coded with reference to last year's head, so for both the current head and the previous head, V5849 = 1.

SECTION II

TAPE CODES FOR WAVE X

Part 1: Tenth-Year Tape Code

The following are the codes for the tenth-wave information from the interview schedule. The ten-year individual tape code will be found in Part 2 of this section. The variable numbers and tape locations appearing first refer to the ten-year merged tape. For the codes for the first five waves of this study, see <u>A Panel Study of Income Dynamics</u>, Vol. II. The remainder of the codes, for waves VI through IX will be found in successive volumes entitled <u>A Panel Study of Income Dynamics</u>: Procedures and <u>Tape Codes</u>. The distributions for the following variables are weighted and based on all families interviewed in 1977. For distributions on field amounts, please see their bracket variables. To ascertain where these brackets are located, use the alphabetical index, Section III, Part 1, of this volume.

1977 FAMILY TAPE CODE

Variable Number	Tape Location		<u>Content</u>
(5201)	1-3 (9101-9103)		Study Number 768 (Wave 10)
(5202)	(9104-9107)		1977 Interview Number
(5203)	8-9 (9108-9109)		*State of Residence at time of 1977 Interview
(5204)	10-12 (9110-9112)		*County of Residence at time of 1977 Interview
(5205)	13-17 (9113-9117)		*State and County of Residence at time of 1977 Interview
(5206)	(9118)	31.8 23.5 12.8 7.7 9.5	<pre>V3 and V4 combined into one variable Size of Largest City in PSU 1. SMSA: largest city 500,000 or more 2. SMSA: largest city 100,000-499,999 3. SMSA: largest city 50,000-99,999 4. Non-SMSA: largest city 25,000-49,999 5. Non-SMSA: largest city 10,000-24,999</pre>
		14.3 0.5 100.1	6. Non-SMSA: largest city under 10,000 9. NA: DU is not in continental USA
(52707)	19 (9119)	95.5 <u>4.5</u> 100.0	Color of Coversheet 0. Purple (Main Family) 1. Lavender (Splitoff)

*Detailed State and County Codes will be furnished on request.

Variable Number	Tape Location		Content
8	20 (9120)		Whether Originally Refused in 1977
(5208)	(9120)	99.4 0.6	0. Never refused 1. Refused at least once
		0.0 100.0	9. NA
9 (5209)	21 (9121)	9.2 88.1 0.5 2.1	Whether Telephone Interview in 1977 0. Personal interview 1. Telephone interview 2. Mail interview 9. NA
	22	99.9	Family Composition Change
10 (5210)	22 (9122)	76.8	 No change; no movers-in or movers-out of the family.
		13.9 2.0	 Change in members other than Head or Wife. Head same but Wife left/died and/or Head has new wife.
		1.6 1.3	 Wife from 1976 is now Head. Female Head in 1976 got marriedhusband (non-sample member) now Head. Some sample member other than Head or Wife
		3.3 0.9	 Some sample member other than Head or Wife has become Head of this FU. Some female in FU other than 1976 Head got
		0.0	married and non-sample member is now Head. 7. Female Head in 1976 with husband in institutionhusband in DU in 1977 and now Head.
		$\frac{0.1}{99.9}$	8. Other.
11 (5211)	23 (9123)	85.8 10.4 2.7 0.6 0.2 0.1 0.0 0.0 0.0 0.0 97.8	Number Moved into FU between 1976 and 1977 0. None 1. One 2. TwO 3. Three 4. Four 5. Five 6. Six 7. Seven 8. Eight 9. Nine or more

Variable Number	Tape Location		Content
12 (5212)	24 (9124)		Relation to 1977 Head of person(s) who moved into FU between 1976 and 1977
			If more than one person moved in, the person with the highest priority was coded.
			In order of priority
		5.7 0.7 5.7 0.1 0.2	 Head of family Wife Child, step child Sibling Parent
		0.5 0.5 0.8	 Grandchild; great grandchild In-laws and other relatives Non-relative
		0.0	9. NA relation
		<u>85.8</u> 100.0	0. Inap; no one moved in
13 (5213)	25 (9125)		Number Moved out of FU between 1976 and 1977
(,		90.2 8.0	0. None 1. One
		1.4	2. Two
		0.3 0.1	3. Three 4. Four
		0.0	5. Five
		0.0	6. Six
		0.0 0.0	7. Seven 8. Eight
		$\frac{0.0}{100.0}$	9. Nine or more
14 (5214)	26 (9126)		Relation to last year's Head of person(s) who moved out/died between 1976 and 1977
			If more than one person moved out, the person with the highest priority was coded.
			In order of priority
		1.5 1.1	 Head of family Wife
		6.1	3. Child, step Child
		0.2	4. Sibling
		0.1	5. Parent
		0.1 0.5	6. Grandchild, great grandchild 7. In-law or other relative
		0.1	8. Non-relative
		0.0	9. Husband of 1976 Head
		90.2	0. Inap; no one moved out
		99.9	

Variable Number	Tape Location		Content
15 (5215)	27 (9127)	90.6 5.5 1.7	 1977 Family Composition Head and immediate family (wife and children) only. FU contains other people related to Head. FU contains people unrelated to Head who are
		<u>2.3</u> 99.1	included in FU because they pool everything. 5. Other
1 6 (5216)	28 (9128)	99.2 0.4 0.4 100.0	<u>Quality of Match</u> 0. Perfect or near perfect match 1. Fair match 2. Poor match 5. No match
17 (5217)	29-34 (9129-9134)	40.5	House Value (1977) 000000 Inap; not a home owner 9999999 \$999,999 or more mean = 21475. (All missing data were assigned.)
18 (5218)	35 (9135)	97.4 0.1 0.3 2.3 100.1	 Accuracy of V17 (House Value) 0. Inap; not a home owner; no assignment 1. Minor assignment 2. Major assignment 3. Complex property, requiring allocation of property taxes, etc. between dwelling and other purposes of building/land.
19 (5219)	36-40 (9136-9140)		Remaining Mortgage Principal (1977) 00000 Inap; not a home owner; no mortgage 99999 \$99,999 or more (All missing data were assigned.)
20 (5220)	4 1 (9141)	98.2 0.1 0.7 <u>1.0</u> 100.0	 <u>Accuracy of V19 (Remaining Mortgage Principal)</u> Inap; not a home owner; no mortgage; no assignment Minor assignment Major assignment Complex property, requiring allocation of mortgage principal between dwelling and other purposes of building/land.

Variable Number	Tape Location		Content
(5221)	42-45 (9142-9145)		<u>Annual Mortgage Payment (1977)</u> 0000 Inap; not a homeowner; no mortgage
			9999 \$9,999 or more (All missing data were assigned.)
(5222)	(9146)	98.9 0.1 0.1 <u>1.0</u> 100.1	<pre>Accuracy of V21 (Annual Mortgage Payment) 0. Inap; not a home owner; no mortgage; no assignment 1. Minor assignment 2. Major assignment 3. Complex property, requiring allocation of mortgage payment between dwelling and other purposes of building/land</pre>
(5223)	(9147)	64.0 19.9 13.4	Whether Annual Mortgage Payment (V21) includes property taxes 0. Inap; not a home owner; no mortgage 1. Yes 5. No
(5224)	48-51 (9148-9151)	2.7	9. NA <u>Annual Property Taxes (1977)</u> 0000 Inap; not a home owner; zero taxes 9998 \$9,998 or more 9999 NA
(5225)	52-55 (9152-9155)		<u>Annual Rent</u> 0000 Inap: not a renter 9999 \$9,999 or more (All missing data were assigned.)
(5226)	(9156)	99.8 0.1 0.1 100.0	Accuracy of V25 (Annual Rent) 0. Inap; not a renter; no assignment 1. Minor assignment 2. Major assignment

Variable <u>Number</u>	Tape Location		Content
27 (5227)	57 (9157)	64.8 5.7 29.1	<u>Whether Rent (V25) includes furnishings</u> O. Inap; not a renter 1. Yes 5. No
		0.4 100.0	9. NA
28 (5228)	58 (9158)	73.4 7.2 18.9	<u>Whether Rent (V25) includes heat</u> O. Inap; not a renter; does not pay utilities 1. Yes 5. No
		0.6 100.1	9. NA
29 (5229)	59-62 (9159-9162)		Annual rent value of free housing for those who neither own nor rent 0000 Inap; home owner or renter 9999 \$9,999 or more (All missing data were assigned.)
30 (5230)	63 (9163)	98.7 0.0 <u>1.3</u> 100.0	Accuracy of V29 (Annual rent value of free housing) 0. Inap; home owner or renter; no assignment 1. Minor assignment 2. Major assignment
3 1 (5231)	64-67 (9164-9167)		<u>Annual Expenditure on Utilities in 1976</u> 0000 \$0 9998 \$9,998 or more 9999 NA
(5232)	68-71 (9168-9171)		<u>Head's annual hours working for money in 1976</u> 0000 None 9999 9,999 hours or more (All missing data were assigned.)
(5233)	(9172)	94.9 3.8 <u>1.4</u> 100.1	Accuracy of V32 (Head's annual hours working for money in 1976) O. Inap; Head did no work; no assignment 1. Minor assignment 2. Major assignment

Variable <u>Number</u>	Tape Location		Content
34 (5234)	73-76 (9173-9176)		Head's annual hours of work missed because someone else was ill in 1976
			(Days someone else ill times 8)
			0000 Inap; Head is retired, disabled, student, housewife, etc.; no time missed for someone else's illness
			9999 9,999 hours or more
			(All missing data were assigned.)
35 (5235)	77 (9177)		Accuracy of V34 (Head's annual hours of work missed because someone else was ill in 1976)
		100.0	0. Inap; no time missed; no assignment 1. Minor assignment
			2. Major assignment
		100.0	
36 (5236)	78-81 (9178-9181)		Head's annual hours of illness in 1976
(5250)	(91/0-9101)		(Days ill times 16 for first eight weeks and times 12 for the time thereafter)
			0000 Inap; Head is retired, disabled, student, housewife, etc.; no time missed for Head's own illness
			9999 9,999 hours or more
			(All missing data were assigned.)
37 (5237)	82 (9182)		Accuracy of V36 (Head's annual hours of illness in 1976)
		99.9	0. Inap; no time missed; no assignment
		0.1 0.1 100.1	 Minor assignment Major assignment
38	83-86		Head's annual hours on strike in 1976
(5238)	(9183-9186)		(Days on strike times 8)
			0000 Inap; Head is retired, disabled, student, housewife, etc.; no hours on strike in 1976
			9999 9,999 hours or more
			(All missing data were assigned.)

Variable Number	Tape Location		Content
39 (5239)	87 (9187)		Accuracy of V38 (Head's annual hours on strike in 1976)
		100.0 0.0 0.0 100.0	0. Inap; no strike time; no assignment 1. Minor assignment 2. Major assignment
40 (5240)	88-91 (9188-9191)		<pre>Head's annual hours of unemployment in 1976 (Days unemployed times 8) 0000 Inap; Head is retired, disabled, student, housewife, etc.; no unemployment hours 9999 9,999 hours or more (All missing data were assigned.)</pre>
41 (5241)	92 (9192)	99.9 0.0 <u>0.1</u> 100.0	Accuracy of V40 (Head's annual hours of <u>unemployment in 1976)</u> 0. Inap; no unemployment time; no assignment 1. Minor assignment 2. Major assignment
42 (5242)	93-95 (9193-9195)		Head's travel to work time (annual hours) in 1976 000 Inap; Head is retired, disabled, student, housewife, etc.; no hours; time varies widely 999 999 hours or more (All missing data were assigned.)
43 (5243)	9 6 (9196)	99.7 0.1 <u>0.2</u> 100.0	<pre>Accuracy of V42 (Head's travel to work time in 1976) 0. Inap; no hours; time varies widely; no assignment 1. Minor assignment 2. Major assignment</pre>
44 (5244)	97-100 (9197-9200)		<u>Wife's annual hours working for money in 1976</u> 0000 Inap; no wife; wife did not work in 1976 9999 9,999 hours or more (All missing data were assigned.)

Variable <u>Number</u>	Tape Location		Content
45 (5245)	101 (9201)		Accuracy of V44 (Wife's annual hours working for money in 1976
		98.9 0.5 <u>0.6</u> 100.0	 Inap; no wife; wife did not work in 1976; no assignment Minor assignment Major assignment
46 (5246)	102-105 (9202-9205)		Wife's annual hours of work missed because someone else was ill in 1976
			(Days someone else, ill times 8)
			0000 Inap; no wife; wife did not work in 1976; no time missed for someone else's illness
			9999 9,999 hours or more
			(All missing data were assigned.)
47 (5247)	106 (9206)		Accuracy of V46 (Wife's annual hours of work missed because someone else was ill in 1976)
		99.9 0.0 <u>0.0</u> 99.9	 Inap; no wife; wife did not work in 1976; no time missed; no assignment Minor assignment Major assignment
48	107-110		Wife's annual hours of illness in 1976
(5248)	(9207-9210)		(Days ill times 16 for the first eight weeks and times 12 for the time thereafter)
			0000 Inap; no wife; wife did not work in 1976; no time missed for wife's own illness
			9999 9,999 hours or more
			(All missing data were assigned.)
49 (5249)	111 (9211)		Accuracy of V48 (Wife's annual hours of illness in 1976
		100.0	 Inap; no wife; wife did not work in 1976; no time missed for wife's own illness; no assignment
		0.0	1. Minor assignment
		0.0 100.0	2. Major assignment

Variable Number	Tape Location		Content
50	112-115		Wife's annual hours on strike in 1976
(5250)	(9212-9215)		(Days on strike times 8)
			0000 Inap; no wife; wife did not work in 1976; no hours on strike in 1976
			9999 9,999 hours or more
			(All missing data were assigned.)
51 (5251)	116 (9216)		Accuracy of V50 (Wife's annual hours on strike in 1976)
		100.0	0. Inap; no wife; wife did not work in 1976;
		0.0	no strike time; no assignment 1. Minor assignment
		0.0	2. Major assignment
52	117-120		Wife's annual hours of unemployment in 1976
(5252)	(9217-9220)		(Days unemployed times 8)
			0000 Inap; no wife; wife did not work in 1976; no unemployment hours
			9999 9,999 hours or more
			(All missing data were assigned.)
53 (5253)	121 (9221)		Accuracy of V52 (Wife's annual hours of unemployment in 1976)
		99.9	0. Inap; no wife; wife did not work in 1976; no unemployment time; no assignment
		0.1 0.0	 Minor assignment Major assignment
		100.0	
54	122-123		Family Size in 1977 (number of members in family)
(5254)	(9222-9223)		xx. Actual number in FU
55 (5255)	124 (9224)		Required number of rooms for FU of this size, age, and sex composition
		0.0 48.4	1. One
		30.1	2. Two 3. Three
		14.5 4.7	4. Four
		4.7 1.5	5. Five 6. Six
		0.5	7. Seven
		0.1 0.1	8. Eight 9. Nine or more
		99.9	

Variable <u>Number</u>	Tape Location	Content
56 (5226)	125-129 (9225-9229)	<u>Weekly Food Needs</u> Based on USDA Low Cost Plan estimates of weekly food costs, according to the table below (repro- duced from Family Economics Review, June, 1967), summed for the family.

INDIVIDUAL FOOD STANDARD (LOW COST)

Age	Male	Female
Under 4	3.90	3.90
4 – б	4.60	4.60
7 – 9	5.50	5.50
10 - 12	6.40	6.30
13 - 15	7.40	6.90
16 - 20	8.70	7.20
21 - 35	7.50	6.50
36 - 55	6.90	6.30
56 and older	6.30	5.40

(This same standard has been used in Waves I-X. Adjustments for inflation, etc., are left to users.)

57 130-134 <u>Annual Need Standard in 1976</u>

(5257)

(9230-9234)

This is the Orshansky-type poverty threshold, based on an annual food needs standard derived from the weekly food costs above, which is converted to an annual amount and adjusted for economies of scale by USDA rules as follows:

Single person	- add 20%
Two persons	- add 10%
Three persons	- add 5%
Four persons	– no change
Five persons	- deduct 5%
Six or more persons	- deduct 10%

An additional adjustment for diseconomies of small households (in rent, etc.) was made as follows for the Annual Need Standard:

4.89 times the food needs for single persons3.70 times the food needs for two-person units3.00 times the food needs for all other units

(Not adjusted for farmers; see V5629 for an income/ needs measure which makes this adjustment.)

Variable Number	Tape Location	Content
58 (5288)	135-138 (9235-9238)	Annual hours of childcare needed for children under 12 years of age
		(Weekly hours times 52)
		0000 Inap; no wife; no children under 12 years; wife not currently working; wife works at home; children under 12 years in school while wife works
		9998 9,998 hours or more
		9999 NA
59 (5259)	139-142 (9239-9242)	Annual amount spent for childcare needed for children under 12 years of age
		(Weekly amount times 52)
		0000 Inap; no wife; no children under 12 years; wife not currently working; wife works at home; children under 12 years in school while wife works; no money spent for this childcare
		9998 \$9,998 or more
		9999 NA
6 0	143-146	Wife's annual hours of housework
(5260)	(9243-9246)	0000 Inap; no wife; wife does no housework
		9999 9,999 hours or more
		(All missing data were assigned.)
61	147	Accuracy of V60 (Wife's annual hours of housework)
(5261)	(9247) 98	
	0 100	
6 2	148-151	Head's annual hours of housework
(5262)	(9248-9251)	0000 Inap; Head does no housework
		9999 9,999 hours or more
		(All missing data were assigned.)

Variable Number	Tape Location		<u>Content</u>
63 (5263)	152 (9252)	99.0 0.1 0.9 100.0	Accuracy of V62 (Head's annual hours of housework 0. Inap; Head does no housework; no assignment 1. Minor assignment 2. Major assignment
64 (5264)	153-156 (9253-9256)		<pre>Annual hours of housework done by all others in FU 0000 Inap; no others in FU; no housework done by others in FU 9999 9,999 hours or more (All missing data were assigned.)</pre>
65 (5265)	157 (9257)	99.4 0.1 <u>0.6</u> 100.1	<pre>Accuracy of V64 (Annual hours of housework done by all others in FU) 0. Inap; no others in FU; no housework done by others in FU; no assignment 1. Minor assignment 2. Major assignment</pre>
66 (5266)	158 (9258)	$ \begin{array}{r} 1.4\\ 1.3\\ 1.0\\ 0.8\\ 0.4\\ 0.3\\ 0.1\\ 0.1\\ 0.1\\ 94.4\\ 99.9\\ \end{array} $	<pre>Number of people in Household for whom Food Stamps were issued last month (Household may include more people than our FU: therefore this number will not always equal V54 (Family Size in 1977. See editing procedures.)</pre>
67 (5267)	159-161 (9259-9261)		<pre>Amount paid for Food Stamps last month 000 Inap; Food Stamps not used last month; Food Stamps issued free of charge 999 \$999 or more (All missing data were assigned.)</pre>

Variable <u>Number</u>	Tape Location		Content
68 (5268)	162 (9262)		Accuracy of V67 (Amount paid for Food Stamps last month)
		100.0 0.0 0.0 100.0	 Inap; Food Stamps not used last month; no assignment Minor assignment Major assignment
69	163-165		Bonus value of Food Stamps used last month
(5269)	(9263-9265)		(Dollar value of food bought minus dollars spent to purchase Food Stamps)
			000 Inap; Food Stamps not used last month
			999 \$999 or more
			(All missing data were assigned.)
(5270)	166 (9266		Accuracy of V69 (Bonus value of Food Stamps used last month)
		99.9 0.1 <u>0.0</u> 100.0	 Inap; Food Stamps not used last month; no assignment Minor assignment Major assignment
71	167-170		Annual food expenditure for meals at home
(5271)	(9267-9270)		(Excludes expenditure for food purchased with Food Stamps
			0000 Inap; none
			9999 \$9,999 or more
			(All missing data were assigned.)
72 (5272)	171 (9271)		Accuracy of V71 (Annual food expenditure for meals at home
		98.8 0.4 0.8 100.0	0. Inap; no assignment 1. Minor assignment 2. Major assignment

Variable Number	Tape Location	Content
73	172-175	Annual food expenditure for meals away from home
(5273)	(9272-9275)	(Excludes meals at work and/or school)
		0000 Inap; none
		9999 \$9,999 or more
		(All missing data were assigned.)
74 (5274)	176 (9276)	Accuracy of V73 (Annual food expenditure for meals away from home)
		99.6 O. Inap; no assignment O.1 1. Minor assignment <u>O.3</u> 2. Major assignment 100.0
75	177-180	Annual amount paid for Food Stamps in 1976
(5275)	(9277-9280)	0000 Inap; none
		9999 \$9,999 or more
		(All missing data were assigned.)
76 (5276)	181 (9281)	Accuracy of V75 (Annual amount paid for Food <u>Stamps in 1976)</u>
		99.6 0. Inap; no assignment
		0.3 1. Minor assignment 0.12. Major assignment
		100.0
77	182-185	Bonus value of Food Stamps used in 1976
(5277)	(9282-9285)	(Dollar value of food bought minus dollars spent to purchase Food Stamps)
		0000 Inap; none
		9999 \$9,999 or more
		(All missing data were assigned.)
78 (5278)	186 (9286)	Accuracy of V77 (Bonus value of Food Stamps <u>used in 1976)</u>
		<pre>99.6 0. Inap; no assignment 0.3 1. Minor assignment 0.1 2. Major assignment 100.0</pre>

Variable <u>Number</u>	Tape Location		Content
79 (5279)	187-188 (9287-9288)		Number of months Food Stamps used in 1976 xx. Actual number of months 99. NA
80 (5280)	189 (9289)		Number of major adults in family Only Head and Wife are counted in this variable. If one of them is severely limited physically or mentally, he is not counted here; hence an FU with both could be coded 1 here.
		36.6 <u>63.4</u> 100.0	1. One 2. Two
81 (5281)	190-194 (9290-9294)		<u>Head's labor part of farm income in 1976</u> 00000 None 99999 \$99,999 or more
			(All missing data were assigned.)
82 (5282)	195-199 (9295-9299)		Head's labor part of unincorporated business income in 1976 00000 None
			99999 \$99,999 or more (All missing data were assigned.)
83 (5283)	200-204 (9300-9304)		<u>Head's income from wages in 1976</u> 00000 None
			99999 \$99,999 or more (All missing data were assigned.)
84 (5284)	205 (9305)	99.1 0.3 <u>0.6</u> 100.0	Accuracy of V83 (Head's income from wages in 1976) O. Inap; no wages; no assignment 1. Minor assignment 2. Major assignment

Variable Number	Tape Location		Content
85 (5285)	206-210 (9306-9310)		Head's income from bonuses, overtime, commissions <u>in 1976</u>
			00000 None
			99999 \$99,999 or more
			(All missing data were assigned.)
86 (5286)	211-215 (9311-9315)		Head's income from professional practice or <u>trade in 1976</u>
			00000 None
			99999 \$99,999 or more
			(All missing data were assigned.)
87 (5287)	216-219 (9316-9319)		Head's labor part of roomers and boarders, farming or market gardening in 1976
			0000 None
			9999 \$9,999 or more
			(All missing data were assigned.)
88 (5288)	220 (9320)		Accuracy of V81 - V82, V85 - V87 (Head's labor income excluding wages in 1976
		99.6 0.2	0. Inap; no assignment 1. Minor assignment
		0.2 0.2 100.0	2. Major assignment
8 9	221-225		Wife's labor income in 1976
(5289)	(9321-9325)	63.2	00000 None
			99999 \$99,999 or more
			mean = 2041.8 (All missing data were assigned.)
90 (5290)	226 (9326)	99.3	Accuracy of V89 (Wife's labor income in 1976) 0. Inap; no assignment
		0.2 0.5 100.0	 Minor assignment Major assignment

Variable Number	Tape Location	Content
9 1	227-231	Head's asset part of farm income in 1976
(5291)	(9327-9331)	00000 None
		99999 \$99,999 or more
		(All missing data were assigned.)
92 (5292)	232-236 (9332-9336)	Head's/Wife's asset part of unincorporated business income in 1976
(,		00000 None
		99999 \$99,999 or more
		(All missing data were assigned.)
93 (5293)	237-240 (9337-9340)	Head's asset part of roomers and boarders, farming or market gardening in 1976
		0000 None
		9999 \$9,999 or more
		(All missing data were assigned.)
94	241-244	Head's alimony in 1976
(5294)	(9341-9344) 99.	7 0000 None
		9999 \$9,999 or more mean = 4.0370 (All missing data were assigned.)
95 (5295)	245-249 (9345-9349)	Head's income from rent, interest, dividend etc. in 1976
		00000 None
		99999 \$99,999 or more
		(All missing data were assigned.)
96 (5296)	250-254 (9350-9354)	Wife's income from assets excluding from he <u>unincorporated business in 1976</u>
		00000 None
		99999 \$99,999 or more
		(All missing data were assigned.)

Variable <u>Number</u> 97	Tape Location 255-259		<u>Content</u> Total taxable income of Head and Wife in 1976
(5297)	(9355-9359)	9.0	<u>(Sum of V's 81-83, 85-87, 89, 91-96)</u> 00000 None 99999 \$99,999 or more
98 (5298)	260 (9360)	98.6 0.6 <u>0.9</u> 100.1	Accuracy of V's 91-96 (Asset income of Head and wife in 1976) 0. Inap; no assignment 1. Minor assignment 2. Major assignment
99 (5299)	261-265 (9361-9365)		Contributions made to outside dependents <u>in 1976 (outside the FU)</u> (This is an out-transfer which could be deducted from income) 00000 None 99998 \$99,998 or more 99999 NA
100 (5300)	266 (9366)	0.2 26.7 30.4 15.9 14.4 7.1 3.1 1.1 0.7 0.4 99.0	Number of Head's dependents in 1976 0. None 1. One 2. TWO 3. Three 4. Four 5. Five 6. Six 7. Seven 8. Eight 9. Nine or more
101 (5301)	267-271 (9367-9371)		Total estimated Federal Income Taxes of Head and Wife in 1976 (This variable does not include the low income Tax Credit, V449. For a better estimate of taxes, subtract V449 from this variable.) 00000 None 99999 \$99,999 or more

Variable Number	Tape Location		Content
102 (5302)	272-273 (9372-9373)		Marginal tax rate for Head and Wife 1976 estimated Federal Income Taxes xx. Actual marginal tax rate
103 (5303)	274-278 (9374-9378)	97.1	Amount of ADC/AFDC for Head and Wife in 1976 00000 None 99999 \$99,999 or more mean = 76,970
104 (5304)	279 (9379)		<pre>mean = 76.970 (All missing data were assigned.) Accuracy of V103 (Amount of ADC/AFDC for Head and Wife in 1976)</pre>
		100.0 0.0 <u>0.0</u> 100.0	0. Inap; no assignment 1. Minor assignment 2. Major assignment
105 (5305)	280-284 (9380-9384)	98.6	Amount of other welfare payments of Head and Wife in 1976 00000 None 99999 \$9,999 or more
106 (5306)	285-289 (9385-9389)		<pre>mean = 19.463 (All missing data were assigned.) Amount of Social Security payments of Head and Wife in 1976</pre>
		78.7	00000 None 99999 \$99,999 or more mean = 660.10 (All missing data were assigned.)
107 (5307)	290-294 (9390-9394)	87.4	Amount of Head's other retirement, pensions and annuities in 1976 00000 None 99999 \$99,999 or more mean = 417.16 (All missing data were assigned.)

Variable <u>Number</u>	Tape Location		Content
108 (5308)	295-299 (9395-9399)		Amount of Head's unemployment pay (including strike benefits) in 1976
		92.6	00000 None
			99999 \$99,999 or more mean = 97.712 (All missing data were assigned.)
109	300-303		Amount of Head's workmen's compensation in 1976
(5309)	(9400-9403)	98.3	0000 None
			9999 \$9,999 or more mean = 22.969 (All missing data were assigned.)
110 (5310)	304-308 (9404-9408)	97.1	Amount of child support of Head and Wife in 1976 00000 None
			99999 \$99,999 or more mean = 49.433 (All missing data were assigned.)
111 (5311)	309-312 (9409-9412)		<u>Amount of help from relatives of Head in 1976</u> 0000 None
			9999 \$9,999 or more
			(All missing data were assigned.)
112 (5312)	313-316 (9413-9416)	97.3	Amount of supplemental security income of <u>Head and Wife in 1976</u> 0000 None
		97.5	
			9999 \$9,999 or more mean = 34.427 (All missing data were assigned.)
113	317-320 (9417-9420)		Amount of Head's other transfer income in 1976
(5313)	()11/-9120)		0000 None
			9999 \$9,999 or more
			(All missing data were assigned.)

Variable Number	Tape Location	Content
114	321-325	Amount of Wife'other transfer income in 1976
(5314)	(9421-9425)	(Excludes ADC/AFDC, other welfare, social security and supplemental security income. Includes child support if clearly received only before marriage to current Head.) 00000 None
		99999 \$99,999 or more
		(All missing data were assigned.)
115 (5315)	326 (9426)	Accuracy of V105-V114 (Transfer income of Head and Wife in 1976 excluding ADC/AFDC)
		99.2 0. Inap; no assignment 0.5 1. Minor assignment <u>0.3</u> 2. Major assignment 100.0
116 (5316)	327-331 (9427-9431)	Total transfer income of Head and Wife in 1976 (sum V103, V105-V114)
		52.7 00000 None
		99999 \$99,999 or more mean = 1537.7
117	332-335	Annual work hours of all others in FU in 1976
(5317)	(9432-9435)	0000 None
		9999 \$9,999 or more
		(All missing data were assigned.)
118 (5318)	336-340 (9436-9440)	Total taxable income of all others in FU in 1976 00000 None
		99999 \$99,999 or more
		(All missing data were assigned.)
119 (5319)	341 (9441)	Accuracy of V118 (Total taxable income of all others in FU in 1976)
		97.4 0. Inap; no assignment 0.7 1. Minor assignment <u>2.0</u> 2. Major assignment 100.1

Variable Number	Tape Location		<u>Content</u>
120 (5320)	342 (9442)		Bracketed amount of asset income of all others in FU in 1976
			(The actual amount is included in V118)
		98.8 0.6 0.1 0.2 0.1 0.1 0.1 0.0 0.0	<pre>0. Inap: none 1. \$ 1 - 499 2. 500- 999 3. 1,000-1,999 4. 2,000-2,999 5. 3,000-4,999 6. 5,000-7,499 7. 7,500-9,999 8. 10,000 or more</pre>
		0.0	9. NA (includes assigned amounts)
121 (5321)	343-347 (9443-9447)		Total estimated Federal Income Taxes of all others in FU in 1976 00000 None
			99999 \$99,999 or more
122 (5322)	348-352 (9448-9452)		Amount of ADC/AFDC of all others in FU in 1976 00000 None
			99999 \$99,999 or more
			(All missing data were assigned.)
123 (5323)	353-357 (9453-9457)		Amount of other welfare of all others in FU in 1976
			00000 None
			99999 \$99,999 or more
			(All missing data were assigned.)
124 (5324)	358-362 (9458-9462)		Amount of social security of all others in FU in 1976
			00000 None
			99999 \$99,999 or more
			(All missing data were assigned.)

Variable <u>Number</u>	Tape Location	Content
125 (5325)	363-367 (9463-9467)	Amount of other retirement, pensions and annuities of all others in FU in 1976
		00000 None
		99999 \$99,999 or more
		(All missing data were assigned.)
126 (5326)	368-372 (9468-9472)	Amount of unemployment compensation of all others in FU in 1976
		00000 None
		99999 \$99,999 or more
		(All missing data were assigned.)
127 (5327)	373-376 (9473-9476)	Amount of workmen's compensation of all others in FU in 1976
		0000 None
		9999 \$9,999 or more
		(All missing data were assigned.)
128 (5328)	377-381 (9477-9481)	Amount of child support of all others in FU in 1976
		00000 None
		99999 \$99,999 or more
		(All missing data were assigned.)
129 (5329)	382-386 (9482-9486)	Amount of supplemental security income of all others in FU in 1976
		00000 None
		99999 \$99,999 or more
		(All missing data were assigned.)

Variable <u>Number</u>	Tape Location		Content
130 (5330)	387-390 (9487-9490)		Amount of help from relatives of all others <u>in FU in 1976</u> 0000 None
			9999 \$9,999 or more (All missing data were assigned.)
131 (5331)	391-394 (9491-9494)		Amount of other transfer income of all others in FU in 1976
			0000 None
			9999 \$9,999 or more
			(All missing data were assigned.)
132	395-399		Total transfer income of all others in FU in 1976
(5332)	(9495-9499)	94.1	00000 None
			99999 \$99,999 or more mean = 151.04
133 (5333)	400 (9500)		Accuracy of V132 (Total transfer income of all <u>others in FU in 1976)</u>
		99.3 0.2 <u>0.5</u> 100.0	0. Inap; no assignment 1. Minor assignment 2. Major assignment
134 (5334)	401 (9501)	75.9 15.7 5.8 1.9 0.5 0.2 0.0 0.0 0.0 0.0 0.0 100.0	Number of income receivers in FU other than <u>Head and Wife in 1976</u> 0. None 1. One 2. Two 3. Three 4. Four 5. Five 6. Six 7. Seven 8. Eight 9. Nine or more

Таре
Location
402
(9502)

	Content
	Number of labor income receivers in FU other than Head and Wife in 1976
79.6	0. None
13.4	1. One
4.7	2. Two
1.7	3. Three
0.4	4. Four
0.2	5. Five
0.0	6. Six
0.0	7. Seven
0.0	8. Eight
0.0	9. Nine or more
100.0	

Variable <u>Number</u>	Tape Location	Content
136 (5336)	403-406 (9503-9506)	1968 Interview Number
137 (5337)	407-410 (9507-9510)	1969 Interview Number
138 (5338)	411-414 (9511-9514)	1970 Interview Number
139 (5339)	415-418 (9515-9518)	1971 Interview Number
140 (5340)	419-422 (9519-9522)	1972 Interview Number
141 (5341)	423-436 (9523-9526)	<u>1973 Interview Number</u>
142 (5342)	427-430 (9527-9530)	1974 Interview Number
143 (5343)	431-434 (9531-9534)	1975 Interview Number
144 (5344)	435-438 (9535-9538)	1976 Interview Number
145 (5345)	439-447 (9539-9547)	 Interviewer's Social Security Number xxxxxxxx Actual number 000000000 mail interview
146 (5346)	448-449 (9548-9549)	3. Interviewer's Interview Number xx. Actual number 98. 98 or more 99. NA; DK 00. Mail interview

Variable <u>Number</u>	Tape Location		Content
147 (5347)	450 (9550)	0.1 14.2 38.2 19.8 10.7 8.9 6.5 1.2 0.4 100.0	4. <u>Date of Interview</u> March 1 - March 14 March 15 - March 28 March 29 - April 18 April 19 - May 2 May 3 - May 16 May 17 - May 30 May 31 - June 30 July 1 and after NA; DK
148 (5348)	451-453 (9551-9553)		 Length of Interview xxx. Actual number of minutes 999. NA; mail interview
149 (5349)	454-455 (9554-9555)		<u>Number in FU</u> xx. Actual number of persons in FU
150 (5350)	456-457 (9556-9557)		<u>Age of Head</u> xx. Actual age of Head 99. NA
151 (5351)	458 (9558)	75.3 24.7 100.0	Sex of Head 1. Male 2. Female
152 (5352)	459-460 (9559-9560)		Age of Wife or permanent friend xx. Actual age of wife 98. 98 years of age of older 99. NA; DK 00. Inap; no wife in FU; V151=2

Variable Number	Tape Location		Cont	ent	
153	461-462		Numbe	er of	children in FU Aged 0-17
(5353)	(9561-9562)		xx.	Actua	l number of children
			00.	None	
154	463-464		Age	of yo	ungest child
(5354)	(9563-9564)		01.	23 m	onths or under
			00.	Inap;	no children in FU; V153=00
155 (5355)	465 (9565)		Al.		dren under 25 in FU during 976 or 1977?
		49.6		1.	Children under 25 in FU during 1976 or 1977
		50.4 100.0		5.	No children under 25 in FU during 1976 or 1977
156 (5356)	466 (9566)		A2.		any of the children stop going to ool in 1976 or 1977?
		4.6		1.	Yes
		44.4		5.	No
		0.6		9.	NA; DK
		<u>50.4</u> 100.0		0.	Inap; no children under 25; V155=5
157 (5357)	467 (9567)		В1.		there public transportation within ing distance of here?
		52.8		1.	Yes
		46.6		5.	No
		0.6		9.	NA; DK
158 (5358)	468 (9568)		B2.		it good enough so that a person could it to get to work?
		37.4		1.	Yes ; "I don't use it but good enough for others;" very good; good
		6.4		3.	Pro-con: Yes for some areas or types of work but not for others; "I couldn't use it but good enough for others;" fair
		6.9		5.	No
		2.1		9.	NA; DK "I don't use it"
		47.2		0.	Inap; no public transportation; V157=5,9

Variable Number	Tape Location		<u>Content</u>
159 (5359)	469 (9569)		B3. Do you or anyone else in the family here own a car or truck?
		85.7	1. Yes
		14.3	5. No
		0.0 100.0	9. NA; DK
160 (5360)	470 (9570)		B4. How many cars and trucks do you (and your family living here) own?
		$ \begin{array}{r} 40.4\\ 34.7\\ 7.2\\ 2.0\\ 0.8\\ 0.2\\ 0.1\\ 0.0\\ 0.2\\ \underline{14.3}\\ 99.9 \end{array} $	 One Two Three Four Five Six Seven Eight or more NA; DK INAP; own no cars or trucks; V159=5,5
161 (5361)	471-475 (9571-9575)		B5. During the last year how many miles did you and your family drive in (your car/ all of your cars)? 99998. 99,998 miles or more 99999. NA; DK 00000. Inap; none; family does not own car or truck; V159=5,9
162 (5362)	476 (9576)	2.3 4.5 8.5 18.3 22.9 21.0 10.9 9.8 1.7 0.1 100.0	Cl. How many rooms do you have here for your family (not counting bathrooms)? One room Two Three Four Five Six Seven Eight or more NA; DK None; R shares room

Variable Number	Tape Location		Content
163 (5363)	477 (9577)		C2. Do you live in a one-family house, a two- family house, an apartment, or what?
		67.1 7.0 19.0 5.1	 One-family Two-family; duplex Apartment; project Mobile home; trailer
		1.7	7. Other
		0.2	9. NA; DK
164 (5364)	478 (9578)		C3. Do you own this (home/apartment), pay rent, or what?
		59.5	 Owns or is buying house or trailer (fully or jointly)
		35.2	5. Pays rent
		<u>5.3</u> 100.0	8. Neither owns nor rents
165	479		C18. How is that? (Neither owns nor rents)
(5365)	(9579)	0.0 0.4 1.1	 Servant; housekeeper Farm laborer; ranch laborer Other persons for whom housing is part of compensation (janitors, gardeners, nurses, tutors, etc.)
		3.1	 4. Persons for whom housing is a gift; paid by someone outside of FU; owned by relatives; pay no rent or only pay taxes.
		0.0	5. Sold own home, but still living there
		0.0	Living in house which will inherit; estate in process
		0.1	7. Living in temporary quarters (garage, shed, etc.) while home is under con- struction or until new apartment is
		0.5	found. 8. Other
		0.1 94.7	9. NA; DK 0. Inap; owns or rents; V164=1, 5
		100.0	0. Inap; owns or rents; V164=1, 5
166 (5366)	480 (9580)		C22. Have you (HEAD) moved since the spring of 1976?
		23.3	1. Yes
		76.6	5. No
		0.1 100.0	9. NA; DK

Variable <u>Number</u>	Tape Location	Content
167 (5367)	$\begin{array}{c} 481-482\\(9581-9582)&1.9\\2.4\\2.1\\2.1\\1.7\\1.5\\2.1\\1.7\\1.5\\2.1\\1.9\\1.7\\1.8\\1.7\\0.3\\\underline{76.7}\\99.8\end{array}$	<pre>C23. What month was that? (most recent move) O1. January O2. February O3. March O4. April O5. May O6. June O7. July O8. August O9. September 10. October 11. November 12. December 99. NA O0. Inap; did not move; V166=5, 9</pre>
168 (5368)	483 (9583) 2.8	<u>C24. Why did you move?</u> 1. Purposive productive reasons: to-take another job; transfer; stopped
	0.9	going to school 2. To get nearer to work
	3.6	 Purposive consumptive reasonsexpansion of housing: more space; better house
	1.2	 Purposive consumptive reasons contraction of housing: less space; less rent
	4.6	5. Purposive consumptiveother house- related: want to own home; got married
	0.9	6. Purposive consumptiveneighborhood- related: better neighborhood
	4.2	7. Response to outside events (involuntary reasons): DU coming down; being evicted; armed services, etc.; health reasons; divorce; retiring because of health
	4.6	8. Ambiguous or mixed reasons: to save money; all my old neighbors moved away; retiring; (NA why)
	0.4	9. NA; DK
	76.7 99.9	

				92	
Variable <u>Number</u>	Tape Location		Conte	ent_	
169 (5369)	484 (9584)		C25.	-	ou think you might move in the next le of years?
		37.3		1.	Yes; might, hope to
		59.8		5.	No
		2.8		8.	DK
		0.1 100.0		9.	NA
170 (5370)	485 (9585)		C26.	prob	d you say you definitely will move, ably will move, or are you more rtain?
		17.1			Definitely
		13.1 6.8			Probably More uncertain
		0.2			NA
		<u>62.7</u> 99.9			Inap; does not plan to move; DK whether might move; V169=5,8,9
171 (5371)	486 (9586)		<u>C27.</u>	Why	might you move?
(3372)		6.2		1.	Purposive productive reasons: to take another job; transfer; stopped going to school
		1.1		2.	To get nearer to work
		6.2		3.	Purposive consumptive reasonsexpansion of housing: more space; better house
		2.5		4.	Purposive consumptive reasons contraction of housing: less space; less rent
		8.5		5.	Purposive consumptiveother house- related: want to own home; got married
		2.2		6.	Purposive consumptiveneighborhood- related: better neighborhood
		3.2		7.	Response to outside events (involuntary reasons): DU coming down; being evicted; armed services, etc.; health reasons; divorce; retiring because of health
		6.7		8.	Ambiguous or mixed reasons: to save money; all my old neighbors moved away; retiring; (NA why)
		0.6		9.	NA; DK
		<u>62.8</u> 100.0		0.	Inap; does not plan to move; DK whether might move; V168=5,8,9

Variable <u>Number</u>	Tape Location		Cont	ent	
172	487		<u>C28.</u>	Why	might you move?
(5372)	(9587)	0.5		1.	Purposive productive reasons: to take another job; transfer; stopped going to school
		0.0		2.	To get nearer to work
		0.2		3.	Purposive consumptive reasonsexpansion of housing: more space; better house
		0.1		4.	Purposive consumptive reasons contraction of housing: less space; less rent
		0.4		5.	Purposive consumptiveother house- related: want to own home; got married
		0.2		б.	Purposive consumptiveneighborhood- related: better neighborhood
		0.6		7.	Response to outside events (involuntary reasons): DU coming down; being evicted; armed services, etc.; health reasons; divorce; retiring because of health
		0.7		8.	Ambiguous or mixed reasons: to save money; all my old neighbors moved away; retiring; (NA why)
		0.2		9.	NA; DK
		<u>97.2</u> 100.1		0.	Inap; does not plan to move; thinks might move; V169=1,5,9.
173 (5373)	488 (9588)		D1.	are	ould like to know about what you do you (HEAD) working now, looking for , retired, a student, (a housewife), hat?
		70.8		1. V	Working now
		0.7		2.	Only <u>temporarily</u> laid off
		3.5		3. 3	Looking for work, unemployed
		14.6		4. 1	Retired, permanently disabled
		3.8		5. 1	Permanently disabled
		ΕO		C I	Neugouri fo

5.0 6. Housewife

7. Student

8. Other

0.2

1.4

Variable <u>Number</u>	Tape Location	Cont	ent_	
174	489-490	<u>D2</u> .	What	is your main occupation?
(5374)	(9589-9590)		PROF	ESSIONAL, TECHNICAL AND KINDRED WORKERS
	C).5	10.	<u>Physicians</u> (medical & osteopathic), <u>Dentists</u>
	().9	11.	Other Medical and Paramedical; chiropractors, optometrists, pharmacists, veterinarians, nurses, therapists, healers, dieticians (except medical and dental technicians, see 16)
	:	1.1	12.	Accountants and Auditors
	2	2.0	13.	Teachers, Primary and Secondary Schools (including NA type)
	(0.9	14.	<u>Teachers, College; Social Scientists;</u> Librarians; Archivists
2.4		2.4	15.	Architects; Chemists; Engineers; Physical and Biological Scientists
		2.2	16.	<u>Technicians:</u> Airplane pilots and navi- gators, designers, draftsmen, foresters and conservationists, embalmers, pho- tographers, radio operators, surveyors, technicians (medical, dental, testing, n.e.c.)
		1.3	17.	<u>Public Advisors</u> : Clergymen, editors and reporters, farm and home manage- ment advisors, personnel and labor re- lations workers, public relations per- sons, publicity workers, religious, social and welfare workers
		0.6	18.	Judges; Lawyers
		0.8	19.	Professional, technical and kindred workers <u>not listed above</u>
				GERS, OFFICIALS AND PROPRIETORS CEPT FARM)
		8.6	20.	Not self-employed
		3.6	31.	<u>Self-employed</u> (unincorporated businesses)
			CLERICAL AND KINDRED WORKERS	
		1.2	40.	Secretaries, stenographers, typists
		5.3	41.	Other Clerical Workers: agents (n.e.c.) library assistants and attendants, bank tellers, cashiers, bill collectors, ticket, station and express agents, etc., receptionists

Variable Number	Tape Location		Content	
174	489-490		SALI	ES WORKERS
(5374) (continue	(9589-9590) ed)	3.5	45.	Retail store salesmen and sales clerks, newsboys, hucksters, peddlers, travel- ling salemen, advertising agents and salesmen, insurance agents, brokers, and salesmen, etc.
			CRAI	TSMEN, FOREMEN, AND KINDRED WORKERS
		2.1	50.	Foremen, n.e.c.
		10.8	51.	Other craftsmen and kindred workers
.9		.9	52.	Government protective service workers; firemen, police, marshals, and constables
			OPER	RATIVES AND KINDRED WORKERS
		2.8	61.	Transport equipment operatives
		8.0	62.	Operatives, except transport
			LABO	DRERS
		2.6	70.	Unskilled laborersnonfarm
		0.8	71.	Farm laborers and foremen
			SER	VICE WORKERS
		0.3	73.	Private household workers
		5.1	75.	Other service workers: barbers, beau- ticians, manicurists, bartenders, boarding and lodging housekeepers, counter and fountain workers, house- keepers and stewards, waiters, cooks, midwives, practical nurses, babysitters attendants in physicians' and dentists' offices
				NOTE : For government protective service workers (firemen, police, etc.) see code 52.
			FAR	MERS AND FARM MANAGERS
		1.7	80.	Farmers (owners and tenants) and managers (except code 71)
			MIS	CELLANEOUS GROUPS
		1.2	55	. Members of armed forces
		0.4	99.	NA; DK
	_ 1	28.4	00.	Inap; unemployed, retired, permanently disabled, housewife, student; V173=3-8.

Variable Number	Tape Location	Cont	tent
175	491-492	D4.	What kind of business is that in?
(5375)	(9591-9592)		Agriculture, Forestry and Fishing
	3.0		11.
			Mining and Extraction
	0.7		21.
			Manufacturing Durables
	2.4		30. metal industries
	3.9		31. machinery, including electrical
	3.5		 motor vehicles and other transporta- tion equipment
	2.8		33. other durables
	0.1		34. durables, NA what
			Manufacturing Nondurables
	1.6		40. food and kindred products
	0.1		41. tobacco manufacturing
	1.1		42. textile mill products, apparel and other fabricated textile products, shoes
	0.5		43. paper and allied products
	2.0		44. chemical and allied products, petroleum and coal products, rubber and miscel- laneous plastic products
	0.1		45. other nondurables
	0.0		46. nondurables, NA what
	0.3		49. manufacturing, NA whether durable or nondurable
			Construction
	5.6		51.
	3.0		Transportation 55.
	1.2		Communication 56.
	1.2		
	1.4		Other Public Utilities 57.
	8.1		<u>Retail Trade</u> 61.
	2.1		<u>Wholesale Trade</u> 62.
	0.4		<u>Trade, NA whether wholesale or retail</u> 69.
	3.1		<u>Finance, Insurance, and Real Estate</u> 71.
	1.5		<u>Repair Service</u> 81.

Variable <u>Number</u>	Tape Location		ontent	
175 (5375) (contin	491-492 (9591-9592) ued)	1.3	Business Service 82. Personal Servic 83.	
		1.6 0.6		eation and Related Services
		1.0	<u>Printing, Publi</u> 85.	shing and Allied Services
		3.7	Medical and Den <u>whether public</u> 86.	tal and Health Services, or private
		5.0	Educational Ser <u>private</u> 87.	vices, whether public or
		2.7		d Related Services other educational
		0.6	Armed Services 91.	
				er than medical or educa- ; NA whether other
		5.8	92.	
		$\begin{array}{r} 0.8 \\ \underline{28.4} \\ 100.0 \end{array}$		ployed; retired; permanently housewife, student; V173=3-8
176 (5376)	493 (9593)		5. Do you work for or what?	someone else, yourself,
		61.3	1. Someone els	se
		1.4	2. Both someor	e else and self
		8.8	3. Self only	
			9. NA; DK	
		<u>28.4</u> 99.9	-	loyed; permanently disabled, pusewife, student; V173=3-8

Variable Number	Tape Location		Content	
177 (5377)	494 (9594)		D6.	Do you work for the Federal, state or local government?
		12.7		1. Yes
		48.5		5. No
		0.1 <u>38.7</u> 100.0		 9. NA; DK 0. Inap; unemployed; permanently disabled, retired, housewife, student; does not work for someone else only; V173=3-8 or V176=2-9
178 (5378)	495 (9595)		D7.	How often does a supervisor check up on your work? IS it several times a day, once a day, once a week, every few weeks, or less often than that?
		13.8		1. Several times/day
		13.3		2. Once a day
		9.0		3. Once a week
		4.9 12.3		4. Every few weeks 5. Less often
		6.6		6. R does not have supervisor
		1.4 <u>38.7</u> 100.0		 NA; DK Inap; unemployed; permanently disabled, retired, housewife, student; does not work for someone else only; V173=3-8 or V176=2-9
179 (5379)	496 (9596)		D8.	Do you supervise the work of other employees, or tell them what work to do?
		28.3		1. Yes
		32.9		5. No
		0.1 <u>38.7</u> 100.0		 9. NA; DK 0. Inap; unemployed; permanently disabled, retired, housewife, student; does not work for someone else only; V173=3-8 or V176=2-9

Variable <u>Number</u> 180 (5380)	Tape <u>Location</u> 497-498 (9597-9598)	<u>Content</u> <u>D9. About how many people do you supervise?</u> xx. Actual number of people 98. Ninety-eight people or more 99. NA; DK 00. Inap; unemployed, permanently disabled, retired, housewife, student; does not work for someone else only; does not supervise other employees; V173=3-8 or
181 (5381)	499 (9599) 13.2 14.7 0.4 <u>71.7</u> 100.0	<pre>V176=2-9 or V179=5-9 D10. D0 you have any say about their pay or promotion? 1. Yes 5. No 9. NA; DK 0. Inap; unemployed; permanently disabled, retired, housewife, student; does not work for someone else only; does not supervise other employees; V173=3-8 or V176=2-9 or V179=5-9</pre>
182 (5382)	500 (9600) 18.4 42.6 0.3 <u>38.7</u> 100.0	<pre>D11. Is your current job covered by a union</pre>

183 (5383)	501		D12. Do	you belong to that labor union?
	(9601)	16.5	1.	Yes
		1.9	5.	No
		0.0	9.	NA; DK
		81.6 100.0	0.	Inap; unemployed; permanently disabled, retired, housewife, student; does not work for someone else only; current job not covered by union contract; V173=3-8 or V176=2-9 or V182=5-9

V176=2-9

Variable Number	Tape Location	Cor	ntent
184 (5384)	503-504 (9602-9604)	D13	B. How long have you worked for your present employer?
			001. One month or less xxx. Actual number of months 998. 998 months or more
			999. NA; DK 000. Inap; unemployed; permanently dis- abled, retired, housewife, student; does not work for someone else only; V173=3-8 or V176=2-9
185 (5385)	505 (9605)	D14	4. When you work for others, do you work for the Federal, state or local government?
		0.2	1. Yes
		1.1	5. No
		0.0 <u>98.6</u> 99.9	9. NA; DK 0. Inap; unemployed, permanently disabled, retired, housewife, student; does not work for both someone else and self; V173=3-8 or V176=1,3,9
186 (5386)	506 (9606)	D15	How often does a supervisor check up on your work? Is it several times a day, once a day, once a week, every few weeks, or less often than that?
		0.3	1. Several times/day
		0.2	2. Once a day
		0.1	3. Once a week
		0.1	4. Every few weeks
		0.2	5. Less often
		0.6	6. R does not have supervisor
		0.0	9. NA; DK
		<u>98.6</u> 00.1	0. Inap; unemployed; permanently disabled, retired, housewife, student; does not work for both someone else and self; V173=3-8 or V176=1,3,9

Variable Number	Tape Location	<u>Content</u>
187 (5387)	507 (9607)	D16. When you work for others, do you supervise the work of other employees, or tell them what to do?
	1	1. Yes
	0	5. No
	<u>98</u> 100	 9. NA; DK 0. Inap; unemployed, permanently disabled, retired, housewife, student; works for self only; V173=3-8 or V176=1,3,9
188 (5388)	508-509 (9608-9609)	D17. About how many people do you supervise? 98. Ninety-eight people or more
		99. NA; DK 00. Inap; unemployed, permanently disabled retired, housewife, student; works for self only or for others only; does not supervise others; V173=3-8 or V176=1,3 or V187=5,9
189 (5389)	510 (9610)	D18. Do you have any say about their pay or promotion?
	0	1. Yes
	0	5. No
	0 _99 100	
190 (5390)	511 (9611)	D19. Is your current job covered by a union contract?
	0	1. Yes
	0	5. No
	0	9. NA; DK
	<u>98</u> 100	

Variable Number	Tape Location	<u>Content</u>
191 (5391)	512 (9612) 0.2 0.1 <u>99.8</u> 100.1	D20. Do you belong to that labor union? 1. Yes 5. No 9. NA; DK 0. Inap; unemployed, permanently disabled, retired, housewife, student; works for works for
192 (5392)	513-515 (9613-9615)	<pre>self only or works for others only; job not covered by union contract; V173=3-8 or V176=1,3,9 or V190=5,9 D21. How long have you worked for your present employer?</pre>
		<pre>001. One month or less xxx. Actual number of months 998. 998 months or more 999. NA; DK 000. Inap; unemployed; permanently disabled, retired, housewife, student; V173=3-8 or V176=1,3,9</pre>
193 (5393)	516 (9616) 0.6 0.7 0.1 <u>98.6</u> 100.0	D22. When you work for yourself, do you employ other people? 1. Yes 5. No 9. NA; DK 0. Inap; unemployed, permanently disabled, retired, housewife, student; works for self only or for others only; V173=3-8 or V176=1,3,9
194 (5394)	517-518 (9617-9618)	D23. How many? xx. Actual number of persons 98. Ninety-eight persons or more 99. NA; DK 00. Inap; unemployed, permanently disabled, retired, housewife, student; works for self only or for others only; V173=3-8 or V176=1,3,9 or V193=5,9

Variable Number	Tape Location	Content
195	519	D24. Do you employ other people?
(5395)	(9619) 5.6	1. Yes
	3.1	5. No
	0.0	0 N7. DV
	$\begin{array}{r} 0.0\\ \underline{91.2}\\ 100.0 \end{array}$	9. NA; DK 0. Inap; unemployed, permanently disabled, retired, housewife, student; does not work for self only; V173=3-8 or V176= 1,299
196	520-521	D25. How many?
(5396)	(9620-9621)	98. Ninety-eight people or more
		99. NA; DK 00. Inap; unemployed, permanently disabled, retired, housewife, student; does not work for self only; does not employ others; V173=3-8 or V176=1,2,9 or V195=5,9
197 (5397)	522-524 (9622-9624)	D26. How long have you had your present position? 001. One month or less xxx. Actual number of months 998. 998 months or more
		999. NA; DK 000. Inap; unemployed; permanently disabled, retired, housewife, student; V173=3-8
198	525-526	D27. What month did you start this job?
(5398)	(9625-9626) 2.4 1.8 2.1 1.3 1.0 1.0 0.8 1.4 1.7 1.1 1.0 0.9 0.2	<pre>01. January 02. February 03. March 04. April 05. May 06. June 07. July 08. August 09. September 10. October 11. November 12. December</pre>

99. NA; DK

0.3

83.2

- 00. Inap; unemployed, permanently disabled, retired, housewife, student; has had job for one year or more; V173=3-8 or V197= 012-999.

Variable <u>Number</u>	Tape Location		Conte	nt	
199 (5399)	527 (9627)		D28.	did	t happened to the job you had before the company fold, were you laid off, what?
		0.9		1.	Company folded/changed hands/moved out of town; employer died/went out of business
		0.0		2.	Strike; lockout
		2.4		3.	Laid off; fired
		б.4		4.	Quit; resigned; retired; pregnant; needed more money; just wanted a change in jobs; was self-employed before; still has pre- vious job (in addition to the job in D2)
		1.4		5.	First full-time or permanent job HEAD ever had; wasn't working before this
		3.2		б.	Promotion
		1.1		7.	Other(including drafted into service or any mention of service)
		0.6		8.	Job was completed; seasonal work; was a temporary job
		0.6		9.	NA; DK
		<u>83.2</u> 96.6		0.	Inap; unemployed; permanently disabled, retired, housewife, student; has had job for one year or more; V173=3-8 or V197=012-999
200 (5400)	528 (9628)		D29.	is	the whole, would you say your present job better or worse than the one you had

	before?
11.9	1. Better
1.6	3. Same; pro-con
1.4	5. Worse
0.4 <u>84.6</u> 99.9	9. NA; DK 0. Inap; first job; been on job more than one year; unemployed; permanently dis- abled, retired, housewife, student; V173=3-8 or V197=012-999 or V199=5

Variable Number	Tape Location		Conte	nt_	
201	529		D30.	Why	is it (better/worse)?
(5401)	(9629)	4.7		1.	Better/worse pay
		1.0		2.	More/less steady work; more/less work hours
		0.9		3.	Better/worse opportunity for advance- ment; any mention of training program
		0.3		4.	Better/worse pension or social security program; any mention of fringe benefits, vacations
		1.5		5.	More/less closely related to my field/ area/skill; the type of thing I like to do
		3.1		6.	More/less pleasant working conditions
		0.2		7.	Better/worse than armed services (or any mention thereof)
		1.6		8.	Other
		0.6		9.	NA; DK
	-	86.2 99.1		0.	<pre>Inap; present job is same as previous job; unemployed; permanently disabled, retired, housewife, student; first job; been on job more than one year; V173= 3-8 or V197=012-999 or V199=5 or V200=3</pre>

202 (5402)	530 (9630)		D31.	Does your present job pay more than the one you had before?
		9.3		1. Yes
		5.6		5. No, same or less
		0.5 <u>84.6</u> 100.0		 NA; DK Inap; first job; been on job more than one year; unemployed; permanently dis- abled, retired, housewife, student; V173=3-8 or V197=012-999 or V199=5

Variable Number	Tape Location		Conte	ent
203 (5403)	531 (9631)		D32.	Did you miss any work in 1976 because some- one else in the family was sick?
		8.2		1. Yes
		63.3		5. No
		0.0 <u>28.4</u> 99.9		 9. NA; DK 0. Inap; unemployed; permanently disabled, retired, housewife, student; V173=3-8
	532		D33.	Was that your wife, a child, or who?
(2524)	(9632)	3.3		1. Wife/friend
		2.9		2. Child or children
		1.8		7. Other
		0.2 <u>91.9</u> 100.1		9. NA; DK 0. Inap; missed no work; unemployed; permanently disabled, retired, house- wife, student; V173=3-8 or V203=5,9
205 (5405)	533-534 (9633 -9634)		<u>D34.</u>	How much work did you miss? 01. One week or less
				<pre>99. NA; DK 00. Inap; none; unemployed; permanently disabled, retired, housewife, student; V173=3-8 or V203=5,9</pre>
206 (5406)	535 (9635)		D35.	Did you miss any work in 1976 because you were sick?
		33.2		1. Yes
		38.4		5. No
		<u>28.4</u> 100.0		9. NA; DK 0. Inap; unemployed; permanently disabled, retired, housewife, student; V173=3-8
207	536-537		<u>D36.</u>	How much work did you miss?
(5407)	(9636-9637)			01. One week or less
				<pre>99. NA; DK 00. Inap; none; unemployed; permanently disabled, retired, housewife, student; V173=3-8 or V206=5,9</pre>

Variable <u>Number</u>	Tape Location		Conte	nt
208 (5408)	538-539 (9638-9639)		D37.	How many weeks of paid vacation do you get each year?
				01. One week or less
				99. NA; DK 00. Inap; none; unemployed; permanently disabled, retired, housewife, student; V173=3-8
209	540		<u>D38.</u>	Did you take any vacation during 1976?
(5409)	(9640)	54.9		1. Yes
		16.6		5. No
				9. NA; DK
		<u>28.4</u> 99.9		 Inap; unemployed; permanently disabled, retired, housewife, student; V173=308
210 (5410)	541-542 (9641-9642)		<u>D39.</u>	How much vacation did you take? 01. One week or less
				<pre>99. NA; DK 00. Inap; none; unemployed; permanently disabled, retired, housewife, student; V173=3-8 or V209=5,9</pre>
211 (5411)	543 (9643)		D40.	Did you miss any work in 1976 because you were on strike?
		1.9		1. Yes
		69.6		5. No
		<u>28.4</u> 99.9		 NA; DK Inap; unemployed; permanently disabled, retired, housewife, student; V173=3-8
212	544-545		<u>D41.</u>	How much work did you miss?
(5412)	(9644-9645)			01. One week or less
				99. NA; DK 00. Inap; none, unemployed; permanently disabled, retired, housewife, student; V173-3-8 or V211-5 9

V173=3-8 or V211=5,9

107

Variable <u>Number</u>	Tape Location		Conte	ent_
213 (5413)	546 (9646)	11.1 60.4 0.0	D42.	Did you miss any work in 1976 because you were unemployed or temporarily laid off? 1. Yes 5. No 9. NA; DK
214 (5414)	547-548 (9647-9648)	28.4 99.9	<u>D43.</u>	 Inap; unemployed; retired, permanently disabled; V173=3-8 How much work did you miss? One week or less 99. NA; DK O0. Inap; none; unemployed; retired, permanently disabled, housewife, student; V173=3-8 or V213-5,9
215 (5415)	549 (9649)	7.9 1.5 1.5 0.3 <u>88.9</u> 100.1	D44.	<pre>Were those weeks of unemployment all in one stretch, in two periods, or more than two? 1. All in one stretch 3. Two periods 5. More than two 9. NA; DK 0. Inap; unemployed; retired, permanently disabled, housewife, student; was not unemployed or temporarily laid off; V173=3-8 or V213-5,9</pre>
216 (5416)	550 (9650)	$\begin{array}{c} 0.4 \\ 0.2 \\ 0.1 \\ 0.1 \\ 0.0 \\ 0.2 \\ 0.4 \\ \underline{98.5} \\ 99.9 \end{array}$	<u>D45.</u>	<pre>How many periods was that? 3. Three 4. Four 5. Five 6. Six 7. Seven 8. Eight or more 9. NA; DK 0. Inap; unemployed; retired, permanently disabled, housewife, student; was not unemployed or temporarily laid off;</pre>

0. Inap; unemployed; retired, permanently disabled, housewife, student; was not unemployed or temporarily laid off; V173=3-8 or V213=5,9 or V215=1,3,9

Variable <u>Number</u>	Tape Location	<u>Content</u>
217 (5417)	551-552 (9651-9652)	D46. Then, how many weeks did you actually work on your main job in 1976?
		01. One week or less
		<pre>99. NA; DK 00. Inap; none; unemployed; retired, permanently disabled, housewife, student; V173=3-8</pre>
218 (5418)	553-554 (9653-9654)	D47. And, on the average, how many <u>hours a</u> week did you work on your main job last year?
		01. One hour or less
		98. 98 hours or more
		<pre>99. NA; DK 00. Inap; none; unemployed; retired, permanently disabled, housewife, student; V173=3-8 or V217=00</pre>

219 (5419)	555 (9655)	D4		d you work any overtime which isn't cluded in that?
		18.7	1.	Yes
		52.2	5.	No
		0.1 <u>28.9</u> 99.9	9. 0.	NA; DK Inap; unemployed; retired, permanently disabled, housewife, student; V173=3-8 or V217=00

220	556		D50. Are	you salaried, paid by the hour, or what?
(5420)	(9656)	30.7	1.	Salaried
		30.1	3.	Paid by hour
		10.7	7.	Other
		0.1 <u>28.5</u> 100.1	9. 0.	NA; DK Inap; unemployed; retired, permanently disabled, housewife, student; V173=3-8

Variable Number	Tape Location		Conte	nt
221	557-559		D51.	How much is your salary?
(5421)	(9657-9659)			998. \$9.98 or more per hour
		0.4 69.3		<pre>999. NA; DK 000. Inap; is not salaried; unemployed; retired, permanently disabled, house- wife, student; V173=3-8 or V220=3,7,9 mean = 212.97</pre>
222 (5422)	560 (9660)		D52.	If you were to work more hours than usual during some week, would you get paid for those extra hours of work?
		8.8		1. Yes
		21.6		5. No
	-	0.3 <u>69.3</u> 100.0		 9. NA; DK 0. Inap; unemployed; retired, permanently disabled, housewife, student; is not salaried; V173=3-8 or V220=3,7,9
223 (5423)	561-563 (9661-9663)		D53.	About how much would you make per hour for that overtime?
				998. \$9.98 or more per hour
				<pre>999. NA; DK 000. Inap; would not get paid; is not salaried; unemployed; retired, permanently disabled, housewife, student; V173=3-8 or V220=3,7,9 or v222=5,9</pre>
224 (5424)	564-566 (9644-9666)		D54.	What is your hourly wage rate for your regular work time? 998. \$9.98 or more per hour
		0.1 69.9		<pre>998. \$9.98 of more per nour 999. NA; DK 000. Inap; is not paid an hourly wage; unemployed; retired, permanently disabled, housewife, student; V173=3-8 or V220=1,7,9 mean = 158.58</pre>

Variable Number	Tape Location		Content
225	567-569		D55. What is your hourly wage rate for overtime?
(5425)	(9667-9669)		998. \$9.98 or more per hour
		0.8 72.0	<pre>999. NA; DK 000. Inap; does not get overtime; is not paid an hourly wage; unemployed; permanently disabled, retired, housewife, student; V173=3-8 or V220=1,7,9 mean = 203.82</pre>
226	570		D56. How is that?
(5426)	(9670)	1.0	1. piecework
		2.3 0.2	2. Commission
		0.2	 Tips; tips and salary Salary plus commission
		6.2	7. Other
		0.1	9. NA; DK
		<u>89.4</u> 100.0	0. Inap; is paid a salary or hourly wage; unemployed; retired, permanently dis- abled, housewife, student; V173=3-8 or v220=1,3,9
227 (5427)	571-573 (9671-9673)		D57. If you worked an extra hour, how much would you earn for that hour?
			998. \$9.98 or more per hour
		4.7 93.6	<pre>999. NA; DK 000. Inap; nothing; is paid a salary or hourly wage; unemployed; retired, permanently disabled, housewife, student; V173=3-8 or V220=1,3,9 mean = 13.939</pre>
228 (5428)	574 (9674)		D58. Did you have any extra jobs or other ways of making money in addition to your main job in 1976?
		13.5	1. Yes
		58.1	5. No
		0.0	9. NA; DK
		<u>28.4</u> 100.0	 Inap; unemployed; retired, permanently disabled, housewife, student

Variable Number	Tape Location	Con	tent	
229	575-576	<u>D59</u>	. What	did you do?
(5429)	(9675-9676)		PROF	ESSIONAL, TECHNICAL AND KINDRED WORKERS
		0.1	10.	Physicians (medical & osteopathic), Dentists
		0.1	11.	Other Medical and Paramedical; chiropractors, optometrists, pharmacists, veterinarians, nurses, therapists, healers, dieticians (except medical and dental technicians, see 16)
		0.1	12.	Accountants and Auditors
		0.5	13.	<u>Teachers, Primary and Secondary</u> <u>Schools</u> (including NA type)
		0.2	14.	<u>Teachers, College; Social Scientists;</u> and Biological Scientists
		0.2	15.	<u>Architects; Chemists; Engineers;</u> Physical and Biological Scientists
		0.2	16.	<u>Technicians:</u> Airplane pilots and navi- gators, designers, draftsmen, foresters and conservationists, embalmers, photo- graphers, radio operators, surveyors, technicians (medical, dental, testing, n.e.c.)
		0.1	17.	<u>Public Advisors</u> : Clergymen, editors and reporters, farm and home management advisors, personnel and labor relations workers, public relations persons, pub- licity workers, religious, social and welfare workers
		0.0	18.	Judges; Lawyers
		0.9	19.	Professional, technical and kindred workers <u>not listed above</u>
				AGERS, OFFICIALS AND PROPRIETORS CEPT FARM)
		0.7	20.	Not self-employed
		0.8	31.	<u>Self-employed</u> (unincorporated businesses)
			CLEF	RICAL AND KINDRED WORKERS
		0.1	40.	Secretaries, stenographers, typists
		0.3	41.	Other Clerical Workers: agents (n.e.c.) library assistants and attendants, bank tellers, cashiers, bill collectors, ticket, station and express agents, etc. receptionists

Variable Number	Tape Location	<u>c</u>	Content	
229	575-576		SALE	S WORKERS
(5429) (continu	(9675-9676) aed)	1.0	45.	Retail store salesmen and sales clerks, newsboys, hucksters, peddlers, travel- ing salesmen, advertising agents and salesmen, insurance agents, brokers, and salesmen, etc.
			CRAF	TSMEN, FOREMEN, AND KINDRED WORKERS
			50.	Foremen, n.e.c.
		2.2	51.	Other craftsmen and kindred workers
		0.2	52.	Government protective service workers; firemen, police, marshals, and constables
		0.7	55.	Members of armed forces
			OPER	ATIVES AND KINDRED WORKERS
		0.7	61.	Transport equipment operatives
		0.4	62.	Operatives, except transport
			LABO	RERS_
		0.8	70.	Unskilled laborersnonfarm
		0.2	71.	Farm laborers and foremen
			SERV	ICE WORKERS
		0.1	73.	Private household workers
		1.2	75.	Other service workers: barbers, beau- ticians, manicurists, bartenders, boarding and lodging housekeepers, counter and fountain workers, house- keepers and stewards, waiters, cooks, midwives, practical nurses, babysitters attendants in physicians' and dentists' offices
				NOTE: For government protective service workers (firemen, police, etc.) see code 52.
			FARM	IERS AND FARM MANAGERS
		1.3	80.	Farmers (owners and tenants) and managers (except code 71)
	-	0.3 <u>86.5</u> 99.9	99. 00.	NA; DK Inap; unemployed, retired, permanently disabled, housewife, student; V173=3-8, V228=5,9

Variable <u>Number</u>	Tape Location		Conter	<u>nt</u>
230	577		D58,	D60. Anything else?
(5430)	(9677)	10.8		1. One extra job
		1.5		2. Two extra jobs
		0.2		3. Three extra jobs
				4. Four extra jobs
				5. Five extra jobs
				6. Six extra jobs
				7. Seven extra jobs
				8. 8 or more extra jobs
	-	0.4 87.0 99.9		 NA; DK InaP; no extra jobs; unemployed; retired, permanently disabled, house- wife, student; V173=3-8 or V228=5,9
231 (5431)	578-580 (9678-9680)		D61.	About how much did you make per hour at this? 998. \$9.98 or more per hour
		4.4 86.8		<pre>999. NA; DK 000. Inap; no extra jobs; unemployed; retired, permanently disabled, housewife, student; V173=3-8 or V228= 599 mean = 51.558</pre>
232 (5432)	581-582 (9681-9682)		D62.	<pre>And how many weeks did you work on your extra job(s) in 1976? 01. One week or less 99. NA; DK 00. InaP; no extra jobs; unemployed; retired, permanently disabled, house- wife, student; V173=3-8 or V228=5,9</pre>

Variable Number	Tape Location	<u>c</u>	Content
233 (5433)	583-584 (9683-9684)	D 	D63. On the average, how many hours a week did you work at your extra job(s)?
			01. One hour or less
			99. NA; DK 00. Inap; no extra jobs; unemployed; retired, permanently disabled, house- wife, student; V173=3-8 or V228=5,9
234 (5434)	585 (9685)	E	D64. Was there more work available on (your job) (any of your jobs) SO that you could have worked more if you had wanted to?
		29.8	1. Yes
		41.2	5. No or don't know
		0.3 <u>28.6</u> 99.9	9. NA 0. Inap; unemployed; retired, permanently disabled, housewife, student; V173=3-8
235 (5435)	586-588 (9686-9688)	<u> </u>	D65. How much would you have earned per hour?
(5435)	(9000-9000)		998. \$9.98 or more per hour
			<pre>999. NA; DK 000. Inap; nothing; no more work available; unemployed; retired, permanently dis- abled, housewife, student; V173=3-8 or V234=5,9</pre>
236 (5436)	589 (9689)	D	D66. Would you have liked to work more if you could have found more work?
		15.2	1. Yes
		25.8	5. No
		0.5 <u>58.4</u> 99.9	 NA; DK Inap; more work available; unemployed; retired, permanently disabled, house- wife, student; V173=3-8 or V234=5,9

Variable <u>Number</u>	Tape Location		Conte	nt
237 (5437)	590 (9690)		D67.	Could you have worked less if you had wanted to?
		26.6		1. Yes
		27.0		5. No
		2.3 44.1 100.0		 9. NA; DK 0. Inap; would have liked more work; unemployed; retired, permanently dis- abled, housewife, student; V173=3-8 or V236=1
238 (5438)	591 (9691)		D68.	Would you have preferred to work less even if you had earned less money?
		4.4		1. Yes
		22.5		5. No
		2.4		9. NA; DK
		70.7 100.0		0. Inap; could have worked less; "Yes" to D74; unemployed; retired, permanently disabled, housewife, student; V173=3-8 or V236=1 or V237=1
239 (5439)	592-593 (9692-9693)		D70.	About how many miles is it to where you work? (one way)
				01. One mile or less 98. 98 miles or more
				<pre>99. NA; DK 00. Inap; "None" to D69; doesn't travel to work; unemployed; retired, per- manently disabled, housewife, student; V173=3-8</pre>
240 (5440)	594 (9694)		D71.	Do you use public transportation to get to work, have a car pool, drive by your- self, walk, or what?
		4.3 5.9 49.2 1.8 2.8 2.1 0.1 34.0		 Public transportation Car pool Drive by self Drive with wife Walk Other NA; DK Inap; doesn't travel to work; unemployed; retired, permanently disabled, housewife,
		100.2		student; V173=3-8 or v239=00

variable Number	Tape Location	Cor	ntent	
241	595-596	<u>El.</u>	What	kind of job are you looking for?
(5441)	(9695-9696)		PROF	ESSIONAL, TECHNICAL AND KINDRED WORKERS
		0.0	10.	Physicians (medical and osteopathic), Dentists
		0.0	11.	Other Medical and Paramedical; chiropractors, optometrists, pharmacists, veterinarians, nurses, therapists, healers, dieticians (except medical and dental technicians, see 16)
		0.0	12.	Accountants and Auditors
		0.0	13.	Teachers, Primary and Secondary Schools (including NA type)
		0.1	14.	<u>Teachers, College; Social Scientists;</u> and Biological Scientists
		0.0	15.	Architects; Chemists; Engineers; Physical and Biological Scientists
		0.0	16.	<u>Technicians</u> : Airplane pilots and navi- gators, designers, draftsmen, foresters and conservationists, embalmers, photo- graphers, radio operators, surveyors, technicians (medical, dental, testing, n.e.c.)
		0.1	17.	Public Advisors: Clergymen, editors and reporters, farm and home manage- ment advisors, personnel and labor relations workers, public relations persons, publicity workers, religious, social and welfare workers
		0.0	18.	Judges; Lawyers
		0.1	19.	Professional, technical and kindred workers <u>not listed above</u>
				GERS. OFFICIALS AND PROPRIETORS CEPT FARM)
		0.1	20.	Not self-employed
		0.1	31.	Self-employed (unincorporated businesses)
			CLER	RICAL AND KINDRED WORKERS
		0.1	40.	Secretaries, stenographers, typists
		0.3	41.	Other Clerical Workers: agents (n.e.c.) library assistants and attendants, bank tellers, cashiers, bill collectors, ticket, station and express agents, etc., receptionists

receptionists

Variable Number	Tape Location		Content	
241 (5441) (contin	595-596 (9695-9696) nued)	0.2	<u>SALI</u> 45.	ES WORKERS Retail store salesmen and sales clerks, newsboys, hucksters, peddlers, travel- ing salesmen, advertising agents and salesmen, insurance agents, brokers, and salesmen, etc.
			CRAI	FTSMEN, FOREMEN, AND KINDRED WORKERS
		0.0	50.	Foremen, n.e.c.
		0.5	51.	Other craftsmen and kindred workers
		0.0	52.	Government protective service workers; firemen, police, marshals, and con- stables
		0.0	55.	Members of armed forces
			OPEI	RATIVES AND KINDRED WORKERS
		0.3	61.	Transport equipment operatives
		0.3	62.	Operatives, except transport
			LABO	DRERS
		0.2	70.	Unskilled laborersnonfarm
		0.0	71.	Farm laborers and foremen
			SER	VICE WORKERS
		0.1	73.	Private household workers
		0.4	75.	Other service workers: barbers, beau- ticians, manicurists, bartenders, boarding and lodging housekeepers, counter and fountain workers, house- keepers and stewards, waiters, cooks, midwives, practical nurses, babysitters attendants in physicians' and dentists' offices
				NOTE : For government protective service workers (firemen, police, etc.) see code 52.
			FARI	MERS AND FARM MANAGERS
		0.0	80.	Farmers (owners and tenants) and managers (except code 71)
	-	0.6 96.5 100.0	99. 00.	

Variable Number	Tape Location		Cont	tent_
242	597-599		<u>E2.</u>	How much would you expect to earn?
(5442)	(9697-9699)			xxx. Actual hourly rate 998. \$9.98 per hour or more
				<pre>999. NA; DK 000. Inap; employed; permanently disabled, retired, housewife, student; V173=1-2, 4-8</pre>
243 (5443)	600 (9700)		E3.	Will you have to get any training to qualify?
		0.4		 Yes, and mentions the explicit train- ing needed; or that he is getting trained
		0.4		2. Yes, but does not mention what
		0.1		 Might, may be helpful (R is a little vague about the whole thing)
		2.5		5. No
		0.0 0.1 <u>96.5</u> 100.0		 DK NA Inap; employed; permanently disabled, retired, housewife, student; V173=1-2, 4-8
244 (5444)	601 (9701)		E4.	Have you been doing anything in the last four weeks to find a job?
		2.6		1. Yes
		0.8		5. No
		0.0		9. NA; DK
		<u>96.5</u> 99.9		0. Inap; employed; permanently disabled, retired, housewife, student; V173=1-2, 4-8
245 (5445)	602 (9702)		E5.	How many places have you been to in the last few weeks to find out about a job?
		0.3 0.2		1. One 2. Two
		0.3		3. Three
		0.3 1.4		4. Four 5. Five or more
		0.0		9. NA; DK
		<u>97.5</u> 100.0		0. Inap; none; employed; permanently dis- abled, retired, housewife, student; V173=1-2, 4-8 or V244=5,9

119

Variable Number	Tape Location		Cont	itent
246 (5446)	603 (9703)		E6.	Are there some jobs around here you wouldn't take because of where these jobs are located?
		1.2		1. Yes
		2.3		5. No
		0.1 0.0 <u>96.5</u> 100.1		 DK NA Inap; employed; permanently disabled, retired, housewife, student; V173=1-2, 4-8
247 (5447)	604 (9704)		E7.	Are there some jobs around here you wouldn't take because of the hours they want you to work?
		1.1		1. Yes
		2.3		5. No
		0.1 0.0 <u>96.5</u> 100.0		 B. DK 9. NA 0. Inap; employed; permanently disabled, retired, housewife, student; V173=1-2, 4-8
248 (5448)	605 (9705)		E8.	Are there jobs around here that just aren't worth taking?
		2.2		1. Yes
		1.1		5. No
		0.1 0.0 96.5 99.9		 8. DK 9. NA 0. Inap; employed; permanently disabled, retired, housewife, student; V173=1-2, 4-8
249 (5449)	606-608 (9706-9708)		<u>E9.</u>	How much do they pay? 998. \$9.98 or more
				<pre>999. NA; DK 000. Inap; no jobs not worth taking; employed; permanently disabled, retired, house- wife, student; V173=1-2,4-8 or V248=5,8,9</pre>

Variable <u>Number</u>	Tape Location		Conte	ent_	
250 (5450)	609 (9709)		E10.		l you be willing to move to another unity if you could get a good job ?
		2.5		1. Y	Zes, maybe, or depends
		1.0		5.1	Ĩo
		0.1 <u>96.5</u> 100.1		0.]	NA; DK Enap; employed; permanently disabled, retired, housewife, student; V173=1-2, 1-8
251 (5451)	610-612 (9710-9712)		E11.		much would a job have to pay for you be willing to move?
				998.	\$9.98 or more
				999. 000.	
252	613		<u>E12.</u>	Why	is that?
(5452)	(9713)	0.0		1.	Age and health. TOO old to move; near retirement; health/disability
		0.1		2.	Financial, potentially financial. My business is here; things are good here; make enough money here; job benefits good; too expensive to move; other references to job-related expenses; plan to go to college here
		0.1		3.	<pre>Home ownership: Own/buying my own home; cannot sell my home</pre>
		0.6		4.	<u>Family, location ties</u> . Like my job; satisfied; like it here; don't want to leave location/family/friends/neighbors, etc.; established here; have roots here; been here too long; born and raised here
		0.1		5.	Don't like to move. Tired of moving; just moved; "not going to move"
		0.1		7.	Other
		0.0 <u>99.0</u> 100.0		9. 0.	NA; DK Inap; would move for job; employed; permanently disabled, retired, housewife, student; V173=1-2,4-8 or V250=1,9

Variable <u>Number</u>	Tape Location	Content
253	614-615	E13. How long have you been looking for work?
(5453)	(9714-9715)	Code actual number of <u>weeks</u> (01-98)
		01. One week or less 98. Ninety-eight weeks or more
		99. NA; DK 00. Inap; employed; permanently disabled, retired, housewife, student; V173=1-2, 4-8
254	616	E14. Have you ever had a job?
(5454)	(9716) 3.4	1. Yes
	0.1	5. No
	0.0 <u>96.5</u> 100.0	 9. NA; DK 0. Inap; employed; permanently disabled, retired, housewife, student; V173=1-2, 4-8
255 (5455)	617-618 (9717-9718)	E15. What sort of work did you do in your last job? PROFESSIONAL, TECHNICAL AND KINDRED WORKERS
	0.0	10. <u>Physicians</u> (medical and osteopathic) <u>Dentists</u>
	0.0	 <u>Other Medical and Paramedical;</u> chiropractors, optometrists, pharmacists, veterinarians, nurses, therapists, healers, dieticians (except medical and dental technicians, see 16)
	0.0	12. Accountants and Auditors
	0.1	 Teachers, Primary and Secondary Schools (including NA type)
	0.0	14. <u>Teachers, College; Social Scientists;</u> and Biological Scientists
	0.0	15. Architects; Chemists; Engineers; Physical and Biological Scientists
	0.0	16. Technicians: Airplane pilots and navi- gators, designers, draftsmen, foresters and conservationists, embalmers, photo- graphers, radio operators, surveyors, technicians (medical, dental, testing, n.e.c.)

122

Variable <u>Number</u>	Tape Location		Content	
255 (5455)	617-618 (9717-9718)	0.1	17.	<u>Public Advisors</u> : Clergymen, editors and reporters, farm and home manage- ment advisors, personnel and labor relations porkers, public relations persons, publicity workers, religious social and welfare workers
		0.0	18.	Judges; Lawyers
		0.1	19.	Professional, technical and kindred workers <u>not listed above</u>
				GERS, OFFICIALS AND PROPRIETORS PEPT FARM)
		0.1	20.	Not self-employed
		0.1	31.	<u>Self-employed</u> (unincorporated businesses)
			CLER	ICAL AND KINDRED WORKERS
		0.1	40.	Secretaries, stenographers, typists
		0.4	41.	Other Clerical Workers; agents (n.e.c.) library assistants and attendants, bank tellers, cashiers, bill collectors, ticket, station and express agents, etc., receptionists
			SALE	S WORKERS
		0.2	45.	Retail store salesmen and sales clerks, newsboys, hucksters, peddlers, travel- ing salesmen, advertising agents and salesmen, insurance agents, brokers, and salesmen, etc.
			CRAF	TSMEN, FOREMEN, AND KINDRED WORKERS
		0.1	50.	Foremen, n.e.c.
		0.5	51.	Other craftsmen and kindred workers
		0.0	52.	Government protective service workers; firemen, police, marshals, and constables
		0.0	55.	Members of armed forces
			OPER	ATIVES AND KINDRED WORKERS
		0.2	61.	Transport and equipment operatives
		0.5	62.	Operatives, except transport
			LABO	RERS
		0.2	70.	Unskilled laborersnonfarm
		0.0	71.	Farm laborers and foremen

Variable Number	Tape Location		Conte	nt	
	<u> </u>			CEDV	TOE MODVEDS
255 (5455)	617-618 (9717-9718)	0.0			ICE WORKERS
(continue)	. ,			73.	Private household workers
		0.5		75.	Other service workers: barbers, beau- ticians, manicurists, bartenders, boarding and lodging housekeepers, counter and fountain workers, house- keepers and stewards, waiters, cooks, midwives, practical nurses, babysitters, attendants in physicians' and dentists' offices
					NOTE: For government protective service workers (firemen, police, etc.) see code 52.
				FARM	ERS AND FARM MANAGERS
		0.0		80.	Farmers (owners and tenants) and managers (except code 71)
		0.0		99.	NA; DK
		96.6		00.	Inap; not in labor force; employed,
		99.8			retired, permanently disabled, house-
					wife, student; V173=1-2,4-8 or V254=5,9
256 (5456)	619-620 (9719-9720)		<u>E16.</u>	What	kind of business was that in?
				Agri	culture, Forestry and Fishing
		0.1		11.	
				Mini	ng and Extraction
		0.0		21.	
				Manu	facturing Durables
		0.1		30.	
		0.1		31.	machinery, including electrical
		0.0		32.	motor vehicles and other transportation
		0.3		33.	equipment other durables
		0.3		33. 34.	durables, NA what
		0.0		54.	durables, in what
				Manu	facturing Nondurables
		0.1		40.	food and kindred products
		0.0		41.	tobacco manufacturing
		0.1		42.	textile mill products, apparel and
		0 0		4.2	other fabricated textile products, shoes
		0.0		43.	paper and allied products
		0.1		44.	chemical and allied products, petroleum and coal products, rubber and miscel- laneous plastic products
		0.0		45.	other nondurables
		0.0		46.	nondurables, NA what
		0.0		49.	manufacturing, NA whether durable
					or nondurable

variable Number	Tape Location		<u>Content</u>
256 (5456) (continu	619-620 (9719-9720) ed)	0.3	Construction 51.
(concent		0.1	Transportation 55.
		0.0	Communication 56.
		0.1	Other Public Utilities 57.
		0.4	<u>Retail Trade</u> 61.
		0.1	<u>Wholesale Trade</u> 62.
		0.0	<u>Trade, NA whether wholesale or retail</u> 69.
		0.2	<u>Finance, Insurance, and Real Estate</u> 71.
		0.0	<u>Repair Service</u> 81.
		0.1	<u>Business Services</u> 82.
		0.3	Personal Services 83.
		0.1	Amusement, Recreation and Related Services 84.
		0.0	Printing, Publishing and Allied Services 85.
		0.3	Medical and Dental and Health Services, whether public or private 86.
		0.2	Educational Services, whether public or private 87.
		0.0	Professional and Related Services Other <u>than medical or educational</u> 88.
		0.0	Armed Services 91.

Variable <u>Number</u>	Tape Location		Conte	ent
256 (5456) (continue	619-620 (9719-9720) ed)	0.1		<u>Government</u> , other than medical or educational services; NA whether other 92.
		0.0 96.6 99.8		99. NA; DK 00. Inap; not in labor force; employed; retired, permanently disabled, house- wife, student; V173=1-2,4-8 or V254=5,9
257 (5457)	621 (9721)		E17.	Did you supervise the work of other employees or tell them what to do?
		1.0		1. Yes
		2.4		5. No
		0.0 96.6 100.0		9. NA 0. Inap; not in labor force; employed; permanently disabled, retired, house- wife, student; V173=1-2,4-8 or V254=5,9
258 (5458)	622 (9722)		E18.	What happened to that jobdid the company go out of business, were you laid off, or what?
		0.5		 Company folded/changed hands/moved out of town; employer died/went out of business
		0.0		2. Strike; lockout
		1.2		3. Laid off; fired
		1.1		 Quit; resigned; retired; pregnant; just wanted to change jobs
		0.0		5. Wasn't working before this
		0.0		6. Was self-employed before
		0.2		 Other - including drafted into service or any mention of service)
		0.3		8. Job was completed; seasonal work
		0.1 <u>96.6</u> 100.0		 NA; DK Inap; not in labor force; employed; permanently disabled, retired, house- wife, student; never worked; V173=1-2,4-8 or V254=5,9

Variable Number	Tape Location		<u>Conte</u>	ent
259	623-624		E19.	When did you last work?
(5459)	(9723 -9724)			xx. Last two digits of actual year
				99. NA; DK 00. Inap; employed; permanently disabled, retired, housewife, student; never worked; V173=1-2,4-8 or V254=5,9
260 (5460)	625 (9725)		E20.	Did you take any vacation or time off during 1976?
		1.0		1. Yes
		1.8		5. No
		0.0 <u>97.2</u> 100.0		9. NA; DK 0. Inap; employed; permanently disabled, retired, housewife, student; never worked; V173=1-2,4-8 or V254=5,9 or V259=01-75,99
261 (5461)	626-627 (9726-9627)		<u>E21.</u>	<pre>How much vacation did you take? 01. One week or less 99. NA; DK 00. Inap; none; employed; permanently disabled, retired, housewife, student; never worked; V173=1-2,4-8 or V254=5,9</pre>
262 (5462)	628 (9728)		E22.	or V259=01-75,99 or V260=5,9 Did you miss any work in 1976 because someone else in your family was sick?
		0.3		1. Yes
		2.5		5. No
		0.0 <u>97.2</u> 100.0		 NA; DK Inap; employed; permanently disabled, retired, housewife, student; never worked; V173=1-2,4-8 or V254=5,9 or v259=01-75,99

never worked; V173=1-2,4-8 or V254=5,9

or V259=01-75,99 or V265=5,9

Variable Number	Tape Location		<u>Conte</u>	ent_
263	629		E23.	Was that person your wife, a child, or who?
(5463) (9729)	0.0 0.1		1. Wife/friend 2. Child or children	
		0.1		7. Other
		0.0 <u>99.7</u> 99.9		 9. NA; DK 0. InaP; employed; permanently disabled, retired, housewife, student; never worked; V173=1-2,4-8 or V254=5,9 or V259= 01-75,99 or V262=5,9
264	630-631		E24.	How much work did you miss?
	(9730-9731)			01. One week or less
				99. NA; DK 00. Inap; none; employed; permanently dis- abled, retired, housewife, student; never worked; V173=1-2,4-8 or V254=5,9 or V259=01-75,99 or V262=5,9
265 (5465)	632 (9732)		E25.	Did you miss any work in 1976 because you were sick?
()		1.1		1. Yes
		1.7		5. No
		0.0 97.2 100.0		9. NA; DK 0. Inap; employed; permanently disabled, retired, housewife, student; never worked; V173=1-2,4-8 or V254=5,9 or v259=01-75,99
266	633-634		<u>E26.</u>	How much work did you miss?
(5466)	(9733-9734)			01. One week or less
				99. NA; DK 00. Inap; none; employed; permanently dis- abled, retired, housewife, student; nonem worked; M172 1 2 4 9 cm M254 5 0

Variable Number	Tape Location		Conte	nt
267 (5467)	635 (9735)	0.1 2.7	E27.	Did you miss any work in 1976 because you were on strike? 1. Yes 5. No
		0.0 <u>97.2</u> 100.0		 NA; DK InaP; employed; permanently disabled, retired, housewife, student; never worked; V173=1-2,4-8 or V254=5,9 or v259=01-75,99
268	636-637		E28.	How much work did you miss?
(5468)	(9736-9737)			01. One week or less
				99. NA; DK 00. Inap; none; employed; permanently dis- abled, retired, housewife, student; never worked; V173=1-2,4-8 or V254=5,9 or V259=01-75,99 or V267=5,9
269 (5469)	638 (9738)		E29.	Did you miss any work in 1976 because you were unemployed or temporarily laid off?
		1.8		1. Yes
		1.0		5. No
		0.0 <u>97.2</u> 100.0		 NA; DK Inap; none; employed; permanently dis- abled, retired, housewife, student; never worked; V173=1-2,4-8 or V254=5,9 or V259=01-75,99
270 (5470)	639-640 (9739-9740)		<u>E30.</u>	How much work did you miss? 01. One week or less

- 99. NA; DK
- 00. Inap; none; employed; permanently disabled, retired, housewife, student; V173=1-2,4-8 or V254=5,9 or V259=01-75,99 or V269=5,9

Variable <u>Number</u>	Tape Location	Content	
271 (5471)	641 (9741)	E31. Were those periods of unemploy in one stretch, in two periods than two?	
		 All in one stretch Two periods More than two 	
	9 100	9. NA; DK 0. Inap; no weeks of unemploy employed; permanently disa housewife, student; never 1-2,4-8 or V254=5,9 or V2 V269=5,9	abled, retired, worked; V173=
272	642	E32. How many periods was that?	
(5472)	(9742)	3. Three	
		4. Four	
		5. Five	
		6. Six	
		7. Seven 8. Eight or more	
	<u>9</u> 10	 NA; DK Inap; no weeks of unemploy employed; permanently dis housewife, student; V173= 5,9 or V259=01-75,99 or V V271=1,3,9 	abled, retired, 1-2,4-8 or V254=
273 (5473)	643-644 (9743 -9744)	E33. Then, how many weeks did you a work on your job in 1976?	actually
		01. One week or less	
		<pre>99. NA; DK 00. Inap; none; employed; per abled, retired, housewife V173=1-2,4-8 or V254=5,9</pre>	e, student;
274 (5474)	645-646 (9745-9746)	E34. And, on average, how many hour you work when you worked?	s a week did
		01. One hour or less 98. 98 hours or more	
		99. NA; DK 00. Inap; none; employed; per disabled, retired, housew never worked; V173=1-2,4- 5,9 or V259=01-75,99	vife, student;

Variable Number	Tape Location		Conte	<u>ent</u>
275 (5475)	647-648 (9747-9748)		E36.	About how many miles was it to where you worked? (one way)
				01. One mile or less 98. 98 miles or more
				99. NA; DK 00. Inap; "none" to E35; employed; permanentl disabled, retired, housewife, student; never worked; V173=1-2,4-8 or V254=5,9 or V259=01-75,99
276 (5476)	649 (9749)		E37.	Did you use public transportation to get to work, have a car pool, drive by your- self, walk, drivewith your wife, or what?
		0.2		1. Public transportation
		0.3		2. Car pool
		1.7		3. Drive by self
				4. Drive with wife
		0.2		5. Walk
		0.1		7. Other
		0.1 <u>97.4</u> 100.0		9. NA; DK 0. Inap; did not travel to work; "None" to E35; employed; permanently disabled, retired, housewife, student; V173=1-2, 4-8 or V254=5,9 or V259=01-75,99 or V275=00
277 (5477)	650 (9750)		<u>F1.</u>	Interviewer Checkpoint
(()	14.4		1. Retired
		10.5		5. permanently disabled, housewife, student
		75.1 100.0		0. Inap; employed; unemployed; V173=1-3
278 (5478)	651 (9751)		F2.	When you retired, was it because of your health?
		3.7		1. Yes
		10.5		5. No
				· ··· ···

Variable <u>Number</u>	Tape Location		Cont	ent
279 (5479)	652 (9752)		F3.	During the last year (1976), did you (HEAD) do any work for money?
		6.7		1. Yes
		18.3		5. No
		<u>75.0</u> 100.0		9. NA; DK 0. Inap; employed, unemployed; V173=1-3
280 (5480)	653 (9753)		F4.	Are you thinking about getting a job in the future?
		1.3		1. Yes
		16.9		5. No
		0.1 <u>81.7</u> 100.0		 9. NA; DK 0. Inap; worked in 1976; employed, unemployed; V173=1-3 or V279=1
281 (5481)	654-655 (9754-9755)		<u>F5.</u>	When might that be? (How soon?) 01. One year from now or sooner
				96. Mentions family events only, no dates mentioned
				97. Educational reasons for self only, no dates mentioned
				9%. DK 99. NA
				<pre>00. Inap; employed, unemployed; did work for money; is not thinking of getting a job; V173=1-3 or V279=1 or V280=5,9</pre>
282 (5482)	656-657 (9756-9757)		F6.	What kind of work did you do when you worked? (What was your occupation?)
				PROFESSIONAL, TECHNICAL AND KINDRED WORKERS
		0.0		10. <u>Physicians</u> (medical and osteopathic), <u>Dentists</u>
		0.0		11. <u>Other Medical and Paramedical;</u> chiropractors, optometrists, pharmacists, veterinarians, nurses, therapists, healers, dieticians (except medical and dental technicians, see 16)
		0.1		12. Accountants and Auditors

Variable <u>Number</u>	Tape Location	Con	tent				
282 (5482)	656-657 (9756-9757)	0.1	13.	<u>Teachers, Primary and Secondary</u> <u>Schools</u> (including NA type)			
(continued	d)	0.1	14.	Teachers, College; Social Scientists; and Biological Scientists			
		0.0	15.	<u>Architects; Chemists; Engineers;</u> Physical and Biological Scientists			
		0.1	16.	<u>Technicians</u> : Airplane pilots and navi- gators, designers, draftsmen, foresters and conservationists, embalmers, photo- graphers, radio operators, surveyors, technicians (medical, dental, testing, n.e.c.)			
		0.2	17.	<u>Public Advisors</u> : Clergymen, editors and reporters, farm and home manage- ment advisors, personnel and labor relations workers, public relations persons, publicity workers, religious, social and welfare workers			
			18.	Judges; Lawyers			
		0.1	19.	Professional, technical and kindred workers <u>not listed above</u>			
			MANA	GERS. OFFICIALS AND PROPRIETORS			
			(EXC	EPT FARM)			
		0.3	20.	Not self-employed			
		0.1	31.	Self-employed (unincorporated businesses)			
			CLEF	RICAL AND KINDRED WORKERS			
		0.1	40.	Secretaries, stenographers, typists			
		0.7	41.	Other Clerical Workers: agents (n.e.c.) library assistants and attendants, bank tellers, cashiers, bill collectors, ticket, station and express agents, etc., receptionists			
			SALE	SALES WORKERS			
		0.5	45.	Retail store salesmen and sales clerks, newsboys, hucksters, peddlers, travel- ing salesmen, advertising agents and salesmen, insurance agents, brokers, and salesmen, etc.			
			CRAE	TSMEN, FOREMEN, AND KINDRED WORKERS			
		0.0	50.	Foremen, n.e.c.			
		0.6	51.	Other craftsmen and kindred workers			
		0.0	52.	Government protective service workers; firemen, police, marshals, and con- stables			
		0.0	55.	Members of armed forces			

Variable Number	Tape Location		Cont	tent
282	656-657			OPERATIVES AND KINDRED WORKERS
(5482) (continued	(9756-9757) d)	0.3		61. Transport equipment operatives
(0011011140		0.6		62. Operatives, except transport
				LABORERS
		0.4		70. Unskilled laborersnonfarm
		0.1		71. Farm laborers and foremen
				SERVICE WORKERS
		0.1		73. Private household workers
		1.4		75. Other service workers: barbers, beau- ticians, manicurists, bartenders, boarding and lodging housekeepers, counter and fountain workers, house- keepers and stewards, waiters, cooks, midwives, practical nurses, babysitters, attendants in physicians' and dentists' offices
				NOTE : For government protective service workers (firemen, police, etc.) see code 52.
				FARMERS AND FARM MANAGERS
		0.3		80. Farmers (owners and tenants) and managers (except code 71)
	-	0.2 93.3 99.7		<pre>99. NA; DK 00. Inap; employed; unemployed; V173=1-3 or V280=1,5,9</pre>
283 (5483)	658-659 (9758-9759)	0.5	<u>F7.</u>	What kind of business was that in? Agriculture, Forestry and Fishing 11.
				Mining and Extraction 21.
		0.0 0.1 0.1		Manufacturing Durables 30. metal industries 31. machinery, including electrical

32. motor vehicles and other transporta-

tion equipment

33. other durables34. durables, NA what

0.1

0.2

Variable <u>Number</u>	Tape Location		<u>Content</u>
283	658-659		Manufacturing Nondurables
(5483)	(9758-9759)	0.0	40. food and kindred products
(continued)	d)		41. tobacco manufacturing
		0.1	 textile mill products, apparal and other fabricated textile products, shoes
		0.1	43. paper and allied products
		0.1	44. chemical and allied products, petro- leum and coal products, rubber and miscellaneous plastic products
		0.0	45. other nondurables
		0 0	46. nondurables, NA what
		0.0	49. manufacturing, NA whether durable or nondurable
		0.4	Construction 51.
			Transportation
		0.2	55.
		0.0	Communication 56.
		0.0	Other Public Utilities 57.
		0.9	Retail Trade 61.
		0.2	Wh <u>olesale Trade</u> 62.
		0.0	<u>Trade, NA whether wholesale or retail</u> 69.
		0.3	Finance, Insurance, and Real Estate 71.
		0.2	<u>Repair Service</u> 81.
		0.3	Business Services 82.
		0.7	Personal Services 83.
		0.1	Amusement, Recreation and Related Services 84.
		0.1	Printing, Publishing and Allied Services 85.

Variable Number	Tape Location		Cont	ent
283 (5483) (contir	658-659 (9758-9759) nued)	0.3		Medical and Dental and Health Services, whether public or private 86.
		0.6		Educational Services, whether public or private 87.
		0.3		Professional and Related Services other <u>than medical or educational</u> 88.
		0.0		<u>Armed Services</u> 91.
		0.5		Government, other than medical or educa- tional services; NA whether other 92.
		0.3 <u>93.3</u> 99.9		<pre>99. NA; DK 00. Inap; employed, unemployed; V173=1-3 or V280=1,5,9</pre>
284 (5484)	660-661 (9760-9761)		<u>F8.</u>	How many weeks did you work last year?
(5151)	(,			 One week or less 99. NA; DK O0. Inap; none; not in labor force in 1976; employed, unemployed; V173=1-3 or V280=1,5,9
285 (5485)	662-663 (9762-9763)		F9.	About how many hours a week did you work (when you worked)?
· ·				01. One hour or less 98. 98 hours or more
				99. NA; DK 00. Inap; none: not in labor force in 1976; employed, unemployed; V173=1-3 or v280=1,5,9 or V284=00

variable <u>Number</u> 286 (5486)	Tape <u>Location</u> 664 (9764)	2.8 3.9 0.1 93.3	<u>Content</u> <u>F10. Are you still working</u> ? 1. Yes 5. No 9. NA; DK 0. Inap; not in labor force in 1976;
287 (5487)	665 (9765)	100.1	employed, unemployed; v173=1-3 or v280=1,5,9 F11. What happened to that jobdid the company go out of business, were you laid off, or what?
		0.2	 Company folded/changed hands/moved out of town; employer died/went out of business
			2. Strike; lockout
		0.2	3. Laid off; fired
		2.1	 Quit; resigned; retired; pregnant; just wanted to change jobs
		0.0	5. Wasn't working before this
			6. Was self-employed before
		0.4	 Other (including drafted into service or any mention of service)
		0.7	a. Job completed, seasonal work
		0.1 <u>96.2</u> 99.7	 9. NA; DK 0. Inap; not in labor force in 1976; employed, unemployed; v173=1-3 or v280=1,5,9 or V286=1,9

288 (5488)	666 (9766)		F12.		you thinking of getting a job in the ure?
(0100)		2.3 4.3		1. 5.	Yes
		0.1 <u>93.3</u> 100.0		9. 0.	NA; DK Inap; not in labor force in 1976; employed, unemployed; V273=1-3 or v280=1,5,9

Variable <u>Number</u>	Tape Location		Conte	ent
289	667-668		<u>F13.</u>	When might that be? (How soon?)
(5489)	(9767-9768)			01. One year from now, or sooner
				96. Mentions family events only, no dates given
				97. Educational reasons for <u>self</u> only, no dates given
				<pre>98. DK 99. NA 00. Inap; employed, unemployed; did not work for money; is not thinking of getting a job- in the future; V273= 1-3 or V280=1,5,9 or V288=5,9</pre>
290	669		<u>F14.</u>	Interviewer Checkpoint
(5490)	(9769)	3.6		1. "Yes" to thinking about getting a job
		21.1		5. "No" to thinking about getting a job
		0.2 75.1 100.0		9. NA; DK 0. Inap; employed, unemployed; V173=1-3
291	670		<u>F15.</u>	What kind of job do you have in mind?
(5491)	(9770)	2.4		 Mentions some explicit job or type of work, e.g., machinist, computer programmer, secretarial work, manage- ment position
		0.1		 Self-employment with mention of explicit type of work/field/area
		0.5		 Mentions broad type of work, e.g., hospital work, job at the factory or school
				 Self-employment with no mention of an explicit type of work
		0.1		 Does not mention any broad or explici kind of work; mentions only company name(s)
		0.5 <u>96.4</u> 100.0		 9. NA; DK 0. Inap; employed, unemployed; not think ing about getting a job; V173=1-3 or V290=5,9

138

Variable <u>Number</u>	Tape Location		Conte	ent
292	671-673		F16.	How much would you expect to earn?
(5492)	(9771-9773)			998. \$9.98 or more per hour
				999. NA; DK
				000. Inap; not thinking about getting a job; employed, unemployed; V173=1-3 or V290=5,9
293	674		F17.	Would you have to get any training to quality?
(5493)	(9774)	1.2		1. Yes
		2.2		5. No
		0.3		9. NA; DK
		96.4 100.1		 Inap; not thinking about getting a job; employed, unemployed; V173=1-3 or V290=5,9
294	675		F18.	How could you get that training?
(5494)	(9775)	0.6		1. Formal education
		0.0		2. Apprenticeship
		0.3		3. Any other explicit answer
		0.2		8. DK; vague answers
		0.1 <u>98.9</u> 100.1		9. NA 0. Inap; not thinking about getting a job; employed, unemployed; needs no training; V173=1-3 or V290=5,9 or V293=5,9
295	676		F19.	Are you getting any such training now?
(5495)	(9776)	0.5		1. Yes
		0.6		5. No
		0.0		9. NA; DK
		<u>98.9</u> 100.0		0. Inap; not thinking about getting a job; employed, unemployed; needs no training; V173=1-3 or V290=5,9 or V293=5,9
296 (5496)	677 (9777)		F20.	Have you been doing anything in the last four weeks to find a job?
(31)07	(2111)	0.9		1. Yes
		2.6		5. No
		0.1		9. NA; DK
		$\frac{96.4}{100.0}$		 0. Inap; not thinking about getting a job; employed, unemployed; V173=1-3 or V290=5,9

Variable Number	Tape Location	Content
297 (5497)	678 (9778)	F21. How many places have you been to in the last few weeks to find out about a job?
		0.2 1. One 0.2 2. Two 0.1 3. Three 0.0 4. Four 0.3 5. Five or more 0.0 9. NA; DK
		99.2 0. Inap; None; not thinking about getting a job; 100.0 employed, unemployed; has been doing nothing to find a job; V173=1-3 or V290=5,9
298 (5498)	679 (9779)	F22. Are there some jobs around here you wouldn't take because of where these jobs are located?
		<pre>1.4 1. Yes 1.7 5. No 0.3 8. DK 0.2 9. NA <u>96.4</u> 0. Inap; not thinking about getting a job; 100.0 employed; V173=1-3 or V290=5,9</pre>
299 (5499)	680 (9780)	F23. Are there some jobs around here you wouldn't take because of the hours they want you to work?
		<pre>1.6 1. Yes 1.6 5. No 0.2 8. DK 0.2 9. NA <u>96.4</u> 0. Inap; not thinking about getting a job; 1-0.0 employed, unemployed; V173=1=3 or V290=5,9</pre>
300 (5500)	681 (9781)	F24. Are there jobs around here that just aren't worth taking?
		<pre>2.1 1. Yes 1.0 5. No 0.3 8. DK 0.3 9. NA; DK <u>96.4</u> 0. Inap; not thinking about getting a job; 100.1 employed, unemployed; V173=1-3 or V290=5,9</pre>

Variable Number	Tape Location		ontent	
301	682-684		25. How much do they pay?	
(5501)	(9782-9784)		998. \$9.98 per hour or more	
			999. NA; DK	
			000. Inap; no jobs not worth thinking about getting unemployed; V173=1-3 or V300=5,8,9	a job; employed,
302 (5502)	685 (9785)		 Are you married, single, widow or separated? 	ved, divorced,
		63.6	 Legally married only, spot absent 	ise present or
		12.1 12.4	 Single, never legally mar: Widowed 	ried
		8.8	4. Divorced	
		<u>3.1</u> 100.0	5. Separated	
303	686		2. Were you ever married?	
(5503)	(9786)	0.5 11.6	1. Yes 5. No	
		0.1 <u>87.8</u> 100.0	9. NA; DK 0. Inap; "Widowed," "Divorced in G1; never married; V30.	
304 (5504)	687 (9787)		 What happened to your last ma widowed, divorced, separated, 	
		0.1 0.3 0.1	3. Widowed 4. Divorced 5. Separated	
		0.1	7. Other	
			9. NA; DK	
		<u>99.5</u> 100.0	0. Inap; "Widowed," "Divorced in G1; never married; V30:	
305	688		. Interviewer Checkpoint	
(5505)	(9788)	63.7	 Male head is married <u>or</u> ma living with female friend more 	
		<u>36.3</u> 100.0	5. All others	

Variable Number	Tape Location		Cont	tent	
306 (5506)	689 (9789)		G5.		your (wife/friend) do any work for money .976?
		36.8 26.8			Yes No
		<u>36.4</u> 100.0			NA; DK Inap; no wife/friend present; V305=5
307 (5507)	690-691 (9790-9791)		<u>G6.</u>	What	kind of work did she do?
(3307)	())))))))))			PROF	ESSIONAL, TECHNICAL AND KINDRED WORKERS
		0.0		10.	Physicians (medical & osteopathic), Dentists
		1.3		11.	Other Medi <u>cal and Paramedical;</u> chiropractors, optometrists, pharmacists, veterinarians, nurses, therapists, healers, dieticians (except medical and dental technicians, see 16)
		0.2		12.	Accountants and Auditors
		2.9		13.	Teachers, Primary and Secondary Schools (including NA type)
		0.5		14.	<u>Teachers, College; Social Scientists;</u> Librarians; Archivists
		0.0		15.	Architects; Chemists; Engineers; Physical and Biological Scientists
		0.6		16.	<u>Technicians</u> : Airplane pilots and navigators, designers, draftsmen, foresters and conservationists, embalmers, photographers, radio operators, surveyors, technicians (medical, dental, testing, n.e.c.)
		0.4		17.	<u>Public Advisors</u> : Clergymen, editors and reporters, farm and home manage- ment advisors, personnel and labor relations persons, publicity workers, religious, social and welfare workers
		0.0		18.	Judges; Lawyers
		0.3		19.	Professional, technical and kindred workers <u>not listed above</u>
				MANA FARM	AGERS, OFFICIALS AND PROPRIETORS (EXCEPT 1)
		1.7		20.	Not self-employed
		0.7		31.	<u>Self-employed</u> (unincorporated businesses)

Number	Location	Co	ontent	
307	690-691	G6	5. What	kind of work did she do?
(5507) (Contin	(9790-9791) nued)		CLER	ICAL AND KINDRED WORKERS
		4.2	40.	Secretaries, stenographers, typists
		8.0	41.	Other Clerical Workers: agents (n.e. library assistants and attendants, ba tellers, cashiers, bill collectors, ticket, station and express agents, etc., receptionists
			SALE	S WORKERS
		2.5	45.	Retail store salesmen and sales clerk newsboys, hucksters, peddlers, travel ling salesmen, advertising agents, brokers, and salesmen, etc.
			CRAF	TSMEN, FOREMEN; AND KINDRED WORKERS
		0.1	50.	Foremen, n.e.c.
		0.4	51.	Other craftsmen and kindred workers
		0.0	52.	Government protective service workers firemen, police, marshals, and constables
		0.0	55.	Members of armed forces
			OPER	ATIVES AND KINDRED WORKERS
		0.2	61.	Transport equipment operatives
		4.4	62.	Operatives, except transport
			LABO	RERS
		0.3	70.	Unskilled laborersnonfarm
		0.1	71.	Farm laborers and foremen
			SERV	ICE WORKERS
		0.3	73.	Private household workers
		6.7	75.	Other service workers: barbers, beau- ticians, manicurists, bartenders, boarding and lodging housekeepers, counter and fountain workers, house- keepers and stewards, waiters, cooks, midwives, practical nurses, baby- sitters, attendants in physicians' and dentists' offices
				NOTE: For government protective service workers (firemen, police, etc see code 52.

Variable Number	Tape Location		Content
307	690-691		<u>G6. What kind of work did she do?</u>
(5507)	(9790-9791)		FARMERS AND FARM MANAGERS
(Continued)		0.2	80. Farmers (owners and tenants) and managers (except code 71)
			MISCELLANEOUS GROUPS
		0.6	99. NA; DK
		<u>63.2</u> 99.8	00. Inap; no wife; wife did not work; V305=5 or V306=5,9
308 (5508)	692-693 (9792-9793)		G7. What kind of business is that in?
(3300)	(9792-9793)	0.6	Agr <u>iculture, Forestry and Fishing</u> 11.
			Mining and Extraction
		0.1	21.
			Manufacturing Durables
		0.2	30. metal industries
		1.2	31. machinery, including electrical
		0.5	32. motor vehicles and other trans-
		0 5	portation equipment
		0.5 0.0	 33. other durables 34. durables, NA what
		0.0	·
		0.4	Manufacturing Nondurables 40. food and kindred products
		0.4	40. food and kindred products 41. tobacco manufacturing
		1.9	42. textile mill products, apparel and other fabricated textile products shoes
		0.2	43. paper and allied products
		0.6	44. chemical and allied products, petroleum and coal products, rubber and miscellaneous plastic products
		0.1	45. other nondurables
			46. nondurables, NA what
		0.2	49. manufacturing, NA whether durable or nondurable
		0.4	Construction 51.
		0.5	Transportation 55.
		0.7	Communication 56.
		0.3	Other Public Utilities 57.

Variable Number	Tape Location		Conte	ent_
308	692-693		<u>G7.</u>	What kind of business is that in?
(5508) (Continu	(9792-9793 ed)	6.5		<u>Retail Trade</u> 61.
		0.6		<u>Wholesale Trade</u> 62.
		0.0		Trade, NA whether wholesale or retail 69.
		2.5		<u>Finance</u> Insurance, and Real Estate 71.
		0.1		Repair Service 81.
		0.7		Business Services 82.
		3.0		Personal Services 83.
		0.3		Amusement, Recreation and Related Services 84.
		0.6		Printing, Publishing and Allied Services 85.
				Medical and Dental and Health Services, whether public or private
		4.6		86. Educational Services, whether public or
		5.5		private 87.
		1.6		Professional and Related Services other <u>than medical or educational</u> 88.
		1.0		
		0.0		Armed Services 91.
				<u>Government</u> , other than medical or educa- tional services; NA whether other
		2.0		92.
		0.5 <u>63.2</u> 100.2		<pre>99. NA; DK 00. Inap; no wife; wife did not work; V305=5 or V306=5,9</pre>
309 (5509)	694 (9795)		G8.	Did your (wife/friend) miss any work in 1976 because someone else in the family was sick?
		6.5 30.3		1. Yes 5. No
		<u>63.2</u> 100.0		 NA; DK Inap; no wife/friend; wife/friend did not work; V305=5 or V306=5,9

Variable <u>Number</u>	Tape Location		<u>Content</u>
310 (5510)	695 (9795)	1.0 4.4 1.1 0.1 <u>93.5</u> 100.1	G9. Was that you, a child, or who? Head Child or children Other NA; DK Inap; missed no work; no wife/friend; wife/friend did not work; V305=5 or V306=5,9 or V309=5,9
311 (5511)	696-697 (9796-9797)		G10. How much work did she miss? 01. One week or less 99. NA; DK 00. Inap; missed no work; no wife/friend; wife/friend did not work; V305=5 or V306=5,9 or V309=5,9
312 (5512)	698 (9798)	15.0 21.8 <u>63.2</u> 100.0	<pre>G11. Did your (wife/friend) miss any work in 1976 because she was sick? 1. Yes 5. No 9. NA; DK 0. Inap; no wife/friend; wife/friend did not work; V305=5 or V306=5,9</pre>
313 (5513)	699-700 (9799-9800)		G12. How much work did she miss? 01. One week or less 99. NA; DK 00. Inap; none; no wife/friend; wife/friend did not work; V305=5 or V306=5,9 or V312=5,9
314 (5514)	701 (9801)	24.0 12.8 <u>63.2</u> 100.0	G13. Did your (wife/friend) take any vacation or time off during 976? 1. Yes 5. No 9. NA; DK 0. Inap; no wife/friend; wife/friend did not work; V305=5 or V306=5,9

Variable Number	Tape Location	Content
315	702-703	G14. How much vacation or time off did she take?
(5515)	(9803-9803)	01. One week or less
		<pre>99. NA; DK 00. Inap; none; no wife/friend; wife/friend did not work; V305=5 or V306=5,9 or V314=5,9</pre>
316 (5516)	704 (9804)	G15. Did your (wife/friend) miss any work in 1976 because she was on strike?
	0 36	3 1. Yes 5 5. No
	0 <u>63</u> 100	
317 (5517)	705-706 (9805-9806)	G16. How much work did she miss?
		 01. One week or less 99. NA; DK 00. Inap; none; no wife/friend; wife/friend did not work; V305=5 or V306=5,9 or V316=5,9
318 (5518)	707 (9807)	G17. Did your (wife/friend) miss any work in 1976 because she was unemployed or temporarily laid off?
	5 31	.6 1. Yes .2 5. No
	<u>_63</u> 100	
319	708-709	G18. How much work did she miss?
(5519)	(9808-9809)	01. One week or less
		<pre>99. NA; DK 00. Inap; none; no wife/friend; wife/friend did not work; V305=5 or V306=5,9 or V318=5,9</pre>

147

Variable Number	Tape Location		<u>Conte</u>	nt
320 (5520)	710 (9810)		G19.	Were those weeks of unemployment all in one stretch, in two periods, or more than two?
		4.2 0.6 0.5		 All in one stretch Two periods More than two
		0.3 <u>94.4</u> 100.0		 NA; DK Inap; not unemployed or laid off; no wife/friend; wife/friend did not work; V305=5 or V-306=5,9 or V319=5,9
321	711		<u>G20.</u>	How many periods was that?
(5521)	(9811)	0.2 0.0 0.1 0.0 0.0 0.1		 Three Four Five Six Seven Eight or more
		0.1 <u>99.5</u> 100.0		 9. NA; DK 0. Inap; not unemployed or laid off; no wife/friend; wife/friend did not work; V305=5 or V306=5,9 or V318=5,9 or V320=1,3,9,
322 (5522)	712-713 (9812-9813)		G21.	Then, how many weeks did she actually work on her main job in 1976?
				01. One week or less
				99. NA; DK 00. Inap; wife/friend did not work; no wife/friend; V305=5 or V306=5,9
323 (5523)	714-715 (9814-9815)		G22.	<pre>And, on the average, how many hours a week did she work on her main job in 1976? 01. One hour or less 98. 98 hours or more 99. NA; DK 00. Inap; wife/friend did not work; no wife/friend; V305=5 or V306=5,9</pre>

Variable <u>Number</u>	Tape Location		<u>Conte</u>	nt
324 (5524)	716 (9816)	27.4 36.0 <u>36.6</u> 100.0	<u>G23.</u>	Interviewer Checkpoint 1. Child/Children under 12 in family now 5. No children under 12 in family now 0. Inap; no wife/friend; V305=5
325 (5525)	717 (9817)	11.2 16.1 0.1 72.6 100.0	<u>G24.</u>	<pre>Is your (wife/friend) working for money now? 1. Yes 5. No 9. NA; DK 0. Inap; no wife/friend; wife/friend does not work; no children under 12 in FU; V305=5 or V324=5</pre>

326, 327		G25.		(are the children) (is the child) taken e of while she works?		
(5526, 5527)	(9818) 9819)	1.3	0.0		1.	Day care center/nursery school
		2.8	0.2		2.	Babysitter/friend/neighbor
		2.1	0.3		3.	Head/wife; wife works at home; head and wife work split shifts
		0.6	0.1		4.	Relative in FU; include siblings over 12; "each other" if someone is over 12
		1.2	0.2		5.	Relatives not (or NA whether) in FU
		0.0	0.1		б.	Selves
		3.0	1.6		7.	Public school
		0.1	0.0		8.	Other
		0.1	0.0		9.	NA; DK
		<u>88.8</u> 97.0	<u>97.3</u> 99.7		0.	<pre>Inap; no second mention; no children under 12 in FU; wife/friend does not work; no wife/friend; V305=5 or V324=5 or V325=5,9</pre>

328 (5528)	720-721 (9820-9821)	G26.	How many hours per week (are they/is he/is she) taken care of?
			01. One hour or less
			98. 98 hours or more
			99. NA; DK
			00. Inap; no children under 12 in FU; wife/friend does not work; no wife/ friend; attend public school only; wife works at home only; V305=5 or V324=5 or V325=5,9 or V326,327=7,0

149

Variable Number	Tape Location		Conte	<u>ent</u>
329	722		G27.	Do you pay money for this?
(5529)	(9822)	4.8		1. Yes
		3.3		5. No
		0.1		9. NA; DK
		<u>91.9</u> 100.1		0. Inap; no children under 12 in FU; wife/friend does not work; no wife/ friend; attend public schools only V305=5 or 324=5 or 325=5,9 or V326,327=7,0
330	723-724		G28.	How much does that cost you per week?
(5530)	(9823-9824)			98. \$98 or more
				99. NA; DK
				00. Inap; does not cost anything; no children under 12 in FU; wife/friend does not work; no wife/friend; attend public schools only; V305=5 or V324=5 or V325=5,9 or V326,327=7,0 or V329=5,9
331 (5531)	725 (9825)		G29.	In the past year how many times did someone have to stay home from work to take care of the (children/child) because these arrange- ments broke down?
		0.0		1. Fairly often; 2 or more times a month
		0.1		2. Once a <u>month</u>
		0.7		3. Once in a while; 3-11 times per year
		1.7		4. Once or twice a year; rarely
		8.4		5. Never
		0.2		9. NA; DK
		88.9 100.0		 Inap; no children under 12 in FU; wife/ friend does not work; no wife/friend; V305=5 or V324=5 or V325=5,9

Variable <u>Number</u>	Tape Location	Content					
332 (5532)	726 (9826)		G30. Who was that? Was it you, your (wife/ friend), or someone else?				
		1.7	1. Wife/friend				
		0.2	2. Husband				
		0.2	3. Someone else				
		0.2	4. Combination of above; "it varied"				
		0.1	9. NA; DK				
		<u>97.5</u> 99.9	0. Inap. no children under 12 in FU; wife/ friend does not work; no one stayed home to care for children; V305=5 or V324=5 or V325=5,9; V331=5,9				
333 (5533)	727 (9827)		G31. How do you feel about your (wife/friend) working/the possibility of your (wife/ friend) working? Are you very much in favor of it, somewhat in favor of it, neither for or against it, somewhat against it, or very much against it?				
		17.6	1. Very much in favor				
		13.0	2. Somewhat in favor				
		12.6	3. Neither for nor against				
		7.5	4. Somewhat against				
		10.7	5. Very much against				
		0.5	8. DK				
		1.6	9. NA				
		<u>36.6</u> 100.1	0. Inap; V305=5				
334 (5534)	728-729 (9828-9829)		G32. About how much time does your (wife/friend) spend on housework in an average week? (I mean time spent cooking, cleaning, and doing other work abound the house)				
			98. 98 hours or more				
			99. NA; DK				
			00. Inap; none; V305=5				

Variable Number	Tape Location		Conte	nt
335 (5535)	730-731 (9830-9831)		G33.	About how much time do you (HEAD) spend on housework in an average week? (I mean time spent cooking, cleaning, and other work around the house)
				98. 98 hours or more
				99. NA; DK
				00. Inap; none
336 (5536)	732 (9832)		G35.	Does anyone else here in the household help with the housework?
		29.4		1. Yes
		22.3		5. No
		0.0		9. NA; DK
		<u>48.3</u> 100.0		0. Inap; only head or head and wife in FU; V149=01 or V149=02 and V152 GT 00
337 (5537)	733 (9833)	7.6 92.4	G52.	Did you (FAMILY) use government food stamps (commodity stamps) at any time in 1976? 1. Yes 2. No
		0.0 100.0		9. NA; DK
338 (5538)	734 (9834)		G56.	Many families who are eligible for food stamps do not get them, and we are interested in finding out why. Do you think you were eligible for food stamps at any time in 1976?
		8.5		1. Yes
		3.3		3. Maybe
		74.0		5. No
		5.5		8. DK
		1.0 <u>7.6</u> 99.9		 9. NA 0. Inap; family received food stamps; V337=1,9

Variable Number	Tape Location		Content	_	
339	735		<u>G57.</u> W	'hy d	idn't you (get/try to get) food stamps?
(5539)	(9835)	0.8	1		urchase price problem: "can't afford hem," "no money," "costs too much"
		0.5	2		onus value problem: "not a good deal," not worth it for the return"
	1.9	3	0	dministrative access problem: attitude of local officials, "too much red tape," have to stand in line too long"	
	2.1	4		efused: tried, but declared ineligible wy welfare officials	
	0.5	5	d	hysical access problem: transportation lifficulties, "too much gas," physical lisability, timing difficulties	
		0.4	б		informational access problem: "don't know ow to go about applying for them"
		4.7	7	. D	on't need them
		3.9	8	. A	ttitudinal factors: "don't like welfare"
	2.5	9		A; DK; "just don't know," "never bothered," ther	
		<u>82.6</u> 99.9	0	d	nap; family received food stamps; family did not think it was eligible for food tamps; V337=1,9 or V338=5,9

340 (5540)	736 (9836)		Н2.	1976	were your total receipts from farming in , including soil bank payments and odity credit loans
		0.1		1.	\$0-499 (include negative amounts here)
		0.0		2.	\$500-999
		0.1		3.	\$1000-1999
		0.0		4.	\$2000-2999
		0.1		5.	\$3000-4999
		0.1		б.	\$5000-7499
		0.1		7.	\$7500-9999
		1.1		8.	\$10,000 or more
		0.2		9.	NA; DK
		<u>98.2</u> 100.0		0.	Inap; not a farmer

Variable <u>Number</u>	Tape Location		Content
341 (5541)	737 (9837)		H5. Did you (R AND FAMILY) own a business at any time in 1976, or have a financial interest in any business enterprise?
		9.4	1. Yes
		90,5	5. No
		0.0 99.9	9. NA; DK
342 (5542)	738 (9838)		H6. IS it a corporation or an unincorporated business, or do you have an interest in both kinds?
		2.8	1. Corporation
		6.3	2. Unincorporated
		0.2	3. Both
		0.1	8. DK
		0.1	9. NA
		<u>90.6</u> 100.1	0. Inap; does not own a business; V341=5,9
343	739		H14. Interviewer Checkpoint
(5543)	(9839)	6.6	 Income from welfare, ADC, AFDC or supplemental security
		93.4 100.0	5. No such income
344 (5544)	740 (9840)		H15. Did welfare also help with your rent or other bills?
		1.0 5.2 0.5 <u>93.4</u> 100.1	 Yes No NA; DK Inap; no welfare, ADC, AFDC or supplemental security income; V343=5

Variable <u>Number</u>	Tape Location		Conte	ent
345 (5545)	741 (9841)	0.5	<u>H16.</u>	What did they pay for? 1. Rent, mortgage payment, property taxes
		0.5 0.2 0.0 0.1 0.1 0.0 <u>99.0</u> 99.9		 Rent, mortgage payment, property taxes Utilities Household appliances, furniture, clothing, personal items Car, bus fare, transportation Repairs to DU Food (other than food stamps) Medical bills Other NA; DK Inap; welfare did not help with bills; no welfare, ADC, AFDC, or supplemental security income; V343=5 or V344=5,9
346 (5546)	742 (9842)		Н17.	There is a public program called Medicaid (Medi-Cal, Medical Assistance, Welfare, Medical Services) which provides medical assistance to persons in need. During the past year, has anyone in the family received medical care which has been or will be paid for by Medicaid (Medi-Cal, Medical Assistance, Welfare, Medical Services)?
		4.8		1. Yes
		1.3		5. No
		0.5		9. NA; DK
		<u>93.4</u> 100.0		0. Inap; no welfare, ADC, AFDC or supple- mental security income; V343=5
347	743		H24.	Interviewer Checkpoint
(5547)	(9843)	21.3		1. Head/wife has income from social security
		<u>78.7</u> 100.0		5. No such income
348 (5548)	744 (9844)		Н25.	Do you (or your wife/friend) have Medicare from Social Security?
		16.3		1. Yes
		3.4		5. No
		1.7		9. NA; DK
		<u>78.7</u> 100.1		0. Inap; no Social Security; V347=5

Variable <u>Number</u>	Tape Location		Conte	nt
349	745		<u>H41.</u>	Interviewer Checkpoint
(5549)	(9845)	0.9		 Other family members with ADC, AFDC, Supplemental Security, or other welfare
		<u>99,1</u> 100.0		5. No such others
350 (5550)	746 (9846)		H42.	There is a public program called Medicaid (Medi-Cal, Medical Assistance, Welfare, Medical Services) which provides medical assistance to persons in need. During the past year, has anyone (else) in the family received medical care which has been or will be paid for by Medicaid (Medi-Cal, Medical Assistance, Welfare, Medical Services)?
		0.6		1. Yes
		0.2		5. No
		0.1 99.1		 9. NA; DK 0. Inap; no others with ADC, AFDC, Supple- mental Security or other welfare; V349=5
351 (5551)	747 (9847)		<u>H43.</u>	Interviewer Checkpoint
(,		3.8 <u>96.2</u> 100.0		 Other family members with Social Security No such persons
352 (5552)	748 (9848)		H44.	Does anyone (else) in the family have Medicare from Social Security?
		2.2		1. Yes
		0.8		5. No
		0.8 96.2 100.0		 9. NA; DK 0. Inap; no others with Social Security; V351=5
353 (5553)	749 (9849)		н45.	Did you get any other money in 1976like a big settlement from an insurance company, or an inheritance?
		6.4		1. Yes
		93.2		5. No
		0.4		9. NA; DK

Variable <u>Number</u> 354 (5554)	Tape <u>Location</u> 750 (9850)	1.2 1.0 1.2 0.6 0.6 0.4 0.7 1.1 0.1 <u>93.6</u> 100.5	<u>Conte</u> : <u>H46.</u>	<pre>hty much did that amount to in 1976? How much did that amount to in 1976? Less than \$500 \$ \$500-999 \$ \$1000-1999 \$ \$2000-2999 \$ \$3000-4999 \$ \$5000-7499 \$ \$5000-7499 \$ \$5000-7499 \$ \$10,000 or more \$ NA; DK Inap; V353=5,9</pre>
355 (5555)	751 (9851)	9.8 90.2 0.0 100.0	H47.	Do you help support anyone who doesn't live here with you? 1. Yes 5. No 9. NA; DK
356 (5556)	752 (9852)	5.6 2.5 0.8 0.4 0.2 0.1 0.0 0.1 0.0 90.3 100.0	<u>H48.</u>	<pre>How many? 1. One 2. Two 3. Three 4. Four 5. Five 6. Six 7. Seven 8. Eight or more 9. NA; DK 0. Inap; does not support others outside FU; V355=5,9</pre>
357 (5557)	753 (9853)	3.7 6.1 0.0 <u>90.2</u> 100.0	н50.	<pre>Were any of these people dependent on you for more than half of their total support? 1. Yes 5. No 9. NA; DK 0. Inap; does not support others outside FU; V355=5,9</pre>

Variable <u>Number</u>	Tape Location		Conte	nt
358	754		<u>H51.</u>	How many
(5558)	(9854)	2.2 0.8 0.2 0.1 0.0 96.3 99.9		 One Two Three Four Five Six Seven Eight or more NA; DK Inap; none; does not support others outside the FU; no one dependent for more than half of their support; V355=5,9 or V357=5,9
359 (5559)	755 (9855)	20.7 79.1 0.2 100.0	<u>H52.</u>	DO you belong to a labor union? 1. Yes 5. No 9. NA; DK
360 (5560)	756 (9856)		Н53.	Do you have a physical or nervous condition that limits the type of work or the amount of work you can do?
		19.7		1. Yes
		80.0		5. No
		0.3		9. NA; DK
361 (5561)	757 (9857)		н54.	Does it limit your work a lot, somewhat, or just a little?
		11.8		1. A lot
		3.8		3. Somewhat
		3.9		5. Just a little
		0.3 80.3 100.1		 9. NA; DK 0. Inap; does not have health problem; V360=5,9

Variable Number	Tape Location		Content
362 (5562)	758 (9858)	75.5 24.5 100.0	H55. Interviewer Checkpoint 1. FU includes people other than head 5. Head is only person in FU
363 (5563)	759 (9859)	6.5 68.3 0.8 <u>24.5</u> 100.1	H56. Is there anyone (else) in this family who requires a lot of extra care because of (his/her) condition? Yes No NA; DK Inap; one-person family; V362=5
364 (5564)	760 (9860)	0.2 3.1 2.2 0.1 0.3 0.1 0.3 0.1 <u>93.5</u> 99.8	H57. Who is that? (RELATION TO HEAD) 1. Husband of Head 2. Wife 3. Child, stepchild 4. Brother or sister 5. Mother or father 6. Grandchild or great-grandchild 7. In-law or other relative 8. Non-relative, including foster child 9. NA; DK relation 0. Inap; no one else needs extra care; one-person family; V362=5 or V363=5,9
365 (5565)	761-762 (9861-9862)		H57. Who is that? (AGE) 01. Up to 23 months old 98. Ninety-eight years old or more 99. NA; DK age 00. Inap; no one else needs extra care; V362=5 or V363=5,9
366 (5566)	763 (9863)	4.1 <u>95.9</u> 100.0	 J1. Interviewer Checkpoint 1. FU has new (wife/permanent friend) this year 5. FU has same (wife/permanent friend) as in 1976 or FU has no (wife/permanent friend) or FU has female head

160	

Variable Number	Tape Location		Cont	tent
367 (5567)	764-765 (9864-9865)		J2.	How many grades of school did your wife finish?
		$\begin{array}{c} 0.0\\ 0.1\\ 0.0\\ 0.2\\ 0.4\\ 0.8\\ 1.0\\ 3.3\\ 2.5\\ 4.1\\ 3.8\\ 28.7\\ 3.5\\ 4.5\\ 1.5\\ 5.2\\ 3.0\\ 0.2 \end{array}$		<pre>01. One 02. Two 03. Three 04. Four 05. Five 06. Six 07. Seven 08. Eight 09. Nine 10. Ten 11. Eleven 12. Twelve; GED 13. Thirteen 14. Fourteen 15. Fifteen 16. Sixteen 17. Seventeen or more 99. NA; DK</pre>
		<u>37.1</u> 99.9		00. Inap; none; no wife; V152=00
368 (5568)	766 (9866)	0.6 3.6 0.1 <u>95.7</u> 100.0	<u>J3.</u>	<pre>Did she have any other schooling? 1. Yes 5. No 9. NA; DK 0. Inap; has more than twelve years of school; no wife; V152=00 or V367=13-17,99</pre>
369 (5569)	767 (9867)	0.0	<u>J4.</u>	What other schooling did she have? 1. <u>Government or other subsidized program</u> <u>nonmilitary</u>)-Manpower training; Vista; Peace Corps; Poverty Program
		0.4		 <u>Job-specific (not codeable in 1)</u>Nurses' training; business school; welding; apprenticeship; repair course
		0.0		 <u>Company-specific</u> on-the-job training; company training program; army/navy training course
		0.1		7. Other
		0.1		 Vague; NA whether vocationally related; "college courses"

Variable Number	Tape Location		<u>Cont</u>	ntent
369 (5569)	767 (9867)	0.0 <u>99.4</u>	9. 0.	NA; DK Inap; had no other schooling; has more than
(Continued)		100.0		twelve years of school; no wife; V152=00 or V367=13-17,99 or V368=5,9
370	768		J6.	Does she have a college degree?
(5570)	(9868)	8.9		1. Yes
		8.8		5. No (include associate degree)
		0.1		9. NA; DK
		82.2		 Inap; has twelve or less grades school; no wife; V152=00 or V367=00-12,99
371	769		J7.	. Does she have any advanced degrees?
(5571)	(9869)	2.0		1. Yes
		6.7		5. No
		0.1		9. NA; DK
		<u>91.3</u> 100.1		 Inap; has no degree; has twelve or less grades of school; no wife; same wife as last year; V152=00 or V367=00-12,99 or V370=5,9

372 (5572)	770 (9870)	3U		w much education did your (wife's/friend's) ther have?
		4.8	1.	0-5 grades
		24.8	2.	6-8 grades; "grade school"
		6.8	3.	9-11 grades; some high school; junior high
		13.2	4.	12 grades; high school
		1.2	5.	12 grades plus nonacademic training
		3.5	б.	College but no degree; Associate's degree
		2.9	7.	College BA and no advanced degree mentioned; normal school; college degree; "college"
		2.0	8.	College and advanced or professional degree
		2.2	9.	NA; DK
		<u>38.8</u> 100.2	0.	Inap; no wife; V152=00

Variable Number	Tape Location		Content
373 (5573)	771 (9871)		J9. How much education did your (wife's/friend's) mother have?
		3.0 21.7 8.7 17.2 2.2 3.9 2.7 0.6	 0-5 grades 6-8 grades; "grade school" 9-11 grades; some high school 12 grades (completed high school); "high school" 12 grades plus nonacademic training; R.N. (no further elaboration) Some college, no degree; Associate's degree College BA and no advanced degree mentioned; normal school; R.N. with 3 years college; "college" College, advanced or professional degree, some graduate work; close to receiving degree NA; DK
		<u>38.5</u> 100.0	0. Inap; no wife; V152=00
374 (5574)	772-773 (9872-9873)		J10. How many years has she worked since she was 18? 01. One year or less 98. 90 years or more 99. NA; DK 00. Inap; none; wife/friend has never worked; no wife; V152=00
375 (5575)	774-775 (9874-9875)		J11. How many of these years did she work full time for most or all of the year? 01. One year or less 98. 98 years or more 99. NA; DK
			00. Inap; none; never worked; never worked full time; no wife; V152=00 or V374=00
376 (5576)	776-777 (9876-9877)		<pre>J12. During the years that she was not working full time, how much of the time did she work? 01. One percent 99. Ninety-nine percent 00. Inap; none; worked full time; never worked; no wife; V152=00 or V374=00</pre>

Variable Number	Tape Location		Conte	nt
377 (5577)	778 (9878)	1.0 3.4 <u>95.6</u> 100.0		<pre>Accuracy of V376 1. Minor assignment 2. Major assignment 0. Inap; no assignment; worked full time; never worked; no wife; V152=00 or V374=00</pre>
378 (5578)	779 (9879)	7.3 <u>92.7</u> 100.0		Whether or not FU has a new Head 1. FU has a new Head this year 5. FU has the same Head as in 1976
379 (5579)	780-781 (9880-9881)			Where did your mother and father grow up? <u>Father's State</u> 01-51. State, if United States 99. NA; DK state 00. Foreign country
380 (5580)	782-784 (9882-9884)			Father's Country xxx County, if United States; Country, if foreign 999 NA; DK
381 (5581)	785-786 (9885-9886)			Mother's State 01-51. State, if United States 99. NA; DK state 00. Foreign country
382 (5582)	787-789 (9887-9889)			<u>Mother's Country</u> xxx County, if United states; Country, if foreign 999 NA; DK

Variable Number	Tape Location		Conte	ent_	
383 (5583)	790 (9890)		КЗ.		t was your father's usual occupation n you were growing up?
		7.3		1.	Professional, technical and kindred workers
		4.2		2.	Managers, officials and proprietors
		6.1		3.	Self-employed businessmen
		6.0		4.	Clerical and sales workers
		19.2		5.	Craftsmen, foremen, and kindred workers
		15.0		б.	Operatives and kindred workers
		9.1		7.	Laborers and service workers, farm laborers
		22.2		8.	Farmers and farm managers
		10.4		9.	Miscellaneous (armed services, protective workers)
		0.4 99.9		0.	Inap; no father; dead; did nothing
384 (5584)	791 (9891)		К4.		nking of your first full-time regular), what did you do?
		9.6		1.	Professionals, technical and kindred workers
		1.4		2.	Managers, officials and proprietors
		0.7		3.	Self-employed businessmen
		17.6		4.	Clerical and sales workers
		8.1		5.	Craftsmen, foremen, and kindred workers
		19.9		б.	Operatives and kindred workers
		26.4		7.	Laborers and service workers, farm laborers
		3.7		8.	Farmers and farm managers
		8.8		9.	Miscellaneous (armed services, protective workers)
		<u>3.9</u> 100.1		0.	Inap; never worked; never worked full time

Variable Number	Tape Location		Content
385 (5585)	792 (9892)		K5. Have you had a number of different kinds of jobs, or have you mostly worked in the same occupation you started in, or what?
		36.4	 Have had a number of different kinds of jobs; mentions more than two kinds of jobs
		8.8	 Both; have had a number of different kinds of jobs but mostly the same occupation; mentions two kinds of jobs
		47.0	Mostly the same occupation; same job all of working life
		3.4 <u>4.5</u> 100.1	9. NA; DK 0. Inap; never worked; V384=0
			K6-K10. Ages of the three oldest children
386 (5586)	793-794 (9893-9894)		00-99 Age of Head's oldest child
387 (5587)	795-796 (9895-9896)		00-99 Age of Head's second oldest child
388 (5588)	797-798 (9897-9898)		00-99 Age of Head's third oldest child
389 (5589)	799-800 (9899-9900)		K6-K10. Total number of children of Head xx. Actual number of children 99. NA; DK 00. Inap; no children
390 (5590)	801 (9901)	18.1 0.6 0.3 0.1 14.4 0.2 0.0 0.8	<pre>K6-K10. Number of children Head had by age 25 1. One 2. Two 3. Three 4. Four 5. Five 6. Six 7. Seven 8. Eight or more</pre>

9. NA; DK

0. Inap; none

0.0

<u>66.2</u> 99.9

Variable Number	Tape Location		<u>Content</u>
391 (5591)	802 (9902)		K11. How many brothers and sisters did you (Head) have?
		15.5 17.2 15.4 11.4 8.7 6.8 5.3 12.3	 One Two Three Four Five Six Seven Eight or more
		1.8 <u>5.6</u> 99.9	9. NA; DK 0. Inap; none
392 (5592)	803 (9903)		K12. Did you have any brothers or sisters older than you?
		66.4 32.7	1. Yes 5. No; has no brothers or sisters; V391=0
		0.9	9. NA; DK
393 (5593)	804 (9904)		K13. Did you (Head) grow up on a farm, in a small town, in a large city, or what?
		27.6 36.4 31.8	 Farm; rural area; country Small town; any size town, suburb Large city; any size city
		2.7	 Other; several different places; combination of places
		$\frac{1.5}{100.0}$	9. NA; DK
			K14, K15. In what state and county was that?
394 (5594)	805-806 (9905-9906)		State in United States (01-51) 99. NA; DK state 00. Foreign country
395 (5595)	807-809 (9907-9909)		<u>County, if United States; country, if foreign</u> 999 NA; DK county

Variable Number	Tape Location		Content
396 (5596)	810 (9910)	52.227.310.06.10.90.30.00.12.9100.0	<pre>K14-16, (L4, L6) What other states or countries have you lived in? 1. One (lived in 1 region) 2. Two (lived in 2 regions) 3. Three 4. Four 5. Five 6. six 7. Seven 8. Eight or more 9. NA; DK</pre>

Region Code:

Northeast	North Central	Deep South	Other South
Connecticut Maine New Hampshire New Jersey New York Pennsylvania Rhode Island Vermont Massachusetts	Illinois Indiana Iowa Kansas Michigan Minnesota Missouri Nebraska North Dakota	Alabama Georgia Louisiana Mississippi South Carolina	Arkansas Delaware Florida Kentucky Maryland North Carolina Oklahoma Tennessee Texas
West	Ohio South Dakota Wisconsin		Virginia Washington D.C. West Virginia
Arizona California Colorado	Other English Spe	aking <u>Other No</u>	n-English Speaking
Idaho Montana New Mexico Nevada Oregon Utah Washington Wyoming	Alaska Australia Canada Hawaii New Zealand South Africa United Kingdom West Indies	All othe	rs

Variable Number	Tape Location		Content
397 (5597)	811 (9911)		K14-16, (L4, L6) In what state (or country) was that?
		$ \begin{array}{r} 42.0\\ 25.3\\ 11.7\\ 13.5\\ 2.0\\ 0.9\\ 0.5\\ 1.3\\ \underline{2.8}\\ 100.0\\ \end{array} $	 Lived in one state/country Lived in two states/countries Lived in three states/countries Lived in four states/countries Lived in five states/countries Lived in six states/countries Lived in seven states/countries Lived in eight or more states/countries NA; DK
398 (5598)	812 (9912)		K17. Have you ever moved out of a community where you were living in order to take a job somewhere else?
		24.1 64.6	1. Yes 5. No
		<u>11.3</u> 100.0	9. NA; DK
399 (5599)	813 (9913)		K18. (If "NO" to K17), Have you every turned down a job because you did not want to move?
		6.7 51.5	1. Yes 5. No
		6.4 <u>35.4</u> 100.0	 9. NA; DK 0. Inap; has never moved out of a community for another job; V398=5,9
400 (5600)	814 (9914)		K19. Were your parents poor when you were growing up, pretty well off, or what?
		38.1 38.5 18.4	 Poor Average; "it varied" Pretty well off
		<u>4.9</u> 99.9	9. NA; DK; didn't live with parents
401 (5601)	815 (9915)		K20-21. How much education did your father have? Could he read and write? (if less than 6 grades)
		0.9	0. Could not read or write; NA; DK grade and could not read or write
		8.0	1. 0-5 grades

Variable Number	Tape Location		Content	
401 (5601)	815 (9915)	46.5	2.	6-8 grades; "grade school"; DK but mentions could read and write
(Contin	ued)	9.4	3.	9-11 grades; some high school; junior high
		16.1	4.	12 grades; high school
		1.5	5.	12 grades plus nonacademic training
		5.2	6.	College but no degree, Associate's degree
		5.1	7.	College BA and no advance degree mentioned; normal school; college degree
		2.3	8.	College and advanced or professional degree
		<u>5.0</u> 100.0	9.	NA; DK to both K20 and K21
402 (5602)	816 (9916)			How much education did your (Head's) her have?
		0.7	0.	Cannot read or write; NA; DK grade and
		9.5	1.	0-5 grades
		28.9	2.	6-8 grades; "grade school"; DK but mentions could read and write
		10.8	3.	9-11 grades (some high school)
		27.6	4.	12 grades (completed high school); "high school"
		2.1	5.	12 grades plus nonacademic training; R.N. (no further elaboration)
		5.4	б.	Some college, no degree; Associate's degree
		3.8	7.	College BA and no advanced degree mentioned; normal school; R.N. with 3 years college; "college"
		1.2	a.	College, advanced or professional degree; some graduate work; close to receiving degree
		<u>10.1</u> 100.1	9.	NA; DK to both K22 and K23

403	817		К24.	Are	you	(Head)	а	veteran?
(5603)	(9917)	29.4 68.2		1. 5.	Yes No			
		<u>2.4</u> 100.0		9.	NA			

Variable Tape Number Location Content K25. How many years have you worked for money 404 818-819 (5604) (9918-9919) since you were 18? 01. One year or less 98. 98 years or more 99. NA; DK 00. Inap; none; never worked K26. How many of these years did you work full 405 820-821 time for most or all of the year? (5605) (9920-9921) 01. One year or less 98. 98 years or more 99. NA; DK 00. Inap; none; never worked; never worked full time; V404=00 K27. During the years that you were not working 406 822-823 full time, how much of the time did you (5606) (9922-9923) work? 01. One percent 99. Ninety-nine percent 00. Inap; none; worked full time; never worked; V404=00 K27. Accuracy of V406 407 824 (5607) (9924) 1.3 1. Minor assignment 2. Major assignment 4.1 0. Inap; no assignment; worked full time; 94.6 100.0 never worked; V404=00 K28. How many grades of school did you (Head) 408 825-826 finish? (5608) (9925-9926) 00. None 0.6 0.1 01. One 0.3 02. Two 0.9 03. Three 1.2 04. Four 1.0 05. Five 2.0 06. Six 07. Seven 2.1 08. Eight 8.6 4.0 09. Nine

Variable Number	Tape Location		Content
408 (5608) (Conti	825-826 (9925-9926) nued)	6.2 5.5 33.7	10. Ten 11. Eleven 12. Twelve; GED
		4.9 7.5 2.6 10.4 8.0	 Thirteen Fourteen Fifteen Sixteen Seventeen or more
		0.4 100.0	99. NA; DK
409 (5609)	827 (9927)	0.6 5.5 0.1 <u>93.8</u> 100.0	K29. Did you pet any other training? 1. Yes 5. No 9. NA; DK 0. Inap; finished more than six years of school; V408=07-99
410 (5610)	828 (9928)	0.0	<u>K30.</u> What was it? 1. <u>Government or other subsidized program</u> <u>(non-military</u>)Manpower training, Vista; Peace Corps; Poverty Program
		0.3	 Job-specific, not codeable in lnurses' training; business school; welding; apprenticeship; repair course
		0.1	 <u>Company-specific</u>on-the-job training; company training program; army or navy training program
		0.0 0.1 0.0 <u>99.4</u> 99.9	 Other Vague, NA whether vocationally related NA; DK Inap; got no other training; finished more than six years of school; V408=07-99 or V409=5,9
411 (5611)	829 (9929)	1.6 2.4	K31. Do you have any trouble reading? 1. Yes 5. No
		1.8 <u>94.2</u> 100.0	 NA; DK Inap; finished more than six years of school; V408=07-99

Variable Number	Tape Location		Conte	ent_
412 (5612)	830 (9930)	$ \begin{array}{r} 21.7 \\ 38.0 \\ 0.3 \\ \underline{40.0} \\ 100.0 \end{array} $	<u>K32.</u>	<pre>Did you have any other schooling? 1. Yes 5. No 9. NA; DK 0. Inap; finished less than seven or more than twelve years of school; 408=00-06, 13-99</pre>
413 (5613)	831 (9931)	0.4	<u>K33.</u>	<pre>What other schooling did you have? 1. Government or other subsidized program</pre>
		3.2 0.6 4.1 0.1 <u>78.3</u> 100.0		<pre>apprenticeship; repair course 3. <u>Company-specific</u> on-the-job training; company training program; army/navy training course 7. Other a. Vague; NA whether vocationally related; "college courses" 9. NA; DK 0. Inap; had no other schooling; finished less than seven or more than twelve</pre>
414 (5614)	832 (9932)	17.6 15.7 0.1 <u>66.5</u> 99.9	<u>K35.</u>	years of school; V408=00-06,13-99
415 (5615)	833 (9933)	5.7 11.8 0.2 <u>82.4</u> 100.1	<u>K36.</u>	<pre>Do you have any advanced degrees? 1. Yes 5. No 9. NA; DK 0. Inap; has no degree; finished twelve or less grades; V408=00-12,99 or V414=5,9</pre>

Raw Data

Variable Number	Tape Location		Content
416	834		K37. May we record your religious preference?
(5616)	(9934)	13.2 0.5	1. Yes 5. No
		0.4	9. NA; DK
		85.8 99.9	0. Same Head as 1975
417 (5617)	835 (9935)		K38, K39. Is your religious preference Protestant, Catholic, or Jewish, or what What denomination is that?
		20.5 12.5 1.9 4.5 6.5 7.2 8.9 22.4 4.4 11.3 100.1	 Baptist Methodist (including African Methodis Episcopalian Presbyterian Lutheran Bahai: Congregationalist; Dutch Reformed or Christian Reformed Latter Day Saints or Mormon; Unitarian or Universalist; Christian Church; Disciples of Christ; Evangelical and Reformed; Quaker or Society of Friends (Friends) United Church of Christ; Other Protestant denominations not included above; Protestant but NA; DK denomination Catholic Jewish NA; DK religious preference; other (greek Orthodox, Moslem); Refused to reveal religious preference
418 (5618)	836 (9936)	91.0 8.3 0.6 <u>0.1</u> 100.0	None; V416-5,9 <u>L1. Who was respondent? (Relation to Head)</u> 1. Head 2. Wife 7. Other than head or wife 9. NA

Variable Number	Tape Location		Content
419 (5619)	837 (9937)	$36.0 \\ 25.7 \\ 13.8 \\ 8.4 \\ 4.8 \\ 3.4 \\ 1.8 \\ 4.4 \\ 1.3 \\ 0.4 \\ 100.0$	<pre>L2. Number of calls 1. One 2. Two 3. Three 4. Four 5. Five 6. Six 7. Seven 8. Eight or more 9. NA 0. Mail interview</pre>
420 (5620)	838 (9938)	36.3 63.2 0.4	 L3. Is this address inside of the city limits of a city of 50,000 or more? 1. Yes 5. No 9. Interview from outside the continental United States
421 (5621)	839-841 (9939-9941)	99.9	L4. What city is that?
422 (5622)	842 (9942)	18.9 14.4 2.8 0.2 0.2 0.2 63.5 100.2	L5. Row far is this DU from the CENTER of that city? (CITY in L4) Less than 5 miles 5-14.9 miles 15-29.9 miles 30-49.9 miles 50 or more miles This interview from outside continental United States Inap; this address outside city limits of city of 50,000 or more V620=5,9
423 (5623)	843-845 (9943-9945)		L6. What is the nearest city of 50,000 or more?

(not available to insure confidentiality)

Variable Number	Tape Location		Content
424	846		L7. How far is this DU from the CENTER of that city?
(5624) (9	(9946)	(9946) 3.6 14.7 12.2 11.6 21.2	 Less than 5 miles 5-14.9 miles 15-29.9 miles 30-49.9 miles 50 or more miles
		$\begin{array}{r} 0.2 \\ \underline{36.6} \\ 100.1 \end{array}$	 9. This interview from outside continental United States 0. Inap; this address inside city limits of city of 50,000 or more V420=1,9
425 (5625)	847 (9947)		L8. Is this address inside the city limits of a city of 5,000 or more?
		33.6	1. Yes
		29.6 0.2	5. No
		<u>36.6</u> 100.0	 9. This interview from outside continental United States 0. Inap; this address inside city limits of city of 50,000 or more V420=1,9
			Generated Data
426	848-852		Total 1976 Family Money Income
(5626)	(9948-9952)		Summation of the following variables:
			V97 Taxable Income of Head and Wife V116 Total Transfers of Head and Wife V118 Taxable Income of Others V132 Total Transfers of Others
			00001. One dollar or less
			99999. \$99,999 or more
427	853-857		Total 1976 Labor Income of Head
(5627)	(9953-9957)		Summation of the following variables:
			<pre>V81 Labor Part of Farm Income V82 Labor Part of Business Income V83 Head's Wages Income V85 Head's Bonuses, Overtime, Commissions V86 Head's Income from Professional Practice or Trade V87 Labor Part of Roomer/Market Gardening Income</pre>
			99999. \$99,999 or more

Variable Number	Tape Location	Content
428 (5628)	858-862 (9958-9962)	Total 1976 Miscellaneous Transfers of Head and Wife (total transfers minus ADC and AFDC - V116 minus V103)
		xxxxx. Actual dollar amount of transfers
		99999. \$99,999 or more
429 (5629)	863-866	Total 1976 Family Money Income/Needs (1977)
	(9963-9966)	Total 1976 family money income (V426) divided by 1976 family needs (V57). This ratio is multi- plied by 1.25 for farmers (those coded 80 in V174 or V229) to adjust for lower food costs. This is the only measure of income to needs on this tape which makes this adjustment for farmers.
		xx.xx Actual income/needs ratio
		99.99 Income/needs ratio of 99.99 or more
430	867-870	Annual Food Standard
(5630) (9967-9970)	This variable is generated by multiplying the weekly food needs (V56) by 52 and then making the following adjustments for economies of scale: and 20 percent for one-person families, 10 percent for two-person families, 5 percent for three-person families and subtract 5 percent for five-person families and 10 percent for families with six or more persons.	
		xxxx. Food standard for 1977 family
		9999. Food standard of \$9,999 or more
431	871-874	1976 Average Hourly Earnings - Head
(5631)	(9971-9974)	1976 labor income of Head (sum V81-V83 and V85-V87)/1976 hours of work of Head (V32)
		xx.xx 1976 average hourly earnings
		00.00 Zero hourly earnings or Head did not work for money; (sum V81-V83 and V85-V87=00000 and V32 = 0000)
		99.99 \$99.99 per hour or more

Variable Number	Tape Location	Content
432	875-878	<u> 1976 Average Hourly Earnings - Wife</u>
(5632)	(9975-9978)	1976 labor income of Wife (V89)/1976 hours of work for money of Wife (V44)
		xx.xx 1976 average hourly earnings
		00.00 Zero hourly earnings; Wife did not work for money; no Wife; V152=00 or V89=00000 and V44=0000
433	879	Region at Time of 1977 Interview
(5633)	(9979)	 Northeast North Central South West Alaska, Hawaii Foreign Country
		9. NA
434 (5634)	880 (9980)	Region Where 1977 Head of Family Grew Up (about ages 6-16)
		 Northeast North Central South West Alaska, Hawaii Foreign Country
		9. NA region where 1977 Head grew up
435	881	Region Where Father of 1977 Head Grew Up
(5635)	(9981)	 Northeast North Central South West Alaska, Hawaii Foreign Country
		9. NA where father of 1977 Head grew up
436 (5636)	882 (9982)	Region Where Mother of 1977 Head Grew Up
		 North Central South West Alaska, Hawaii Foreign Country
		9. NA where mother of 1977 Head grew up

Variable Number	Tape Location	Content
437 (5637)	883 (9983)	Geographic Mobility: Where Head of Family Lived at Time of 1977 Interview Versus Where Grew Up
		1. Same state at both times (V3 = V394)
		 Same region but different state (V3 # V394 but V433 =V434)
		3. Different regions (V433 # V434)
		9. NA (V3 or V394 = 99)
438	884	Accuracy of 1976 Money Income Components
(5638)	(9984)	Sum of the following: V84 Accuracy: Head's wages income V88 Accuracy: Head's other labor income V90 Accuracy: Wife's labor income V98 Accuracy: Capital income V104 Accuracy: ADC/AFDC of Head and Wife V115 Accuracy: Other transfers of Head and Wife V119 Accuracy: Taxable income of others V133 Accuracy: Transfer income of others Sums greater than 9 were trancated at 9.
		Sum 0 1 2 3 4 5 6 7 8 8 9 or more
439 (5639)	885-886 (9985-9986)	Number of Minor Assignments Made in 1977 Interview Summation of the number of codes = 1 (minor assign- ment) in the accuracy variables in the variable sequence V18 through V133. xx.
440 (5640)	887-888 (9987-9988)	<u>Number of Major Assignments Made in 1977 Interview</u> Summation of the number of codes = 2 (major assign- ment) in the accuracy variables in the variable sequence V18 through V133.

xx.

Variable Number	Tape Location	Content
441	889-893	1977 Value Per Room of Dwelling Unit
(5641)	(9989-9993)	[V17 + (V25 + V29) x10] / V162
		(1977 (1977 (1977 value (number of house rent of rent rooms in value) paid) received) 1977)
		Homeowners: House value (V17)/number of rooms (V162)
		<u>Renters:</u> Dwelling value (assumed to be 10 times annual rent (V25)/number of rooms (V162)
		<u>Neither owns nor rents</u> : Dwelling value (sum of rent paid (V25) + value of rent received free in return for services (V29) x lo/number of rooms (V162)
		ххххх.
		99999. Number of rooms in dwelling not ascertained (V162 = 9)
442 (5642)	894 (9994)	Actual Minus Required Rooms for Family Number of rooms in dwelling unit (V162) minus number of rooms required for a family of given composition (V55) plus 3.
		 Shortage of three or more rooms Shortage of two rooms Shortage of one room Actual = required rooms One extra room Two extra rooms Three extra rooms Four extra rooms Five or more extra rooms Pive or more extra rooms NA actual number of rooms; V162 = 9
		9. NA actual number of rooms; V162 = 9
443 (5643)	895-896 (9995-9996)	Number of Persons Per Room (1977)
()	()	Number of people in family (V149)/number of rooms in dwelling (V162)
		x.x Number of persons per room
		9.9 NA number of rooms in dwelling or respondent shares room; V162 = 9, 0

Variable Number	Tape Location	Content
444 (5644)	897-898 (9997-9998)	Number of Adults (those aged 18 or older) in Family (1977)
		Number in family (V149) minus number of children (those aged 0-17) in family (V153).
		xx.
445 (5645)	899 (9999)	(Bkt. V150) Age of Head 1. Under 25 2. 25-34 3. 35-44 4. 45-54 5. 55-64
		6. 65 - 74 7. 75 and older 9. NA
446 (5646)	900 (10,000)	(Bkt. V152) Age of Wife 1. Under 25 2. 25-34 3. 35-44 4. 45-54 5. 55-64 6. 65-74 7. 75 and older
		9. NA 0. No wife
447 (5647)	901 (10,001)	<u>Head's Education</u> This variable is comparable to those of previous years.
		1. 0-5 grades (V408 = 00-05 and V411 ≠ 1)
		2. 6-8 grades; "grade school" (V408 = 06-08)
		3. 9-11 grades (V408 = 09-11)
		4. 12 grades; "high school" (V408 = 12 and 412 \neq 1)
		 12 grades plus nonacademic training (V408 = 12 and V412 = 1)
		 College but no degree (V408 = 13-15 or V408 = 16-17 and V414 ≠ 1)

Variable Number	Tape Location	<u>Content</u>
447 (5647) (Conti	901 (10,001) nued)	 College BA and no advanced degree (V408 = 16-17 and V414 = 1 and V415 ≠ 1)
(001101	nucu,	 College and advanced or professional degree (V408 = 16-17 and V415 = 1)
		9. NA; DK (V408 = 99)
		0. Cannot read or write, or has trouble reading or writing (V411 = 1)
448	902	Wife's Education
(5648)	(10,002)	This variable is comparable to those of previous years.
		1. 0-5 grades (V367 = 00-05)
		2. 6-8 grades; "grade school" (V367 = 06-08)
		3. 9-11 grades (V367 = 09-11)
		4. 12 grades; "high school" (V367 = 12 and V368 ≠ 1)
		 12 grades plus nonacademic training (V367 = 12 and V368 = 1)
		6. College but no degree (V367 = 13-15)
		7. College BA and no advanced degree (V367 = 16-17 and V370 = 1 and V371 \neq 1)
		 College and advanced or professional degree (V367 = 16-17 and V371 = 1)
		9. NA; DK (V367 = 99)
		0. Inap; no wife in FU
449 (5649)	903-905 (10,003-10,005)	1976 Federal Income Tax Low Income Credit - Head and Wife
		The Federal government again extended the one year "negative income tax" begun in 1975; this tax credit is available to low income wage earners with dependent children and who maintain a dwelling. (See V101 and Part I, Section 5 of this volume).
		This tax credit = the lesser of:
		a) 10% (V96 - (V94 + V95) or
		b) \$400 - 10% (V96-\$4,000), whichever is smaller, but not a negative number
		XXX. Tax credit dollars
		400. Maximum credit
		000. Zero tax credit; not eligible for credit

Variable Number	Tape Location		Content
450	906		Marital Status
(5650)	(10,006)		This version of marital status is comparable to 1968-1976 data; there are about 85 cases in 1977 that do not conform to this code on V302 (V5502)
			 Married or permanently cohabitating; spouse may be institutionalized and therefore not in the FU
			2. Single, never legally married
			3. Widowed
			4. Divorced
			5. Separated
			5. Separaced
451 (5651)	907 (10,007)		Decile on Total 1976 Family Money Income (V426)
(3031)	(10,007)	10.0	0. \$ 0- 3,714
		10.0	1. \$ 3,715- 5,959
		10.0	2. \$ 5,960- 7,999
		10.0	3. \$ 8,000-10,512
		10.0	4. \$10,513-12,999
		10.0	5. \$13,000-15,999
		10.0 10.0	6. \$16,000-19,199 7. \$19,200-23,499
		10.0	8. \$23,500-30,999
		10.0	9. \$31,000 or more
		100.0	
452 (5652)	908 (10,008)		Decile on Total 1976 Family Money Income/Needs V429
		10.0	0. 0.00-1.50
		10.0	1. 1.51-2.23
		10.0	2. 2.24-2.89
		10.0	3. 2.90-3.52
		10.0	4. 3.53-4.21
		10.0	5. 4.22-5.08
		10.0	6. 5.09-5.96
		10.0	7. 5.97-7.24
		10.0	8. 7.25-9.20

<u>10.0</u> 9. 9.21 or more 100.0

Variable <u>Number</u>	Tape Location	<u>Content</u> The following variable, V453 - V461, summate the actual number of children in the FU by various sex and age categories. Only persons whose relationship to Head are those of child, stepchild, grandchild, sibling or other relative, such as niece or nephew, are included. (Relationship to Head = 3, 4, 6, 7. This is an <u>individual-tape</u> variable.)
453 (5653)	909 (10,009	Number of Children of Both Sexes, Ages One and Two Years 0. None 1. One 2. Two 3. Three 4. Four 5. Five 6. Six 7. Seven 8. Eight 9. Nine or more
454 (5654)	910 (10,010)	Number of Children of Both Sexes, Ages Three through Five 0. None 1. One 2. Two 3. Three 4. Four 5. Five 6. Six 7. Seven 8. Eight 9. Nine or more
455 (5655)	911 (10,011)	Number of Children of Both Sexes, Ages Six through Thirteen 0. None 1. One 2. Two 3. Three 4. Four 5. Five 6. Six 7. Seven

- 7. Seven
- 8. Eight
 9. Nine or more

en through
through
en through
through

Variable <u>Number</u>	Tape Location	Content
460 (5660)	916 (10,016)	Number of Female Children, Ages Twenty-one through Twenty-nine
		 None One Two Three Four Five Six Seven Eight Nine or more
461 (5661)	917 (10,017)	Number of Male Children, Ages Twenty-one through Twenty-nine
		 None One Two Three Four Five Six Seven Eight Nine or more
462 (5662)	918 (10,018)	Race Since in 1977 most interviews were taken by tele- phone, this variable was copied from 1972 data; splitoffs' races were assumed to be the same as those of their main families.
		1. White 2. Black 3. Spanish-American
		7. Other 9. NA
463 (5663)	919 (10,019)	<u>Split Sample Filter</u> This variable is identical for each case to V2969, a 1972 variable which randomly divided the sample into four equal parts. Splitoffs have received the same number as their main families. 1. First quarter sample 2. Second quarter sample
		 Second quarter sample Third quarter sample
		4. Fourth quarter sample

V2410, V3010, V3410, V3810, V4310, V5210. 0. No change in family members 1. Change in members other than Head or Wife	Variable Number	Tape Location	Content
 The highest number coded in any of the following variables is reproduced here: V542, V1109, V180 V2410, V3010, V3410, V3810, V4310, V5210. No change in family members Change in members other than Head or Wife Head same, but Wife left/died and/or Head ha new Wife Wife from previous years became Head Female Head got marriedhusband (nonsample member) became Head Some sample member other than Head or Wife became Head Some female other than Head got married and nonsample member became Head Some female other than Head got married and nonsample member became Head Female Head with husband in institution in previous year(s) becomes Wife, as he comes home to be the Head of the FU Other 			
 465 921-922 (5665) (10,021-10,022) 1. Change in members other than Head or Wife 1. Change in members other than Head or Wife 2. Head same, but Wife left/died and/or Head have new Wife 3. Wife from previous years became Head 4. Female Head got marriedhusband (nonsample member) became Head 5. Some sample member other than Head or Wife became Head 6. Some female other than Head got married and nonsample member became Head 7. Female Head with husband in institution in previous year(s) becomes Wife, as he comes home to be the Head of the FU 8. Other 	(5001)	(10,020)	variables is reproduced here: V542, V1109, V1809,
 465 921-922 (5665) (10,021-10,022) Head same, but Wife left/died and/or Head have new Wife Head same, but Wife left/died and/or Head have new Wife Wife from previous years became Head Female Head got marriedhusband (nonsample member) became Head Some sample member other than Head or Wife became Head Some female other than Head got married and nonsample member became Head Female Head with husband in institution in previous year(s) becomes Wife, as he comes home to be the Head of the FU Other 			0. No change in family members
 new Wife 3. Wife from previous years became Head 4. Female Head got marriedhusband (nonsample member) became Head 5. Some sample member other than Head or Wife became Head 6. Some female other than Head got married and nonsample member became Head 7. Female Head with husband in institution in previous year(s) becomes Wife, as he comes home to be the Head of the FU 8. Other 465 921-922 1972 Updated Family Weight Updated to account for marriages to nonsample 			1. Change in members other than Head or Wife
 4. Female Head got marriedhusband (nonsample member) became Head 5. Some sample member other than Head or Wife became Head 6. Some female other than Head got married and nonsample member became Head 7. Female Head with husband in institution in previous year(s) becomes Wife, as he comes home to be the Head of the FU 8. Other 465 921-922 1972 Updated Family Weight Updated to account for marriages to nonsample 			
 Member) became Head Some sample member other than Head or Wife became Head Some female other than Head got married and nonsample member became Head Female Head with husband in institution in previous year(s) becomes Wife, as he comes home to be the Head of the FU Other Other 			3. Wife from previous years became Head
 became Head 6. Some female other than Head got married and nonsample member became Head 7. Female Head with husband in institution in previous year(s) becomes Wife, as he comes home to be the Head of the FU 8. Other 465 921-922 1972 Updated Family Weight (5665) (10,021-10,022) 1972 Updated Family Weight Updated to account for marriages to nonsample 			
<pre>nonsample member became Head 7. Female Head with husband in institution in previous year(s) becomes Wife, as he comes home to be the Head of the FU 8. Other 465 921-922 (5665) (10,021-10,022) 1972 Updated Family Weight Updated to account for marriages to nonsample</pre>			
465 921-922 (5665) (10,021-10,022)			_
465921-9221972 Updated Family Weight(5665)(10,021-10,022)Updated to account for marriages to nonsample			previous year(s) becomes Wife, as he comes
(5665) (10,021-10,022) Updated to account for marriages to nonsample			8. Other
(5665) (10,021-10,022) Updated to account for marriages to nonsample			
Updated to account for marriages to nonsample	465	921-922	1972 Updated Family Weight
	(5665)	(10,021-10,022)	
466923Whether Shortage or Surplus of Unskilled-(5666)(10,023)Labor in County, November 1977			
 Many more jobs than applicants More jobs than applicants Most people able to find jobs A number of unskilled workers unable to find jobs 			 More jobs than applicants Most people able to find jobs A number of unskilled workers unable to find
5. Many unskilled workers unable to find jobs 9. NA			5. Many unskilled workers unable to find jobs

Variable Number	Tape Location	Content
467 (5667)	924 (10,024)	How Does the Market for Unskilled <u>Females</u> Compare with the Market for Unskilled Males? November 1977
		 Better (more women able to find jobs) About the same Worse (fewer women able to find jobs) Much worse (many fewer women able to find jobs)
		9. NA
468 (5668)	925 (10,025)	How Does the Market for Unskilled Nonwhites Compare with the Market for Whites? November 1977
		 Better (more nonwhites able to find jobs) About the same Worse (fewer nonwhites able to find jobs) Much worse (many fewer nonwhites able to find jobs)
		9. NA
469 (5669)	926 (10,026)	What is the Typical Wage that an Unskilled Male Worker Might Receive?
		1. Under \$1.50 2. \$1.50 - 1.99 3. \$2.00 - 2.49 4. \$2.50 - 2.99 5. \$3.00 or more
		9. NA
470 (5670)	927 (10,027)	Difference between the Typical Hourly Wage Hate for an Unskilled Male and for an Unskilled Female. November 1977
		 No difference Females earn less than males by \$.0109 \$.1024 difference \$.2549 difference \$.5099 difference \$ \$1.00 or more Females earn more than males MA

Variable <u>Number</u>	Tape Location	Content
471 (5671)	928 (10,028)	Unemployment Rate in Respondent's County, November, 1977
(3071)		1. Under 2% 2. 2 - 3.9% 3. 4 - 5.9% 4. 6 - 8.9% 5. 9 - 10.0%

6. 10.1 - 12.0% 7. 12% or more

9. NA

The following variables are available in the ten-year merged tapes only.

Variable Number	Tape Location	Content
5672	10,029	1968-1969 Change in Marital Status
		1. 1968 Head and Wife or Head and Husband of Head remained married to each other in 1969.
		2. 1968 Head remained unmarried in 1969.
		3. 1968 Head and Wife or Head and Husband of Head were married in 1968; 1969 Head is one of these two individuals and divorced or separated. (Included here are cohabitors who have moved apart.)
		 1968 Head and Wife or Head and Husband of Head were married in 1968; 1969 Head is one of these two individuals and is widowed.
		 1968 Head was unmarried in 1968 but was married by 1969 and had either stayed Head, or become Wife or Husband of Head by 1969.
		 1968 Head and Wife or Head and Husband of Head were married in 1968, became divorced and remarried by 1969.
		 1968 Head and Wife or Head and Husband of Head were married in 1968, became widowed and remarried by 1969.
		 Other, including sons or daughters who split off
5673	10,030	1969-1970 Change in Marital Status
		 1969 Head and Wife or Head and Husband of Head remained married to each other in 1970.
		2. 1969 Head remained unmarried in 1970.
		3. 1969 Head and Wife or Head and Husband of Head were married in 1969; 1970 Head is one of these two individuals and divorced or separated. (Included here are cohabitors who have moved apart.)
		 1969 Head and Wife or Head and Husband of Head were married in 1969; 1970 Head is one of these two individuals and is widowed,

Variable Number	Tape Location	Con	tent
5673 10,030 (Continued)		5.	1969 Head was unmarried in 1969 but was married by 1970 and had either stayed Head, or become Wife or Husband of Head by 1970.
		6.	1969 Head and Wife or Head and Husband of Head were married in 1969, became divorced and remarried by 1970.
		7.	1969 Head and Wife or Head and Husband of Head were married in 1969, became widowed and remarried by 1970.
		8.	Other, including sons or daughters who split off.
	10.001	107	10 1071 Observe in Maritel Observe
5674	10,031	197	0-1971 Change in Marital Status 1970 Head and Wife or Head and Husband of
		1.	Head remained married to each other in 1971.
		2.	1970 Head remained unmarried in 1971.
		3.	1970 Head and Wife or Head and Husband of Head were married in 1970; 1971 Head is one of these two individuals and divorced or separated. (Included here are cohabitors who have moved apart.)
		4.	1970 Head and Wife or Head and Husband of Head were married in 1970; 1971 Head is one of these two individuals and is widowed.
		5.	1970 Head was unmarried in 1970 but was married by 1971 and had either stayed Head, or became Wife or Husband of Head by 1970.
		6.	1970 Head and Wife or Head and Husband of Head were married in 1970, became divorced and remarried by 1970.
		7.	1970 Head and Wife or Head and Husband of Head were married in 1970, became widowed and remarried by 1971.
		8.	Other, including sons or daughters who split off.
5675	10,032		1-1972 Change in Marital Status
		1.	1971 Head and Wife or Head and Husband of Head remained married to each other in 1972

2. 1971 Head remained unmarried in 1972.

Variable Number	Tape Location	Content	
5675 (Continu	10,032	3. 1971 Head and Wif Head were married of these two indi	e or Head and Husband of in 1971; 1972 Head is one viduals and divorced or uded here are cohabitors art.)
		Head were married	e or Head and Husband of in 1971; 1972 Head is individuals and is widowed.
		married by 1972 a	arried in 1971 but was nd had either stayed Head, Husband of Head by 1972.
			e or Head and Husband of in 1971, became divorced 1972.
			e or Head and Husband of in 1971, became widowed 1972.
		 8. Other, including split off. 	sons or daughters who
5676	10,033	<u> 1972-1973 Change in M</u>	arital Status
			e or Head and Husband of ried to each other in 1973.
		2. 1972 Head remaine	d unmarried in 1973.
		Head were married of these two indi	e or Head and Husband of in 1972; 1973 Head is one viduals and divorced or uded here are cohabitors art.)
		Head were married	e or Head and Husband of in 1972; 1973 Head is individuals and is widowed.
		married by 1973 a	arried in 1972 but was nd had either stayed Head, Husband of Head by 1973.
			e or Head and Husband of in 1972, became divorced 1973.
			e or Head and Husband of in 1972, became widowed 1973.
		8. Other, including split off	sons or daughters who

Variable Number	Tape Location	Content
5677	10,034	1973-1974 Change in Marital Status
		 1973 Head and Wife or Head and Husband of Head remained married to each other in 1974.
		2. 1973 Head remained unmarried in 1973.
		3. 1973 Head and Wife or Head and Husband of Head were married in 1973; 1974 Head is one of these two individuals and divorced or separated. (Included here are cohabitors who have moved apart.)
		4. 1973 Head and Wife or Head and Husband of Head were married in 1973; 1974 Head is one of these two individuals and is widowed.
		5. 1973 Head was unmarried in 1973 but was married by 1974 and had either stayed Head, or become Wife or Husband of Head by 1974.
		 1973 Head and Wife or Head and Husband of Head were married in 1973, became divorced and remarried by 1974.
		 1973 Head and Wife or Head and Husband of Head were married in 1973, became widowed and remarried by 1974.
		8. Other, including sons or daughters who split off.
5678	10,035	1974-1975 Change in Marital Status
5070	10,000	 1. 1974 Head and Wife or Head and Husband of Head remained married to each other in 1975.
		2. 1974 Head remained unmarried in 1975.
		3. 1974 Head and Wife or Head and Husband of Head were married in 1974; 1975 Head is one of these two individuals and divorced or separated, (Included here are cohabitors who have moved apart.)
		4. 1974 Head and Wife or Head and Husband of Head were married in 1974; 1975 Head is one of these two individuals and is widowed.
		5. 1974 Head was unmarried in 1974 but was

- married by 1975 and had either stayed Head, or become Wife or Husband of Head by 1975.6. 1974 Head and Wife or Head and Husband of
- Head were married in 1974, became divorced and remarried by 1975.

Variable Number	Tape Location	Content
5678 10,035 (Continued)		 1974 Head and Wife or Head and Husband of Head were married in 1974, became widowed and remarried by 1975.
		 Other, including sons or daughters who split off
5679	10,036	1975-1976 Change in Marital Status
		 1975 Head and Wife or Head and Husband of Head remained married to each other in 1976.
		2. 1975 Head remained unmarried in 1976.
		3. 1975 Head and Wife or Head and Husband of Head were married in 1975; 1976 Head is one of these two individuals and divorced or separated. (Included here are cohabitors who have moved apart.)
		 1975 Head and Wife or Head and Husband of Head were married in 1975; 1976 Head is one of these two individuals and is widowed.
		5. 1975 Head was unmarried in 1975 but was married by 1976 and had either stayed Head, or become Wife or Husband of Head by 1976.
		 1975 Head and Wife or Head and Husband of Head were married in 1975, became divorced and remarried by 1976.
		 1975 Head and Wife or Head and Husband of Head were married in 1975, became widowed and remarried by 1976.
		 Other, including sons or daughters who split off
5680	10,037	1976-1977 Change in Marital Status
		1. 1976 Head and Wife of Head and Husband of Head remained married to each other in 1977.
		2. 1976 Head remained unmarried in 1977.
		3. 1976 Head and Wife or Head and Husband of Head were married in 1976; 1977 Head is one of these two individuals and divorced or separated. (Included here are cohabitors who have moved apart.)
		4. 1976 Head and Wife or Head and Husband of

I. 1976 Head and Wife or Head and Husband of Head were married in 1976; 1977 Head is one of these two individuals and is widowed.

Variable Number	Tape Location	Content
5680 (Contin	10,037 ued)	5. 1976 Head was unmarried in 1976 but was married by 1977 and had either stayed Head, or become Wife or Husband of Head by 1977.
		6. 1976 Head and Wife or Head and Husband of

- Head were married in 1976, became divorced and remarried by 1977.
- 1976 Head and Wife or Head and Husband of Head were married in 1976, became widowed and remarried by 1977.
- Other, including sons or daughters who split off

PART 2: Ten-Year Individual Tape Code

The following are the codes for all ten years of individual unit tapes. The variable numbers and tape locations appearing first refer to the ten-year merged individual tape and those in parentheses to each single-year tape. Note that the <u>ten-year merged individual tape numbers</u> <u>differ from the five-, six-, seven-, eight- and nine-year numbers</u>. The family unit information appears first on all the individual unit tapes.

INDIVIDUAL TAPE CODE, 1968-1977

1968 INDIVIDUAL VARIABLES

Variable <u>Number</u>	Tape Location	Description
5681	10,038-10,042	1968 Interview Number
5682	10,043-10,046	<u>Family Number</u> First four digits of 1968 interview number.
5683	10,047	<u>Sub-family Number</u> Last digit of 1968 interview number.
5684	10,048-10,049	<pre>Individual Identification Number (Person Number): 1968 01 Head 02-30 Other family members in dwelling 31-50 Persons who have not yet moved into family 51-59 Children under 25 living away from home in army, school, or institutional housing 61 Husband in army, jail, or other institution 71 Husband separated, residing with another family, or located in another dwelling 81 Husband or other family member deceased between 1967 and 1968</pre>
5685	10,050-10,051 (751-752)	Age of Individual: 1968 01. One or under 02. Two Etc. 98. Ninety-eight or older 99. NA 00. Nonsample member who had not moved in by 1968

Variable Number	Tape Location	Description
5686	10,052	(B2 or B7) Sex of Individual
(442)	(753)	1. Male 2. Female
		0. Nonsample member who had not moved in by 1968
5687 (443)	10,053 (754)	(B2 or B7) Individual's Relation to Head of Family: 1968
		 Head Wife Son or daughter Brother or sister Father or mother Grandchild, niece, nephew, other relatives under 18 Other,. including in-laws, other adult relatives Husband of Head not in DU; deceased FU member NA Nonsample member who had not moved in by 1968
5688 (444)	10,054 (755)	(B3 or B9) In school now? (Whether individual in school at time of interview): 1968
		1. Yes (includes college, trade school)
		5. No
		9. NA
		0. Nonsample member who had not moved in by 1968
5689 (445)	10,055-10,056 (756-757)	(B4 or B10) Year of academic school completed by individual (if not still in school at time of interview): 1968
		00 Preschool; still in school; nonsample member who had not moved in by 1968
		01 One year of school completed
		16 College graduate
		99 BA

Variable Number	Tape Location	Description
5690 (446)	10,057 (758)	Whether individual moved into DU during year preceding 1968 interview
		(B11-B12) Has anyone moved into your household in the last year? (If yes) Who moved in?
		 Individual moved in during year preceding interview
		 Individual lived in dwelling for a year or more preceding interview; nonsample member who had not moved in by 1968.
5691	10,058	Type of Income Received by Individual: 1968
(447)	(759)	(J18, J21) Was that from wages, a pension, a business, interest, or what? What was that from?
		0. Individual received no income in 1967; non- sample member who had not moved in by 1968
		1. Earnings from work, business, farm
		 Transfer income only (Social Security, pensio welfare, unemployment compensation, alimony)
		 Asset income only (rent, interest, dividends royalties)
		4. More than one of the above types
		9. NA
5692 (448)	10,059-10,062 (760-763)	(J19) 1967 Total Money Income of Individual (in dollars)
		0000 Individual received no income in 1967 or was not in FU in 1968
		9998 \$9998 or more
		9999 NA
5693 (449)	10,063-10,066 (764-767)	(J23-J24) Hours Worked for Money by Individual in 1957
(/	(701 707)	0000 Individual did not work for money in 1967 or was not in FU in 1968
		0940 940 hours
		9999 NA

Variable Number	Tape Location	Description
5694 (450)	10,067 (768)	Whether Individual Shares in Family's Expenses: 1968
		(526) Does (he/she) share in the family expenses or what?
		1. Yes, shares
		3. Yes, shares but qualified
		5. No
		9. NA
		0. Inap.; individual received no income in 1967; individual was not in FU in 1968
5695	10,068	Whether Individual Likely to Move from DU: 1968
(451)	(769)	(527) Is (he/she likely to stay here with you or might (he/she) move away within the next few years?
		1. Yes, will stay here
		3. Pro-con, depends (will go to college)
		5. Will move away
		8. DK
		9. NA
		0. Inap.; no income; individual was not in FU in 1968
5696	10,069	Extra Earner Number: 1968
(452)	(770)	Other earners (other than Head or Wife) have been numbered in order by amount of earned income in ascending order with the earner having the largest income receiving the lowest number
		 Other with highest earned income Other with second highest income Etc.
		0. Individual received no income in 1967; individual is Head or Wife; individual was not in FU in 1968

1969 INDIVIDUAL VARIABLES

Variable Number	Tape Location	Descri	ption
5697	10,070-10,073		nterview Number
5057	10,070 10,075		
5698	10,074-10,075	Sequer	ce Number: 1969
(575)	(1039-1040)	01 02 03	First person listed Second person listed Etc.
		51-59	Individuals currently in an institution
		71-79	Individuals who moved out of the FU in 1968 or out of an institution and estab- lished their own household in 1968
		81-89	Individuals who died since last interview
		00	Individual has not yet moved into FU in 1969
5699	10,076-10,077	Person	1 Number
(576) (104	(1041-1042)	01-29	Individuals living in the FU last year
		31-39	Individuals who have moved into the sample during 1968
		51-59	Children under 25 who were living in institutions last year
		61	Spouse who was in an institution last year
		71	Spouse who was living in another household at the time of the interview last year but who had lived in the FU part of 1967
		00	Individuals who haven't yet moved into the FU

Variable Number	Tape Location	Description
5700	10,078	Relationship to Head; 1969
(577)	(1043)	 Head of family Wife Son or daughter (include stepchildren and foster children) Brother or sister of Head Father or mother of Head Grandchild or great-grandchild Other relative (include in-laws) Unrelated Husband of Head Individual has not yet moved into FU in 1969
5701 (578)	10,079-10,080 (1044-1045)	<u>Age: 1969</u> 01 One year or younger 02 Two years
		03 Three years
		Etc.
		98 Ninety-eight years or older
		99 NA
		00 Individual has not yet moved into FU in 1969
5702	10,081	Sex
(579)	(1046)	1. Male 2. Female
		0. Individual has not yet moved into FU in 1969
5703	10,082	Moved In or Moved Out: 1969
(580)	(1047)	0. Inap. (in family or in institution both years); individual had not moved in by 1969
		1. Moved in or born since last interview
		 Appeared (did not move in during 1968 but not included in FU last year, i.e. listing mistake last year)
		5. Moved out of FU in 1968 or out of an institu- tion and established own household in 1968
		6. Moved out of FU and into unstitution in 1968
		7. Died since last interview
		8. Disappeared (did not move out during 1968 but included in FU last year; or NA whether 5, 6, 7)

Variable Number	Tape Location	Description_
5704 (581)	10,083 (1048)	(A6, A7) Did any of the children stop going to school in 1968? Who was that?
		1. Yes, stopped going to school
		5. No, did not stop (not listed in A7)
		9. NA
		0. Individual has not yet moved into FU in 1969
5705 (582)	10,084-10,085 (1049-1050)	(G13-G16) About how much time does (he/she) spend on housework in the average week? - 1969
		00 None, Inap,; individual has not yet moved into FU in 1969
		01 One hour per week
		Etc.
		98 98 hours or more
		99 NA, DK
5706 (583)	10,086 (1051)	(H52a, H56, H59) Is this individual disabled or require extra care? - 1969
		1. Yes, is disabled 2. Yes, requires extra care
		5. No
		9. NA 0. Individual has not yet moved into FU in 1969
5707	10,087	(M2) Who was respondent? - 1969
(584)	(1052)	1. This individual was respondent
		5. This individual was not respondent
		9. NA
		0. Individual has not yet moved into FU in 1969

Variable Number	Tape Location	Description
5708 (585)	10,088 (1053)	(H19, H25) Was that from wages, a pension, a business or what? What was that from? - 1969
		 Inap., no income; individual has not yet moved into FU in 1969 Solely from earnings Solely from transfers Solely from asset earnings Some combination, more than one type NA
5709 (586)	10,089-10,093 (1054-1058)	(H19) Total money income of this individual: 1969
		00000 None, Inap., individual has not yet moved into FU in 1969
		99998 \$99,998 or more
		99999 NA
5710	10,094-10,097 (1059-1062)	(H21, H22) Hours worked last year: 1969
(587)		0000 Inap., did not work; individual has not yet moved into FU in 1969
		9998 9998 hours or more
		9999 NA
5711 (588)	10,098 (1063)	(H27) Does (he/she) share in the family's expenses or what? - 1969
		0. Inap., no income; individual has not yet moved into FU in 1969
		1. Yes, unqualified
		 Yes, qualified (a little; less than \$10 a week; sometimes)
		5. No
		9. NA

Variable Number	Tape Location	Description
5712 (589)	10,099 (1064)	(H28) Is (he/she) likely to move away within the next few years? - 1969
		0. Inap.; no income; individual has not yet moved into FU in 1969
		1. Yes, will move
		3. Pro-con, depends
		5. No, will stay
		7. Already moved out

8. DK
 9. NA

1970 INDIVIDUAL VARIABLES

Variable	Таре	
Number	Location	Description
5713	10,100-10,103	1970 Interview Number
5714 (519)	10,104-10,105 (903-904)	Sequence Number: 1970 01-49 Persons now in the family 51-59 Persons currently in an institution 71-79 Individuals who moved out of the FU or our of an institution in 1969 and
		established their own household 81-89 Individuals who died since the last interview 00 Individuals who were neither in FU nor movers-out in 1970
5715 (520)	10,106 (905)	<pre>Relationship of Person to Head: 1970 1. Head of family 2. Wife 3. Child, stepchild 4. Sibling 5. Parent 6. Grandchild, great-grandchild 7. In-laws or other relative 8. Nonrelative 9. NA relation 0. Individual was neither in FU nor a mover-out in 1970</pre>

Variable <u>Number</u> 5716 (521)	Tape <u>Location</u> 10,107-10,108 (906-907)	<pre>Description Age: 1970 01 One year or younger 02 Two years 03 Three years Etc. 98 98 years or older 99 NA 00 Individual was neither in FU nor a mover-out in 1970</pre>
5717 (522)	10,109 (908)	<pre>Sex 1. Male 2. Female 0. Individual was neither in FU nor a mover-out in 1970</pre>
5718 (523)	10,110 (909)	 Moved In or Moved Out: 1970 In family or in institution both years; neither in FU nor moved out in 1970 Moved in or born since last interview Appeared; did not move in during 1969, but included in FU last year (usually a listing error in 1969) Moved out of FU or institution in 1969 and established own household Moved out of FU and into an institution in 1969 Died since last interview Disappeared; did not move out in 1969 but included in FU last year
5719 (524)	10,111-10,112 (910-911)	Person Number This number is the same for each individual throughout the entire study. 01-29 Individuals living in the FU at the beginning of the study (in 1968) 31-39 Individuals who have moved into the sample 51-59 Children under 25 who were living in institutions at the beginning of the study

Variable Number	Tape Location	Description
5719 (524) (Conti	(910-911)	Spouse who was in an institution in 1968 61 when the study began 00 Individuals who had moved out by 1969 or who haven't yet moved in
5720 (525)	10,113 (912)	(A6-A7) Did any of the children stop going to school in 1969? Who was that? 1970 question
		1. Yes, stopped going to school
		5. No, did not stop
		9. NA
		0. Individual was neither in FU nor a mover-out in 1970
5721 (526)	10,114-10,115 (913-914)	(A8) What is the highest grade (he/she) finished? - 1970
		01 One grade 02 Two grades
		Etc.
		16 College graduate
		99 NA
		00 Inap.; did not stop school; not a child under 25; was neither in FU nor a mover-out in 1970
5722 (527)	10,116-10,117 (915-916)	(G14, G15, G17, G18) About how much time does (he/she) spend on housework in the average week? - 1970
		00 None; Inap.; individual was neither in FU nor a mover-out in 1970
		01 One hour per week
		Etc.
		98 98 hours or more
		99 NA, DK

Variable Number	Tape Location	Description
5723 (528)	10,118 (917)	(H56a-c, H62) Is this individual disabled or require extra care? - 1970
		 Yes, is disabled Yes, requires extra care
		5. No
		9. NA
		0. Individual was neither in FU nor a mover-out in 1970
5724	10,119	(M2) Who was respondent? - 1970
(529)	(918)	1. This individual was respondent
		5. This individual was not respondent
		9. NA
		0. Individual was neither in FU nor a mover-out out in 1970
5725	10,120 (919)	 (H1, H5, H8, H11a-k, H23) Was that from wages, a pension a business, or what? What was that from? - 1970 0. Inap., no income; neither in FU nor a mover- out in 1970 1. Solely from earnings (from work, business, farm) 2. Solely from transfers (Social Security, pensions, welfare, unemployment compensa- tion, alimony, ADC) 3. Solely from asset earnings (rent, interest, dividends, royalties) 4. Some combination, more than one type 9. NA
5726 (531)	10,121-10,125 (920-924)	<pre>(H22, H30) Total money income of this individual</pre>
		99999 NA

Variable Number	Tape Location	Description
5727	10,126-10,129	(H25, H26) Hours worked in 1969
(532)	(925-928)	0000 Inap., did not work; individual was neither in FU nor a mover-out in 1970
		9998 9,998 hours or more
		9999 NA
5728 (533)	10,130 (929)	(H31) Does (he/she) share in the family's expenses or what? - 1970
()		 Inap., no income; person is Head or Wife; person was neither in FU nor a mover-out in 1970 Yes, unqualified
		 Yes, qualified (a little; less than \$10 per week; sometimes)
		5. No
		9. NA
5729 (534)	10,131 (930)	(H32) Is (he/she likely to move away within the next few years? - 1970
		0. Inap., no income; person is Head or Wife; person was neither in FU nor a mover-out in 1970
		1. Yes, will move
		3. Pro-con, depends
		5. No, will stay
		7. Already moved out
		8. DK
		9. NA

Variable Number	Tape Location	Description
5730	10,132-10,135	1971 Interview Number
5731 (545)	10,136-10,137 (945-946)	 Sequence Number: 1971 01-49 Persons now in the family 51-59 Persons currently in an institution 71-79 Individuals who moved out of the FU or out of an institution in 1970 and established their own households 81-89 Individuals who died since the 1970 interview 00 Individuals who were neither in the FU nor movers-out in 1971
5732 (546)	10,138 (947)	Relationship of Person to 1971 Head Head of family; previous head Wife; previous wife Child, stepchild Sibling Parent Grandchild, great-grandchild In-laws or other relative Nonrelative Husband of Head (i.e., husband is not head of family) Individual was neither in the FU nor a mover-out in 1971
5733 (547)	10,139-10,140 (948-949)	Age: 1971 Ol One year or younger O2 Two years Etc. 98 98 years or older 99 NA O0 Individual was neither in FU nor a mover-out in 1971

Variable Number	Tape Location	Description
5734 (548)	10,141 (950)	<pre>Sex 1. Male 2. Female 0. Individual was neither in FU nor a mover-out in 1971</pre>
5735 (549)	10,142-10,143 (951-952)	Person Number This number is the same for each individual throughout the entire study. Individuals living in a sample family at the beginning of the study (in 1968) Individuals who moved into a sample family after 1968 Children under 25 who were living in institutions in 1968 Spouse who was in an institution in 1968 Individuals who had moved out by 1970 or who hadn't yet moved in
5736 (550)	10,144 (953)	 Moved In or Moved Out: 1971 0. In family or in institution both years; neither in FU nor a mover-out in 1971 1. Moved in or born since last interview 2. Appeared; did not move in during 1970 but not included in FU last year (usually a previous listing error) 5. Moved out of FU or institution in 1970 and established own household 6. Moved out of FU and into an institution in 1970 7. Died since last interview 8. Disappeared; did not move out in 1970 but included in FU last year
5737 (551)	10,145 (954)	 (A6-A7) Did any of the children stop going to school in 1970? Who was that? 1971 question 1. Yes, stopped going to school 5. No, did not stop 9. NA 0. Individual was neither in FU nor a mover-out in 1971

Variable Number	Tape Location	Description
5738 (552)	10,146-10,147 (955-956)	(A8) What is the highest grade (he/she) finished? - 1971
		01 One grade 02 Two grades
		Etc.
		16 College graduate or more
		99 NA
		00 Inap.; did not stop school; not a child under 25; was neither in FU nor a mover- out in 1971
5739 (553)	10,148-10,149 (957-958)	(G20, G23) About how much time does (he/she spend on housework in the average week? - 1971
		00 None; individual was neither in FU nor a mover-out in 1971 01 One hour per week
		Etc.
		98 98 hours or more
		99 NA, DK
5740 (554)	10,150 (959)	(H56a-c, H59, H62) Is this individual disabled or require extra care? - 1971
		1. Yes, is disabled 2. Yes, requires extra care
		5. No
		9. NA
		0. Individual was neither in FU nor a mover-out in 1971
5741	10,151	(M2) Who was respondent? - 1971
(555)	(960)	1. This individual was respondent
		5. This individual was not respondent
		0. Individual was neither in FU nor a mover-out in 1971

Variable Number	Tape Location	Description
5742 (556)	10,152 (961)	(H1, H5, H8, H11a-k, H19, H23) Source of individual's 1970 income
		 No income; individual was neither in FU nor a mover-out in 1971 Labor income only Transfer income only Asset income only Combination of 1 and 2; 1 and 3; 1,2, and 3; or 1 and 9 Combination of 2 and 3; 2 and 9; or 3 and 9 NA
5743 (557)	10,153-10,157 (962-966)	<pre>(H1-H30) Total 1970 money income of this individual This variable contains only labor income if the person is Head or Wife 00000 None; individual was neither in FU nor a mover-out in 1971 99998 \$99,998 or more</pre>
5744	10,158-10,161	99999 NA (H25, H26) Hours worked in 1970
(558)	(967-970)	0000 None; individual was neither in FU nor a mover-out in 1971 xxxx Number of hours worked in 1970 9999 NA
5745 (559)	10,162 (971)	 (H31) Does (he/she) share in the family's expenses or what? - 1971 0. Inap., no income; person is Head or Wife; person was neither in FU nor a mover-out in 1971 1. Yes, unqualified 3. Yes, qualified (a little less than \$10 per week; sometimes) 5 No 9. NA

Variable	Таре	
Number	Location	Description
5746 (560)	10,163 (972)	(H32) Is (he/she) likely to move away within the next few years? - 1971
		 Inap.; no income; person is Head or Wife; person was neither in FU nor a mover-out in 1971 Yes, will move
		3. Pro-con, depends
		5. No, will stay

7. Already moved out

8. DK

9. NA

Variable Number	Tape Location	Description_
5747	10,164-10,167	1972 Interview Number
5748	10,168-10,169 (990-991)	 <u>Sequence Number: 1972</u> 01-49 Individuals now in the family 51-59 Individuals currently in an institution 71-79 Individuals who moved out of the FU or out of an institution and established their own households since the 1971 interview 81-89 Individuals who died since the 1971 interview 00 Individuals who were neither in FU nor movers-out in 1972
5749 (580)	10,170 (992)	Relationship to Head: 1972 Head of family, previous head Wife; previous wife Son or daughter (include stepchildren and adopted children) Brother or sister of Head Father or mother of Head Grandchild or great-grandchild Other relative (include in-laws) Unrelated Husband of Head Individual was neither in FU nor a mover- out in 1972
5750 (581)	10,171-10,172 (993-994)	Age: 1972 Ol 23 months or less 98 98 years or older 99 NA OO Individual was neither in FU nor a mover- out in 1972

Variable Number	Tape Location	Description
5751 (582)	10,173 (995)	Sex 1. Male 2. Female 0. Individual was neither in FU nor a mover- out in 1972
5752	10,174-10,175 (996-997)	 Person Number 01-29 Individuals living in the FU for the first year 31-50 Individuals who have moved into the sample 51-59 Children under 25 who were living in institutions the first year 61 Spouse who was in an institution the first year 00 Individuals who had moved out by 1971 or who hadn't yet moved in
5753 (584)	10,176 (998)	 Moved In or Moved Out: 1972 Inap., in family or in institution both this year and last year; individual was neither in FU nor a mover-out in 1972 Moved in or born since last interview Appeared; did not move in since 1971 interview, but not included in FU last year (i.e., listing mistake last year) Moved out of FU in 1972 interview or out of an institution and established own household Moved out of FU and into an institution since 1971 interview Died since last interview Disappeared; did not move out since 1971 interview, but included in FU last year
5754 (585)	10,177 (999)	 (or NA whether 5, 6, 7) (A6, A7) Did any of the children stop going to school in 1971? Who was that? 1. Yes, child under 25 stopped going to school 5. No, did not stop (not listed in A7) 9. NA; DK, moved out and no information given 0. Individual was neither in FU nor a mover-out in 1972

Variable Number	Tape Location	Description
5755 (586)	10,178-10,179 (1000-1001)	(A8) What was the highest grade (he/she) finished? - 1972
(200)		01-12 First grade through twelfth grade 13 First year of college 14 Second year of college 15 Third year of college 16 College senior or graduate or more
		99 NA; DK
		00 Inap.; did not stop school; not a child under 25; neither in FU nor a mover-out in 1972
5756 (587)	10,180 (1002)	(C20 Who in the family did this work? (Additions and repairs) - 1972
		 Yes, this person did some of the work (listed in C20)
		5. No, this person did <u>not</u> do any of the work; in institution both years
		9. NA, moved out and no information given
		0. Individual was neither in FU nor a mover-out in 1972
5757 (588)	10,181-10,182 (1003-1004)	(G26, G29, G30) About how much time does (he/she) spend on housework in the average week? - 1972
		01 One hour per week 02 Two hours per week
		Etc.
		98 98 hours per week or more
		99 NA, DK; moved out and no information given
		00 Inap.; no hours per week; in institution both years; individual was neither in FU nor a mover-out in 1972
5758 (589)	10,183 (1005)	(H59, H63, H66) Is this individual disabled or require extra care? - 1972
		1. Yes, is disabled 2. Yes, requires extra care
		5. No, in institution both years
		9. NA, moved out and no information given
		0. Individual was neither in FU nor a mover-out in 1972

Variable Number	Tape Location	Description
5759	10,184	(N2) Who was respondent in 1972
(590)	(1006)	1. This individual was respondent
		5. This individual was not respondent
		9. NA
		0. Individual was neither in FU nor a mover-out in 1972
5760 (591)	10,185 (1007)	(H29) Was that from wages, a pension, a business or what? What was that from: - 1972
		 Solely from labor Solely from transfers Solely from assets Any combination with labor Any combination without labor
		9. NA, DK
		0. Individual had no income; individual was neither in FU nor a mover-out in 1972
5761 (592)	10,186-10,190 (1008-1012)	(H28, H36) Total money income of this individual for 1971
(0)2)		99998 \$99,998 or more
		99999 NA
		00000 Inap.; none; individual was neither in FU nor a mover-out in 1972
5762	10,191-10,194	(H31, H32) Hours worked in 1971
(593)	(1013-1016)	9998 9998 hours or more
		9999 NA
		0000 Inap.; none; individual was neither in FU nor a mover-out in 1972

Variable Number	Tape Location	Description
5763 (594)	10,195 (1017)	(H37) Does (he/she) share in family's expenses or what? 1972
		1. Yes, unqualified
		 Yes, qualified (a little, less than \$10 a week, sometimes)
		5. No
		9. NA
		0. Inap.; no income; individual was neither in FU nor a mover-out in 1972
5764	10,196	(H38) Is (he/she) likely to move away within
(595)	(1018)	the next few years? - 1972
		1. Yes, will move
		3. Pro-con, depends
		5. No, will stay
		7. Already moved out
		8. DK
		9. NA Inap.; no income; individual was neither
		Inap.; no income; individual was neither in FU nor a mover-out in 1972
5765	10,197-10,198	Completed Education
5705	10,127 10,1270	This variable contains the years of education
		as of 1972 for each individual other than the Head or Wife. (See family variable for educa- tion of Head and Wife.)
		01 One year 02 Two years 03 Three years
		Etc.
		16 College graduate
		98 Still in school
		99 NA
		00 No education or Head or Wife; neither in FU nor a mover-out in 1972

Variable Number	Tape Location	Description
5766	10,199	Type of Individual
		1. Sample member living in a panel family (or in an institution) in 1968 through 1972
		 Sample member born after 1968. The individ- ual data for these children contain zeros for the years before they were born.
		3. Sample member living in a panel family in 1968 but who subsequently died or moved out and was not followed. The individual records contain zeros for the years after these mem- bers left. Their weights are also zero. These individuals should be used only to generate 1968 family composition variables (e.g., the number of pre-school children).
		4. Nonsample member living with a panel family in 1972. Individual records for the years before these members moved in contain zeros. Their weights are also zero. These individ- uals should be used to generate 1972 family composition variables.
5767	10,200-10,201	1972 Individual Weight
		This variable makes adjustments for different non-response since the beginning of the study. It is nonzero only for sample members living

in the family in 1972 (see V4316). See Section II, Volume I, of this manual for a detailed description of the weighting procedure.

Variable <u>Number</u> 5768	Tape <u>Location</u> 10,202-10,205	Description 1973 Interview Number
5769 (316)	10,206-10,207 (586-587)	Sequence Number: 1973 01-49 Individuals now in family 51-59 Individuals currently in an institution 71-79 Individuals who moved out of the FU or out of an institution and established their own households since the 1972 interview 81-89 Individuals who died since the 1972 interview 00 Individuals who were neither in FU nor movers-out in 1973
5770 (317)	10,208 (588)	 Relationship to Head: 1973 1. Head of family; previous head 2. Wife; previous wife 3. Son or daughter (includes stepchildren or adopted children) 4. Brother or sister of Head 5. Father or mother of Head 6. Grandchild or great-grandchild 7. Other relatives (includes in-laws) 8. Unrelated 9. Husband of Head 0. Individual was neither in FU nor a moverout in 1973
5771 (318)	10,209-10,210 (589-590)	<u>Age: 1973</u> 01 23 months or less 98 98 years or older 99 NA 00 Individual was neither in FU nor a mover- out in 1973

Variable Number	Tape Location	Description
5772 (319)	10,211 (591)	Sex 1. Male 2. Female 0. Individual was neither in FU nor a mover- out in 1973
5773 (320)	10,212-10,213 (592-593)	<u>Person Number</u> 01-29 Individuals living in the FU for the first year 31-39 Individuals who have moved into the sample 51-59 Children under 25 who were living in institutions the first year
		 Spouse who was living in an institution the first year Individuals who had moved out of the FU by 1972 or who hadn't yet moved
5774 (321)	10,214 (594)	 Moved In or Moved Out: 1973 Inap., in family or in institution both this year and last year; neither in FU nor a mover-out in 1973 Moved in or born since last interview Appeared; did not move in since 1972 interview, but not included in FU in previous year (i.e., listing mistake in previous year) Moved out of FU or out of an institution and established own household in 1973 Moved out of FU and into an institution since 1972 interview Died since 1972 interview Disappeared; did not move out since 1972 interview, but included in FU in previous year (or NA whether 5, 6, 7)
5775 (322)	10,215 (595)	 (A2, A3) Did any of the children stop going to school in 1972? Who was that? 1. Yes, this child under 25 stopped going to school 5. No, did not stop (not listed in A3) 9. NA, DK (moved out and no information given 0. Individual was neither in FU nor a moverout in 1973

10,216-10,217 (596-597)	(A4) What was the highest grade (he/she) finished? - 1973
	01-12 First grade through 12th grade 13 First year of college 14 Second year of college 15 Third year of college 16 College senior or graduate or more
	99 NA, DK
	00 Inap.; did not stop school; not a child under 25; individual was neither in FU nor a mover-out in 1973
10,218-10,219 (598-599)	(G23, G27, G28) About how much time does (he/she) spend on housework in the average week? - 1973
	01 One hour per week or less 02 Two hours per week
	Etc.
	98 98 hours per week or more
	99 NA, DK; no hours per week; in institution both years
	00 Individual was neither in FU nor a mover-out in 1973
10,220	(L1) Who was respondent in 1973
(600)	 This individual was respondent This individual was not respondent
	9. NA
	O. This individual was neither in FU nor a mover-out in 1973
10,221 (601)	(H24) Was that from wages, a pension, a business, or what? What was that from? - 1973
	 Solely from labor Solely from transfers Solely from assets Any combination with labor Any combination without labor NA, DK Individual had no income; individual was neither in FU nor a mover-out in 1973
	(596-597) 10,218-10,219 (598-599) 10,220 (600)

Variable Number	Tape Location	Description
5780 (327)	10,222-10,226 (602-606)	(H23, H30) Total money income of this individual for 1972
		00009 \$99,998 or more
		99999 NA
		00000 Inap.; none; individual was neither in FU nor a mover-out in 1973
5781 (328)	10,227-10,230 (607-610)	(H26, H27) Hours worked in 1972 9998 9998 hours or more
		9999 NA
		0000 Inap.; none; individual was neither in FU nor a mover-out in 1973

Variable <u>Number</u> 5782	Tape <u>Location</u> 10,231-10,234	Description 1974 Interview Number
5783 (337)	10,235-10,236 (632-633)	Sequence Number: 1974 01-49 Individuals now in family 51-59 Individuals currently in an institution 71-79 Individuals who moved out of the FU or out of an institution and established their own households since the 1973 interview 81-89 Individuals who died since the 1973 interview 00 Individuals who were neither in FU nor movers-out in 1974
5784	10,237 (634)	 Relationship to Head Head of family; previous head Wife; previous wife Son or daughterincludes stepchildren and adopted children Brother or sister of Head Father or mother of Head Grandchild or great-grandchild Other relativeincludes in-laws Unrelated Husband of Head Individuals who were neither in FU nor movers-out in 1974
5785 (339)	10,238-10,239 (635-636)	Age: 1974 Ol 23 months or less 98 98 years or older 99 NA OO Individuals who were neither in FU nor movers-out in 1974

Variable <u>Number</u>	Tape Location	Description_
5786 (340)	10,240 (637)	<pre>Sex</pre>
5787 (341)	10,241-10,242 (638-639)	 Person Number 01-29 Individuals living in the FU the first year 31-39 Individuals who have moved into the sample 51-59 Children under 25 who were living in institutions the first year 61 Spouse who was in an institution the first year 00 Individual had moved out by 1973
5788 (342)	10,243 (640)	 Moved In or Moved Out: 1974 Inap., in family or in institution both this year and last year; individual who was neither in FU nor a mover-out in 1974 Moved in or born since last interview Appeareddid not move in since 1973 interview, but not included in FU last year (i.e., listing mistake last year) Moved out of FU or out of an institution and established own household in 1974 Moved out of FU and into an institution since 1973 interview Died since last interview Disappeareddid not move out since 1973 interview, but included in FU last year (or NA whether 5, 6, 7)
5789 (343)	10,244 (641)	 (A2, A3) Did any of the children stop going to school in 1973 or 1974? Who was that? 1. Yes, this child under 25 stopped going to school 5. No, did not stop (not listed in A3) 9. NA; DK (moved out and no information given) 0. Individual was neither in FU nor a mover-out in 1974

Variable Number	Tape Location	Description
5790	10,245-10,246	(A4) What was the highest grade (he/she) finished?
(344)	(642-643)	01-12 First grade through twelfth grade 13 First year of college 14 Second year of college 15 Third year of college 16 College senior or graduate or more
		99 NA, DK
		00 Inap.; did not stop school; not a child under 25; neither in FU nor a mover-out in 1974
5791 (345)	10,247-10,248 (644-645)	(G36, G39-G40) About how much time does (he/she) spend on housework in the average week?
		01 One hour per week or less
		98 98 hours per week or more
		99 NA, DK; moved out and no information given
		00 Inap.; no hours per week; in institution both years; neither in FU nor a mover-out in 1974
5792	10,249	(L1) Who was respondent?
(346)	(646)	1. This individual was respondent
		5. This individual was not respondent
		9. NA, DK
		0. This individual was neither in FU nor a mover- out in 1974
5793 (347)	10,250 (647)	(H24) Was that from wages, a pension, a business, or what? What was that from?
		 Solely from labor Solely from transfers Solely from assets Any combination with labor Any combination without labor NA, DK Inap.; no income; individual was neither in FU nor a mover-out in 1974.

Variable Number	Tape Location	Description
5794 (348)	10,251 (648)	(H24) Was that from wages, a pension, a business, or what? What was that from?
		1. All welfare income
		3. Some welfare income
		5. No welfare income
		9. NA; DK
		<pre>0. Inap.; no income; individual was neither in FU nor a mover-out in 1974</pre>
5795	10,252-10,256	(H23, H31) Total money income of this individual
(349)	(649-653)	99998 \$99,998 or more
		99999 NA
		00000 Inap.; none; individual was neither in FU nor a mover-out in 1974
5796	10,257-10,260 (654-657)	(H26, H27) Hours worked last year
(350)	(054-057)	9998 9998 hours or more
		9999 NA
		0000 Inap.; none; individual was neither in FU nor a mover-out in 1974

Variable Number	Tape Location	Description
5797	10,261-264	<u>1975 Interview Number</u>
5798 (439)	10,265-10,266 (787-788)	Sequence Number: 1975 01-49 Individuals now in family 51-59 Individuals currently in an institution 71-79 Individuals who moved out of the FU or out of an institution and established their own household since 1974 interview 81-89 Individuals who died since the 1974 interview 00 Individuals who were neither in FU nor movers-out in 1975
5799 (440)	10,267 (789)	 Relationship to Head Head of family; previous head Wife; previous wife Son or daughter - include stepchildren and adopted children Brother or sister of Head Father or mother of Head Grandchild or great-grandchild Other relative - include in-laws Unrelated Husband of Head Individual was neither in FU nor a mover-out in 1975
5800 (441)	10,268-10,269 (790-791)	Age: 1975 01 23 months or less 98 98 years or older 99 NA 00 Individual was neither in FU nor a mover-out in 1975

Variable Number	Tape Location	Description
5801 (442)	10,267 (792)	Sex 1. Male 2. Female 0. Individual was neither in FU nor a mover-out in 1975
5802 (443)	10,271-10,272 (793-794)	Person Number 01-29 Individual living in the FU the first year 31-39 Individuals who have moved into the sample 51-59 Children under 25 who were living in institutions the first year 61 Spouse who was in an institution the first year 00 Individual had moved out by 1974
5803 (444)	10,273 (795)	 <u>Marital Status</u> 1. First married pair in FU 2. Second married pair in FU 9. Ninth married pair in FU 0. Inap.; not married; spouse is not in FU; individual was neither in FU nor a mover-out in 1975
5804 (445)	10,274 (796)	 Moved In - Moved Out Inap in family or in institution both this year and last year; individual who was neither in FU nor a mover-out in 1975 Moved in or born since last interview Appeared - did not move in since 1974 interview, but not included in FU last year (i.e., listing mistake last year) Moved out of FU in 1975 interview or out of an institution and established own household Moved out of FU and into an institution since 1974 interview Disappeared - did not move out since 1974 interview, but included in FU last year (or NA whether 5, 6, 7)

Variable Number	Tape Location	Description
5805	10,275-10,276	Month Moved In or Out
(446)	(797-798)	<pre>01. January 02. February 03. March 04. April 05. May 06. June 07. July 08. August 09. September 10. October 11. November 12. December</pre>
		99. NA when moved in 00. Inap.; did not move in or out; splitoff; individual was neither in FU nor a mover-out in 1975
5806	10,277	Year Moved In or Out
(447)	(799)	2. 1972 3. 1973 4. 1974 5. 1975
		9. NA 0. Inap,; did not move in or out; splitoff; individual was neither in FU nor a mover-out in 1975
5807 (448)	10,278 (800)	(A2, A3) Did any of the children stop going to school in 1974 or 1975? Who was that?
	,	1. Yes, child under 25 stopped going to school
		5. No, did not stop (not listed in A3)
		9. NA; DK (moved out and no information given
		0. Individual was neither in FU nor a mover-out in 1975

Variable Number	Tape Location	Description
5808	10,279-10,280	(A4) What was the highest grade (he/she) finished?
(449)	(801-802)	01-12 First grade through twelfth grade 13 First year of college 14 Second year of college 15 Third year of college 16 College senior or graduate or more
		99 NA; DK 00 Inap.; did not stop school; not a child under 25; individual was neither in FU nor a mover-out in 1975
5809	10,281	(N1) Who was respondent?
(450)	(803)	1. This individual was respondent
		5. This individual was not respondent
		9. NA; DK
		0. This individual was neither in FU nor a mover-out in 1975
5810 (451)	10,282 (804)	(H30) Was that from wages, a pension, a business, or what? What was that from? - Taxable income
		1. Labor income (L)
		2. Asset income (A)
		3. Labor and asset (L, A)
		0. Inap.; no taxable income; individual was neither in FU nor a mover-out in 1975
5811 (452)	10,283 (805)	(H30, H37) Was that from wages, a pension, a business, or what? What was that from? - Transfer Income
		 ADC, AFDC Other welfare Social Security Other retirement pay, pensions, annuities Unemployment, workmen's compensation Alimony, child support Help from relatives Supplemental Security Income Any combination; other Inap.; no transfer incomeinclude movers- out if "No" to H27 or H40

Variable Tape Number Description Location (H29, H39) Total taxable income of this individual 5812 10,284-10,288 (453) (806-810) 99999 \$99,999 or more 00000 Inap.; none; individual was neither in FU nor a mover-out in 1975 10,289 Accuracy of taxable income for this individual 5813 (454) (811) 1. Minor assignment 2. Major assignment 0. Inap.; no assignment; individual was neither in FU nor a mover-out in 1975 (H29, H39) Total transfer income of this 5814 10,290-10,294 (812-816) individual (455) 99999 \$99,999 or more 00000 Inap.; none; individual was neither in FU nor a mover-out in 1975 5815 10,295 Accuracy of transfer income for this individual (456) (817) 1. Minor assignment 2. Major assignment 0. Inap.; no assignment; individual was neither in FU nor a mover-out in 1975 5816 10,296-10,299 (H32, H33) Hours worked last year (818-821) (457) 9999 9,999 hours or more 0000 Inap.; did not work; individual was neither in FU nor a mover-out in 1975 5817 10,300 Accuracy of this individual's work hours (458) (822) 1. Minor assignment 2. Major assignment 0. Inap.; no assignment; individual was neither in FU nor a mover-out in 1975

Variable Tape Description Number Location (H35, H36) Hours of unemployment last year 10,301-10,304 5818 (823-826) (459) 9999 9,999 hours or more 0000 Inap.; was not unemployed; individual was neither in FU nor a mover-out in 1975 Accuracy of this individual's unemployment hours 10,305 5819 (460) (827) 1. Minor assignment Major assignment 2. 0. Inap.; no assignment; individual was neither in FU nor a mover-out in 1975 Completed Education 5820 10,306-10,307 This variable contains the years or education as of 1975 for each individual other than the Head or Wife. 01 One year 02 Two years 03 Three years 16 College graduate 96 Twenty-four years old or younger in 1975 and in school 1968 through 1975 97 Less than 12 years of age in 1975 and either not in the family or preschool age in 1968 and has never stopped school 98 Age is at least 12 but no more than 24 and neither in school nor preschool age in 1968 and has never stopped school 99 Attended school in 1968 and turned 25 between 1969 and 1975 and had not stopped school by 25; mover-in who was 25 or older in 1975; age in 1975 was NA; other NA 00 No education; neither in FU nor a mover-out in 1975 1972 Individual Weight 5821 10,308-10,309 This variable is updated for movers in and out since 1972.

Variable Number	Tape Location	Description
5822	10,310-10,313	1976 Interview Number
5823 (814)	10,314-10,315 (1466-1467)	Sequence Number: 1976 01-49 Individuals now in family 51-59 Individuals currently in an institution 71-79 Individuals who moved out of the FU or out of an institution and established their own household since 1975 interview 81-89 Individuals who died since the 1975 interview 00 Individuals who were neither in FU nor movers-out in 1976
5824 (815)	10,316 (1468)	 Relationship to Head Head of family; previous head Wife; previous wife Son or daughter - include stepchildren and adopted children Brother or sister of Head Father or mother of Head Grandchild or great-grandchild Other relative - include in-laws Unrelated Husband of Head Individual was neither in FU nor a mover-out in 1976
5825 (816)	10,317-10,318 (1469-1470)	Age: 1976 01 23 months or less 98 98 years or older 99 NA 00 Individual was neither in FU nor a mover- out in 1976

Variable Number	Tape Location	Description
5826 (817)	10,319 (1471)	 Sex Male Female Individual was neither in FU nor a mover-out in 1976
5827 (818)	10,320-10,321 (1472-1473)	<u>Person Number</u> 01-29 Individuals living in the FU the first year 31-39 Individuals who have moved into the sample 51-59 Children under 25 who were living in institutions the first year
		61 Spouse who was in an institution the first year 00 Individual had moved out by 1975
5828 (819)	10,322 (1474)	<u>Marital Status</u> 1. First married pair in FU 2. Second married pair in FU
		 9. Ninth married pair in FU 0. Inap.; not married; spouse is not in FU; individual was neither in PU nor a mover- out in 1976
5829 (820)	10,323 (1475)	 Moved-In - Moved-Out 0. Inap.; in family or in institution both this year and last year; individual who was neither in FU nor a mover-out in 1976 1. Moved in or born since last interview 2. Appeared - did not move in since 1975 interview, but not included in FU last year (i.e., listing mistake last year)
		 Moved out of FU in 1976 interview or out of an institution and established own household Moved out of FU and into an institution since 1975 interview

Variable <u>Number</u>	Tape Location	Description
5829 (820) (Conti	10,323 (1475) nued)	 Died since last interview Disappeared - did not move out since 1975 interview, but included in FU last year (or NA whether 5, 6, 7)
5830 (821)	10,324-10,325 (1476-1477)	<pre>Month Moved In or Out 01. January 02. February 03. March 04. April 05. May 06. June 07. July 08. August 09. September 10. October 11. November 12. December 99. NA when moved in 00. Inap.; did not move in or out ; splitoff; individual was neither in FU nor a mover- out in 1976</pre>
5831 (822)	10,326 (1478)	<pre>Year Moved In or Out 2. 1972 3. 1973 4. 1974 5. 1975 6. 1976 9. NA 0. Inap.; did not move in or out; splitoff; individual was neither in FU nor a mover-out in 1976</pre>
5832 (823)	10,327 (1479)	 (A2, A3) Did any of the children stop going to school in 1975 or 1976? Who was that? 1. Yes, child under 25 stopped going to school 5. No, did not stop (not listed in A3) 9. NA; DK (moved out and no information given) 0. Individual was neither in FU nor a mover-out in 1976.

Variable <u>Number</u>	Tape Location	Description
5833	10,328-10,329	(A4) What was the highest grade (he/she) finished?
(824)	(1480-1481)	01-12 First grade through twelfth grade 13 First year of college 14 Second year of college 15 Third year of college 16 College senior or graduate or more
		99 NA; DK 00 Inap.; did not stop school; not a child under 25; individual was neither in FU nor a mover-out in 1976
5834 (825)	10,330-10,331 (1482-1483)	(G7, G11 - Heads' Questionnaire and B1 - Wives' Questionnaire)
		Time Spent on Housework in an average week by this individual
		01. One hour or less
		98. Ninety-eight hours or more 99. NA; DK
		00. Inap.; none; mover-out in 1976 file; individual was neither in FU nor a mover-out in 1976
5835 (826)	10,332 (1484)	(H49, H51-52 - Heads' Questionnaire and A25 - Wives' Questionnaire)
		Whether this individual requires extra care or has physical or nervous disabilities
		1. This person requires extra care
		5. This person does not require extra care
		9. NA; DK
		0. Inap.; mover-out in 1976 file; individual was neither in FU nor a mover-out in 1976
5836	10,333	(Ml) Who was respondent?
(827)	(1485)	1. This individual was respondent
		5. This individual was not respondent
		9. NA; DK
		0. This individual was neither in FU nor a mover-out in 1976

Variable Number	Tape Location	Description
5837 (828)	10,334 (1486)	(H29, H37) Was that from wages, a pension, a business, or what? What was that from? - Taxable income
		 Labor income (L) Asset income (A) Labor and asset (L, A)
		0. Inap.; no taxable income; individual was neither in FU nor a mover-out in 1976
5838 (829)	10,335-10,339 (1487-1491)	(H28, H38) Total taxable income of this individual
		99999 \$99,999 or more
		00000 Inap.; none; individual was neither in FU nor a mover-out in 1976
5839 (830	10,340 (1492)	Accuracy of taxable income for this individual
(830		1. Minor assignment 2. Major assignment
		 Import abbrgament; Inap.; no assignment; individual was neither in FU nor a mover-out in 1976
5840	10,341-10,344 (1493-1496)	(H31-H33) Hours worked last year
(831)		9999 9,999 hours or more
		0000 Inap.; did not work; individual was neither in FU nor a mover-out in 1976
5841 (832)	10,345 (1497)	Accuracy of this individual's work hours
		2. Major assignment
		0. Inap.; no assignment; individual was neither in FU nor a mover-out in 1976
5842	10,346-10,349 (1498-1501)	(H34, H35) Hours of unemployment last year
(833)		9999 9,999 hours or more
		0000 Inap.; was not unemployed; individual was neither in FU nor a mover-out in 1976

Variable Number	Tape Location	Description
5843 (834)	10,350 (1502)	 Accuracy of this individual's unemployment hours 1. Minor assignment 2. Major assignment 0. Inap.; no assignment; individual was neither in FU nor a mover-out in 1976
5844 (835)	10,351 (1503)	(H29, H37) Was that from wages, a pension, a business, or what? What was that from? - Transfer Income
		 ADC, AFDC Other welfare Social Security Other retirement pay, pension, annuities Unemployment, workmen's compensation Alimony, child support Help from relatives Supplemental Security Income Any combination; other
		0. Inap.; no transfer income; individual was neither in FU nor a mover-out in 1976
5845 (836)	10,352-10,356 (1504-1508)	(H28, H38) Total transfer income of this individual 99999 \$99,999 or more
		00000 Inap.; none; individual was neither in FU nor a mover-out in 1976
5846 (837)	10,357 (1509)	Accuracy of transfer income for this individual 1. Minor assignment 2. Major assignment 0. Inap.; no assignment; individual was neither in FU nor a mover-out in 1976

Variable Number	Tape Location	Description
5847 (472)	10,358-10,361 (929-932)	1977 Interview Number
5848	10,362-10,363	Sequence Number: 1977
(473)	(933-934)	01-49 Individuals now in family
		51-59 Individuals currently in an institution
		71-79 Individuals who moved out of the FU or out of an institution and established their own household since 1976 interview
		81-89 Individuals who died since the 1976 interview
		00 Individuals who were neither in FU nor movers-out in 1977
5849 (474)	10,364 (935)	Relationship to Head Head of family; previous head Wife; previous wife Son or daughter - include stepchildren and adopted children Brother or sister of Head Father or mother of Head Grandchild or great-grandchild Other relative - include in-laws Unrelated Husband of Head Individual was neither in FU nor a mover- out in 1977
5850 (475)	10,365-10,366 (936-937)	Age: 1977 01 23 months or less 98 98 years or older 99 NA 00 Individual was neither in FU nor a mover- out in 1977

Variable Number	Tape Location	Description
5851 (476)	10,367 (938)	Sex 1. Male 2. Female 0. Individual was neither in FU nor a mover- out in 1977
5852 (477)	10,368-10,369 (939-940)	Person Number 01-29 Individuals living in the FU for the first year 31-39 Individuals who have moved into the sample 51-59 Children under 25 who were living in institutions the first year 61 Spouse who was in an institution the first year 00 Individual had moved out by 1976
5853 (478)	10,370 (941)	<pre>Marital Status 1. First married pair in FU 2. Second married pair in FU 9. Ninth married pair in FU 0. Inap.; not married; spouse is not in FU; individual was neither in FU nor a mover- out in 1977</pre>
5854 (479)	10,371 (942)	 Moved-In - Moved Out Inap.; in family or in institution both this year and last year; individual was neither in FU nor a mover-out in 1977 Moved in or born since last interview Appeared - did not move in since 1976 interview, but not included in FU last year (i.e., listing mistake last year) Moved out of FU in 1976 interview or out of an institution and established own household Moved out of FU and into an institution since 1976 interview Died since last interview Disappeared - did not move out since 1976 interview, but included in FU last year (or NA whether 5, 6, 7)

Variable Number	Tape Location	Description
5855 (480)	10,372-10,373 (943-944)	<pre>Month Moved In or Out 01. January 02. February 03. March 04. April 05. May 06. June 07. July 08. August 09. September 10. October 11. November 12. December 99. NA when moved in</pre>
		00. Inap.; did not move in or out since last interview; splitoff; individual was neither in FU nor a mover-out in 1977
5856 (481)	10,374-10,375 (945-946)	<pre>Year Moved In or Out 76. 1976 77. 1977 99. NA 00. Inap.; did not move in or out since last interview; splitoff; individual was neither in FU nor a mover-out in 1977</pre>
5857 (482)	10,376 (947)	 (A2, A3) Did any of the children stop going to school in 1976 or 1977? Who was that? 1. Yes, child under 25 stopped going to school 5. No did not stop (not listed in A3) 9. NA; DK (moved out and no information given) 0. Individual was neither in FU nor a mover- out in 1977

Variable Number	Tape Location	Description
5858	10,377-10,378	(A4) What was the highest grade (he/she) finished?
(483)	(948-949)	01-12 First grade through twelfth grade 13 First year of college 14 Second year of college 15 Third year of college 16 College senior or graduate or more
		99 NA; DK
		00. Inap.; did not stop school; not a child under 25; individual was neither in FU nor a mover-out in 1977
5859 (484)	10,379-10,380 (950-951)	(G32, G33, G37) About how much time does (he/she) spend on housework in an average week?
		 01. One hour or less 98. Ninety-eight hours or more 99. NA; DK 00. Inap.; none; mover-out in 1977 file; individual was neither in FU nor a mover-out in 1977
5860 (485)	10,381 (952)	 (H53) Do you have any physical or nervous condition that limits the type of work or the amount of work you can do? (H56-57) Is there anyone (else) in this family who requires a lot of extra care because of (his/her) condition? Who is that?
		1. This person requires extra care; this person is Head and answered "Yes" to H53
		5. This person does not require extra care; this person is Head and answered "No" to H53
		9. NA; DK
		0. Inap.; mover-out on 1977 file; individual was neither in FU nor a mover-out in 1977
5861	10,382	(L1) Who was respondent?
(486)	(953)	1. This individual was respondent
		5. This individual was not respondent
		9. NA
		0. This individual was neither in FU nor a mover-out in 1977

Individual

Variable Number	Tape Location	Description
5862 (487)	10,383 (954)	(H29, H37) Was that from wages, a pension, a business or what? What was that from? - Taxable income
		 Labor income Asset income Labor and asset
		0. Inap.; not taxable income; individual was neither in FU nor a mover-out in 1977
5863 (488)	10,384-10,358 (955-959)	(H28, H38) Total taxable income of this individual 99999 \$99,999 or more
		00000 Inap.; none; individual was neither in FU nor a mover-out in 1977
5864 (489)	10,359 (960)	Accuracy of taxable income for this individual 1. Minor assignment 2. Major assignment
		0. Inap.; no assignment; individual was neither in FU nor a mover-out in 1977
5865	10,390-10,393 (961-964)	(H31, H32) Hours worked last year
(490)		9999 9,999 hours or more
		0000 Inap.; did not work; individual was neither in FU nor a mover-out in 1977
5866 (491)	10,394 (965)	Accuracy of this individual's work hours
		 Minor assignment Major assignment
		0. Inap.; no assignment; individual was neither in FU nor a mover-out in 1977
5867 (492)	10,395-10,398 (966-969)	(H34, H35) Hours of unemployment last year
		9999 9,999 hours or more
		0000 Inap.; was not unemployed; individual was neither in FU nor a mover-out in 1977

Individual

Variable <u>Number</u>	Tape Location	Description
5868 (493)	10,399 (970)	 Accuracy of this individual's unemployment hours 1. Minor assignment 2. Major assignment 0. Inap.; no assignment; individual was neither in FU nor a mover-out in 1977
5869 (494)	10,400-10,401 (971-972)	 (H29, H37) Was that from wages, a pension, a business or what? What was that from? - Transfer Income 01. ADC, AFDC only 02. Other welfare only 03. Social Security only 04. Other retirement pay, pensions, annuities only 05. Unemployment only 06. Workmen's compensation only 07. Child support only 08. Help from relatives only 09. Supplemental Security Income only 10. Other only 15. Any combination 00. Inap.; no transfer income; individual was neither in FU nor a mover-out in 1977
5870 (495)	10,402-10,406 (973-977)	(H28, H38) Total transfer income of this individual 99999 \$99,999 or more 00000 Inap., none; individual was neither in FU nor a mover-out in 1977
5871 (496)	10,407 (978)	Accuracy of transfer income for this individual 1. Minor assignment 2. Major assignment 0. Inap., no assignment; individual was neither in FU nor a mover-out in 1977

Variable Number	Tape Location	Description
5872	10,408-10,409	1977 <u>Revised</u> Person Number
5873	10,410-10,411	1972 Updated Individual Weight
		Updated for all children born into the sample; these children have received the updated 1972 family weight (V464)

SECTION III

INDEXES

In this tenth-year documentation, four variable indexes are included which attempt to organize the data for easy reference. The first is an alphabetical arrangement by topic of family data only, with the pertinent variables listed. The second index is a list of 1977 family data in order by variable number, with comparable 1968-76 variables and a special column for 1976 wives' information. Thirdly, there is an individual index similar in format to the family numerical one described above. The last index compares questions in Sections D, E, and F of the questionnaire. However, these variable numbers are valid & for the ten-year merged tape. Although all of these have been checked and double-checked, the possibility remains that there may still be errors. Therefore, we cannot warn the user strongly enough to <u>please use these only in conjunction with the tape</u> <u>code</u>.

These indexes list variable numbers only. For those who are using tape location format, a listing of the dictionary (found before the data on a standard file) will give a quick reference of the tape locations corresponding to each variable number.

Part 1: Alphabetical Index of Ten-Year Family Code

Since this index is a compilation of all variables on the 1968-1969-1970-1971-1972-1973-1974-1975-1976-1977 merged family-unit tape, no individual data are included, and the only change variables included are those for 1968-1969. All raw data and generated variables are to be found in alphabetical order by topic. Cross-referencing was attempted, although this may not be as complete as the user would wish. No attempt was made to describe variables in detail, since this is the purpose of the tape code, and this index is meant to be used only in conjunction with that invaluable document.

There are sixteen exceptions: change in family composition and in marital status between 1968-1969, 1969-1970, 1970-1971, 1971-1972, 1972-1973, 1973-1974, 1974-1975, 1975-1976, and 1976-1977.

All accuracy codes can be found under the "Accuracy" heading rather than under a specific topic such as "Housing." Note that such terms as "head or "wife" do not necessarily designate the same person in the data from different years. Hence, if the user wishes demographic information about the head of the unit at the end of the panel period, he must use that given in the latest year's data.

Instructions for use:

Variables	1-439	1968	data
Variables	441-1013	1969	data (including 1968-69 change variables)
Variables	1101-1627	1970	data
Variables	1801-2344	1971	data
Variables	2401-2978	1972	data
Variables	3001-3303	1973	data
Variables	3401-3729	1974	data
Variables	3801-4230	1975	data
Variables	4301-4707	1976	Head's data
Variables	4708-5027	1976	Wife's data
Variables	5028-4106	1976	generated data
Variables	5107-5112	1976	county data
Variables	5201-5873	1977	data

The listings of each year's data are separated by semicolons (;), e.g.: V97; V551; V1234; V1937; V2537; V3090; V3505; V3917; V4401; V5313 1968 1969 1970 1971 1972 1973 1974 1975 1976 1977

When there are not seven years' variables for a certain topic, the "blank" in the sequence was ignored, e.g.:

V498;	V1919;	V4392
1969	1971	1976

Abbreviations:

(Bkt) bracket--where both fields and their brackets are present, the bracket is for the immediately preceding variable, e.g., V229 & V230(Bkt) (V230 is V229's bracket)

^{*}Skips in numerical sequence are due to dummy variables separating each year's data.

- (Chg) change variable (1968-1969 only*)--the change variables are listed at the end of the 1969 variables, e.g., V's 513-515 & V1001 (Chg)
- (Dec) decile--the deciles immediately follow their relevant variables

Cross-references are notated "HEADING, Subheading," with semicolons separating the different topies, e.g.:

(see also INCOME, Labor; WELL-OFFNESS MEASURES, Net Real Minus Housing).

^{*}The family composition changes V542, V1109, V1809, V2410, V3010 V3410, V3810, V4310, and V5210 and the marital status changes V5672-V5689 are, of course, exceptions.

ALPHABETICAL INDEX OF TEN-YEAR FAMILY CODE

ACCURACY CODES Additions & Repairs, dollars saved, V17;V463;V1136;V1837;V2437 payments on, V19 Alcohol, Annual Amount Spent On, V34;V497;V1172;V1873;V2473 Cars amount saved on repair of, V25;V446;V1119;V1820;V2420 hours spent repairing, V27;V448;V1121;V1822;V2422 insurance payments, V21 payments on, V23 value of, V444;V117;V1818;V2418 Cigarettes, Amount Spent On, V36;V499;V1174;V1875;V2475 Contributions to Support of Outside Dependents, V531 Employment History head, percent of time worked in non-full-time years, V3436;V4144; V4633;V5607 wife, percent of time worked in non-full-time years, V3434;V4113; V4992;V5576 Finances, V365 Flakey Data Code, V818 Food eating out, amount spent on, V507;V1186;V1887;V2481;V3446;V3854;V4369; V5274 food stamps, amount saved, in previous year, V46;V511;V1184;V1885;V2479; V3444;V3852;V4365;V5278 food stamps, amount saved, last month, V3847;V4360;V5270 food stamps, amount spent, in previous year, V3850;V4363;V5276 food stamps, amount spent, last month, V3845;V4358;V5268 meals at work or school, amount saved, V505;V1182;V1883;V2488 meals at work or school, amount spent, V503;V1178;V1879;V2484 other free, amount saved on, V513;V118;V1889;V2490 raising and canning, amount saved on, V40;V509;V1180;V1881;V2486 used at home, amount spent, V38;V501;V1176;V1877;V2477;V3442;V3842; V4335;V5272

```
ACCURACY CODES (cont.)
     Free Housing, Rental Value of, (see Rent, Value of Free Housing, this
        section)
     Hours
          home production, V62
          housework, see below
          illness of head, V52;V468;V1141;V1842;V2442;V3030;V3426;V3826;
                           V4337;V5237
          illness of others, V4335,V4722;V5235;V5247
          illness of wife, V4724;V5249
          nonleisure, average for major adults, V366;V880;V1578;V2290;V2917
          strike, of head, V4341;V5238
          strike, of wife, V4726;V5251
          unemployment, of head, V50;V470;V1143;V1844;V2444;V3032;V3428;V3828;
                                 V4339;V5241
          unemployment, of wife, V3834;V4728;V5253
          work for pay
               of head, V48;V466;V1139;V1840;V2440;V3028;V3424;V3824;V4333;
                        V5233
               of head and wife, V66
               of others, V's 68 & 70
               of wife, V54;V476;V1149;V1850;V2450;V3036;V3432;V3832;V4345;
                        V5245
    Home Improvement (see Additional Repairing, this section)
    House Value, V7;V450;V1123;V1824;V2424;V3022;V3418;v3818;V4319;v5218
    Housing (see House Value; Mortgage; Rent; Value if Rented, annual, all
              in this section)
    Housework
          child care, cost of, V56;V1165;V1866;V2466
         head, V4351;V5263
         head & wife, hours, V60
         husband, hours, V484;V1157;V1858;V2458;V3040;V3452;V4351
          others in FU, hours, V64;V486;V1159;V1860;V2460;V3042;V3454;V4353;
                               V5265
          others outside FU, hours, V58;V488;V1163;V1862;V2462
          others outside FU, cost, V490;V1161;V1864;V2464
         wife, V4712;V5261
         wife or unmarried head, hours, V482;V1155;V1856;V2456;V3038;V3450
```

ACCURACY CODES (cont.) Income ADC, AFDC, head & wife, V90;V524;V1210;V1912;V2513;V3066;V3478; V3878;v4393;v5304 contributions, help from relatives, V91 labor head, V85;V515;V1197;V1898;V2499;V3052;V3464;V3864;V4378; V5288 others, V3892;V4407;V5319 wife, V86;V517;V1199;V1900;V2501;V3054;V3466;V3866 money components, V364;V879;V1577;V2289;V2916;V3284;V3704;V4183; V5059;V5638 nondollar, V367 real, V881;V1579;V2291;V2918 taxable nonlabor head & wife, V87;V519;V1206;V1907;V2508;V3061;V3473;V3873;V4387 others, V's 88,89;V522;V1223;V1925;V2526;V3079;V3491;V3895 transfer head & wife, V90;V526;V1219;V1921;V2522;V3075;V3487;V3888;V4403;V5315 others, V528;V1226;V1928;V2529;V3082;V3494;V3906;V4420;V5333 wages and salaries, head, V1192;V1893;V2494;V3047;V3459;V3859;V4374;V5284 wife, V4380;V5290 Mortgage payments, annual, V9,V454;V1127;V1828;V2428;V4323;V5222 remaining principal, V319;V452;V1125;V1826;V2426;V4321;V5220 Number of Assignments major, V883;V1581;V2293;V2920;V3286;V3705;V4185;V5061;V5640 V882;V1580;V2292;V2919;V3285;V3706;V4184;V5060;V5639 minor, Payments, V29 Quality of Match, (see FAMILY COMPOSITION) Rent, annual V11;V456;V1129;V1830;V2430;V3024;V3420;V3820;V4327;V5226 Rent, imputed, V321 Rent, value of free housing, V13;V458;V1131;V1832;V2432;V3026;V3422; V3822;V4331;V5230 Repairs (see Additions and Repairs, this section) Sewing, savings on, V42 Travel to Work head cost, V472;V1145;V1846;V2446 hours, V474;V1147;V1848;V2448;V3034;V3430;V3836;V4343;V5243

ACCURACY CODES (cont.) wife cost, V478;V1151;V1852;V2452 hours, V480;V1153;V1854;V2454;V3830;V4730 Utilities, annual, V15;V461;V1134;V1835;V2435 ACHIEVEMENT MOTIVATION Component Variables, V2759-V2774 Score, V2950 ADC, AFDC (see INCOME, ADC, AFDC) ADDITIONS AND REPAIRS DONE ON DWELLING UNIT Amount Saved On, V16;V462;V1135;V1836;V2436 Complexity of all A & R, V108;V598;V1269;V1974 of A & R done by family, V109;V600;V1271;V1976;V2573 Payments On, V18 Relationship to Head of Family Member Who Did A & R, V2574 Whether Done, V107;V597;V1268;V1973 Whether Done by Family, V599;V1270;V1975;V2572 Whether Money Owed On, V110 AGE (see also DEMOGRAPHIC DATA, Number of Children, Number of Females, Number of Males) Brother, Head's Oldest Living, V569;V1469&V1607(Bkt);V2180;V2806 Children, month and year born youngest month, V4802 year, V4803 second youngest month, V4804 year, V4805 third youngest month, V4806 year, V4807 fourth youngest month, V4808 year, V4809 fifth youngest month, V4810 year, V4811 sixth youngest month, V4812

year, V4813

AGE (cont.)

seventh youngest month, V4814

year, V4815

oldest month, V4816

year, V4817

```
number head had by age 25, V566;V1466;V2177;V2803;V3229;V3651;V4126;V4670;v5590 number wife had by age 25, V4800;
```

oldest

```
head, V562;V1462;V2173;V2799;V3225;V3647;V4122;V4666;V5586
```

wife, V4796

second oldest

```
head, V563;V1463;V2174;V2800;V3226;V3648;V4123;V4667;V5587
```

wife, V4797

third oldest

head, V564;V1464;V2175;V2801;V3227;V3649;V4124;V4668;V5588

wife, V4798

youngest in FU, V120;V1013;V1243;V1946;V2546;V3099;V3512;V3925;V4440;V5354

whether, under 12, in FU, V3190;V3612;V4771&V4837;V5524

whether, under 25, in FU, V555;V1244;V1947;V2547;V3100;V3513;V3926;V4441;V5355

Couple, V371(Bkt)

difference in, V372(Bkt)

mean of, V370

Head, V117&V368(Bkt);V1008&V1009(Bkt);V1239;V1942&V2319(Bkt);V2542&V2934(Bkt); V3095&V3298(Bkt);V3508&V3718(Bkt);V3921&V4196(Bkt);V4436&V5072(Bkt); V5350&V5645 (Bkt)

at birth of first child, V138&V380(Bkt)

at first marriage, V240&V379(Bkt)

Others

disabled, V750;V1416;V2128;V2724

requiring extra care, V754;V1420;V2132;V2728

Sister, Head's Oldest Living, V573;V1473&V1608(Bkt);V2184;V2810

Wife, V118&V369(Bkt);V1011&V1012(Bkt);V1241;V1944&V2320(Bkt);V2544&V2935(Bkt); V3097&V3299(Bkt);V3510&V3719(Bkt);V3923&V4197(Bkt);V4438&V4743&V5073(Bkt); V5352&V5646(Bkt)

whether over $50\,,\ V4829$

whether under 45, V612

ALCOHOL

Amount Spent On, V33&V167(Bkt);V496&V624(Bkt)&V964(Chg);V1171;V1872;V2472 Whether Included in Food, V168;V625 AREA DATA (Variables 2337-2343 contain information about the state and county in which the family lived in 1970. Variable 2344 pertains to the (See also COUNTY DATA for 1970 Census information for 1968 county) respondent's 1968 and 1974 county) AFDC Per Recipient, V2338 Budget Indexes food, V2340 housing, V2341 total, V2339 transportation, V2342 Hourly Wage for Unskilled Temporary Labor, V413;V1626;V's1622-1623;V's2334-2335; V's2963-2964;V's3307-3308;V's3727-3728;V's4228-4229;V's5110-5111; V's5569-5670 Market for Unskilled Labor, V412;V1625;V1619;V1620;V's2331-2333;V's2960-2962; V's3304-3306;V's3724-3726;V's4225-4227;V's5107-5109; V's5666-5668 Old Age Assistance (OAA) Per Recipient, V2337 Public Welfare Per Capita, V415;V's2343,2344 School Expenditure Per Student, V416 Unemployment Rate, V414&V417(Chg);V1624&V1627;V2336;V3309;V3729;V4230;V5112;V5671 ARMED SERVICES (see also DEMOGRAPHIC DATA, Armed Services) Whether Veteran, V315;V769;V1487;V2199;V2825;V3243;V3665;V4140;V4683;V5603 ASSETS Cars, Value of, V145&V375(Bkt);V443&V886(Bkt);V1116&V1584(Bkt);V1817&V2296(Bkt); V2417&V2923(Bkt) House Value (see HOME OWNERSHIP) Income head business, V1201(Bkt);V1902(Bkt);V2503(Bkt);V3056(Bkt);V3468(Bkt); V3868(Bkt);V4382;V5292 farm, V1200(Bkt);V1901(Bkt);V2502(Bkt);V3055(Bkt);V3467(Bkt); V3867(Bkt);V4381;V5291 roomers, etc., V1202(Bkt);V1903(Bkt);V2504(Bkt);V3057(Bkt); V3469(Bkt);V3869(Bkt);V4383;V5293 rent, dividends, interest, etc., V255(Bkt);V703(Bkt);V1203(Bkt); V1904(Bkt);V2505(Bkt);V3058(Bkt); V3470;V3870(Bkt);V4384;V5295 others, V3894;V4408(Bkt);V5320(Bkt) wife, V1204(Bkt);V1905(Bkt);V2506(Bkt);V3059(Bkt);V3471(Bkt);V3871(Bkt); V4385;V5296

ASSETS (cont.) Reserve Fund Position, Family, V875;V1571;V2283;V2910 Savings whether, V737;V1403;V2115;V2712;V4080 whether current savings balance more than two months' income, V738;V1404; V2116;V2713;V4081 whether savings balance ever greater than two months' income, V739;V1405; V2116;V2714;V4082 ASSIGNMENTS (see ACCURACY CODES) ATTITUDE INDEXES (see also BACKGROUND INDEXES; BEHAVIOR INDEXES; FEELINGS SECTION) Aspiration-Ambition, V390&V's421-423;V900&V972(Chg);V1597;V2309;V2942 Efficacy and Planning, V388&V419;V897&V970(Chq);V1594;V2306;V2939 Horizons expressed, V391;V904&V966(Chq);V1601;V2313;V2946 self-reported, V392 Trust-Hostility, V389&V420;V898&V971(Chg);V1595;V2307;V2940 AUTOS (see CARS) BACKGROUND INDEXES Background Problems, V385 Current Handicaps, V386 Employment Problems, V384 BACKGROUND INFORMATION (see BACKGROUND INDEXES; DEMOGRAPHIC DATA; EARLY ENVIRONMENT; PARENTS; SIBLINGS) BEHAVIOR INDEXES Connectedness to Potential Sources of Help, V393;V905&V967(Chg);V1602; V2314;V2947 Economizing, V396&V's428-432;V902&V974(Chg);V1599;V2311;V2944 Money Earning Acts, V394;V906&V968(Chq);V1603;V2315;V2948 Real Earning Acts, V395&V's424-427;V901&V973(Chg);V1598;V2310;V2943 Risk Avoidance, V397&V's433,434;V903&V975(Chq);V1600;V2312;V2945 Scramble for Work, V421;V899;V1596;V2308;V2941 BIRTH CONTROL (see FAMILY PLANNING) BROTHERS (see SIBLINGS, Brother)

```
BUSINESS
     Income (see ASSETS, Income, Business; INCOME, Labor, business)
    Whether Owns
          head, V250;V696;V1382;V2094;V2695;V3207;V3626;V4066;V4612;V5541
    Whether Incorporated
          head, V250;V697;V1383;V2095;V2696;V3208;V3627;V3972;V3976&V4067;
                V4472&V4475&V4613;V5542
          wife, V4855&V4858
CAPITAL INCOME (see ASSETS, Income)
CARS AND TRUCKS
    Condition of Best, V's146-147;V583;V1256;V1959;V2559
    Difficulties of Not Owning, V141;V580;V1253;V1956;V2556;V3106;V3519
              whether, V140;V579;V1252;V1955;V2555;V3105;V3518
    Drivers, Number of, V139
    Insurance
         payments, annual, V20
         whether, V149;V584;V1257;V1960;V2560
    Mode of Transportation to Work (see Journey to Work)
    Number of Miles Driven in, in Past Year, V3520;V3932;V4447;V5361
    Number Owned, V143;V581;V1254;V1957;V2557;V3931;V4446;V5360
    Payments on, V22
         number remaining, V150
         sets remaining, V151
         whether, V148
    Repairs
         dollars saved, V24&V156(Bkt);V445&V589(Bkt);V1118&V1262(Bkt);
                        V1819;V2419
         time spent, V26&V157(Bkt);V447&V590(Bkt);V1120;V1821;V2421
         type of, V155;V588;V1261;V1964;V2564
         whether done, V154;V587;V1260;V1963;V2563
    Seat Belts
         frequency of use, V153;V586;V1259;V1962;V2562
         whether, V152;V585;V1258;V1961;V2561
    Value of, V145&V375(Bkt);V443&V886(Bkt);V1116&V1584(Bkt);V1817&V2296(Bkt);
              V2417&V2923(Bkt)
    Whether Own, V140;V578;V1251;V1954;V2554;V3104;V3517;V3930;V4445;V5359
    Year Model of Newest, V144;V582;V1255;V1958;V2558
```

CHANGE VARIABLES (Only year 1 to year 2 change variables are included in this 10-year tape. All change variables are listed under appropriate headings, such as: CHILDREN, Number of; INCOME, Money; MOBILITY, Geographic, and so on.)

CHANGES (see INCOME, Comparisons, Future Expectations & Changes, Past and Present Comparisons)

CHILDREN

Age of (see AGE) Any Not Born to Wife, V4818 Birth Control and (see FAMILY PLANNING) Child Care alternate arrangements, V3197;V3619;V4789 annual cost, V4717;V5259 cost of, if not feasible, V3202;V4794 cost of, if wanted to work, V3200;V4790 dollar amount spent on, V55;V1164;V1865;V2465;V3196;V3618;V4782&V4783;V5530 hours spent on, V3195;V3617 husband, V4715 if wife works, V4716;V5258 others, V4718 wife, V4714 mode of, V242;V's3192-3194;V3199;V's3614-3616;V's4777-4779;V's5526-5527 number of times arrangement broke down, V4786;V5531 paid with money or doing something in return, V4781;V5529 problems if wife works, V4791 type problems if wife works, V4792 whether could arrange for, V3198 whether husband, V4774 whether reluctant, V3191 who stayed home (when arrangements broke down), V4787;V5532 why could not arrange for, V3201 why problems if wife works, V4793

```
CHILDREN (cont.)
     Education
          expectations for education goals, V137;V557;V1246;V1949;V2549;V's4838-4840
          number attending school at present, V121;V556;V1245;V1948;V2548
          number completing less than 12 grades, V125
          number completing more than 12 grades, V127
          number completing 12 grades, V126
          PTA meetings, whether and how recently attended, V136;V558;V1247;V1950;
                                                            V2550
          stopped school, whether child has, V559;V1248;V1951;V2551;V3101;V3514;
                                             V3927;V4442;V5356
               highest grade completed, V560
     Number of
         ages,
              1 - 2, V4207;V5079;V5653
               3 - 5, V4208;V5080;V5654
               6 - 13, V4209;V5081;V5655
          females, ages
               14 - 17, V4210;V5082;V5656
               18 - 20, V4212;V5084;V5658
               21 - 29, V4214;V5086;V5650
         males, ages
              14 - 17, V4211;V5083;V5657
              18 - 20, V4213;V5085;V5659
               21 - 29, V4215;V5087;V5661
         by age 25 (Head), V566;V1466;V2177;V2803;V3229;V3651;V4126;V4670;V5590
                    (Wife), V4800
         expected altogether, V2686;V4831
         in FU, V398;V550;V1242;V1945;V2545;V3098;V3511;V3924;V4439;V5353
         in ideal family, V1453;V2164
         in institutions, V123
         living away from home, V122;V561
         total, head's, V656;V1465;V2176;V2802;V3228:V3650;V4125;V4669;V5589
         total, wife's, V4799
    Time Lag Between Marriage and Birth of First, V357&V358(Bkt)
    Whether Ever Raised, Wife, V4795
         number raised, wife, V4801
    Whether, Under 12, in FU, V3190;V3612;V4771;V5524
    Whether, Under 25, in FU, V555;V1244;V1947;V2547;V3100;V3513;V3926;V4441;V5325
```

CHURCH ATTENDANCE (see RELIGION)

CIGARETTES

Dollar Amount, Annual, V35;V498&V965(Chg);V1173;V1874;V2474 Number Smoked, V169;V627 Whether Included in Food Bill, V170;V628 Whether Smokers, V626

CITY

Whether Living in, V807;V1496;V2208;V2834

CLOTHING

Amount Saved on, By Sewing, V41&V178(Bkt) Free, or Food, V269 Means of Saving on, V's175-177 Wages Including, or Food, Whether, V268

COMPARISONS OF INCOME (see INCOME, Comparisons, Future Expectations and Changes, Past and Present Comparisons)

COUNTY, CURRENT (see LOCATION MEASURES, State and County)

COUNTY DATA (see also AREA DATA for labor market conditions in current county)

Variables 1701-1724 are based on the 1970 Census information for the family's county of residence at the time of the 1968 interviewing.

Variables 1725-1748 are based on the same 1970 Census Family information as variables 1701-1724, but are for the Family's county of residence at the time of the 1974 interview.

Details of these codes are printed in the Wave VIII Supplement (1974), pp 151-166.

County Price Indexes

all items, V1749;V1752;V1755;V1758;V1761

food, V1750;V1753;V1756;V1759;V1762

housing, V1751;V1754;V1757;V1760;V1763

Education

median school years completed, V1704&V1728
percent expenditure of local government on, V1724&V1748
percent with four or more years of college, V1705&V1729

```
COUNTY DATA (cont.)
     Housing
          median gross rent, V1721&V1745
          median number of rooms, V1715&V1739
          median value of owner-occupied units, V1720&V1744
          percent change in number of year-round units 1960-1970, V1714&V1738
          percent in structures built 1960 or later, V1716&V1740
          percent moved in 1965-1970, V1722&V1746
          percent owner-occupied units, V1619&V1743
          vacancy rates
               homeowners, V1717&V1741
               rental, V1718&V1742
     Income
          median family, V1711&V1735
          per capita, V1712&V1736
          percent below SSA low-income levels, V1713&V1737
          percent with less than $3,000, V1709&V1733
          percent with $25,000 or more V1710&V1734
     Labor Force
          percent married females in, with husband present, V1706&V1730
          percent unemployed, V1707&V1731
     Local Government Finances
          direct general expenditure per capita, V1723&V1747
          percent direct general expenditure on education, V1724&V1748
     Population
          net migration, V1703&V1727
          per square mile, V1701&V1725
          percent change 1960-1970, V1702&V1726
     Transportation
          percent who used, V1708&V1732
COURSES, LESSONS (see SPARE-TIME ACTIVITIES, Courses or Lessons, Whether)
DEMOGRAPHIC DATA
    Age (see AGE)
    Armed Services (whether veteran), V315;V796;V1487;V2199;V2825;V3243;V3665;
                                       V4140;V4683;V5603
    Children (see CHILDREN)
    Distance to Center of Nearest SMSA, V189(Bkt);V809(Bkt);V1498(Bkt);V2210(Bkt);
                                         V2836(Bkt);V3251(Bkt);V3673(Bkt);V3434&
                                         V4151(Bkt)
```

```
DEMOGRAPHIC DATA (cont.)
    Education (see EDUCATION)
    Family Size, V30&V115;V493&V549&V976(Chq);V1167&V1238&V1606(Bkt);V1868&
                 V1941&V2318(Bkt);V2468&V2541&V2933(Bkt);V3017&V3094;V3297(Bkt);
                 V3437&V3507&V3717(Bkt);V3837&v3920&V4195(Bkt);V4346&V4435&
                 V5071(Bkt);V5254,V5349
    Largest City in PSU, Size of, v95;v539;v1506;v1816;v2406;v3006;v3406;v3806;
                                   V4306;V5206
    Marital Status, v239;v607&v5672(Chg);v1365&v5673(Chg);v2072&v5674(Chg);
                    V2670&V5675(Chg);V3181&V5676(chg);V3598&V5677(Chg);
                    V4053&V5678(Chg);V4603&V5679(Chg);V5502-V5504&V5650&V5680(Chg)
    Nearest SMSA, V188;V808;V1497;V2209;V2835;V3250;V3672;V3933;V4703&4705;V5621&V5623
    Number of Children (see also CHILDREN, Number of)
          ages 1-2, V4207;V5079;V5653
          ages 3-5, V4208;V5080;V5654
          ages 6-13, V4209;V5081;V5655
    Number of Females
          ages 14-17, V4210;V5082;V5656
         ages 18-20, V4212;V5084;V5658
         ages 21-29, V4214;V5086;V5660
    Number of Males
          ages 14-17, V4211;V5083;V5657
          ages 18-20, V4213;V5085;V5659
          ages 21-29, V4215;V5087;V5661
    Race, V181;V801;V1490;V2202;V2828;V3300;V3720;V4204;V5096;V5662
    Race and Sex, V383
    Religion (see RELIGION)
     Sex of Head, V119;V1010;V1240;V1943;V2543;V3096;V3509;V3922;V4437;V5351
     Sex-Marital Status, V360
     Siblings (see SIBLINGS)
     Type of Structure (see HOUSING)
    Whether FU Included Others, V5562
    Whether Living in City of 5,000 or More, V807;V1496;V2208;V2834;V4707;V5625
     Whether Living in City of 50,000 or More, V4702;V5620
    Whether Wife in FU, V4101;V5505
    Whether New Head in FU, V791;V1461;V2165;V2791;V3217;V3539;V4114;V4658;V5578
    Whether New Wife in FU, V3215;V3637;V4107;V4694;V5566
```

DEPENDENTS Amount Paid in Support of, Outside FU, V82;V530;V1228;V1908;V2509;V3062; V3474;V3874;V4388;V5299 Number of more than half of support, V735;V1401;V2113;V2710;V3214:V3633:V4079; V4623;V5558 whether, V734;V3213:V3632;V4078;V4622;V5557 outside FU, V733;V1400;V2112;V2709;V3212;V3631;V4077;V4621;V5556 whether, V278;V732;V1399;V2111;V2708;V3211:V3630;V4076;V4620;V5555 used for tax purposes, V1207:V1909;V2510;V3063;V3475;V3875;V4389;V5300 Relatives, Whether Head Feels Should Assist, V279;V736;V1402;V2114;V2711 DISABILITY Of Head disability now, whether, V216;V4625;V5560 disabling illness in past, whether, V215 length of time disabled, V746;V1412;V2124;V2720;V3246;V3668;V4147 limitations imposed by disability, V's743-745;V's1409-1411;V's2121-2123; V's2718&2719;V's3244&3245;V's3666&3667; V's4145&4146;V4626;V5561 other problems, V817 trend of disability, V747;V1413;V2125;V2721;V3247;V3669;V4148;V4626 Of FU Members Other Than Head disability age of person, V750;V1416;V2128;V2724 nature of disability, V751;V1417;V2129;V2725 relation to head, V749;V1415;V2127;V2723 whether, V748;V1414;V2126;V2722 extra care needed age of person, V754;V1420;V2132;V2738;V4629;V5565 reason for, V755;V1421;V2133;V2729 relation to head, V753;V1419;V2131;V2727;V4628;V5564 whether, V752;V1418;V2130;V2726;V4627;V5563 Of Respondent, Whether Disabled or Disfigured, V187;V806;V1495;V2207;V2833 Of Wife, Whether Disabled or Disfigured, V4766 limitation imposed by disability, V4767 DISTANCE TO CENTER OF NEAREST SMSA, V189(Bkt);V809(Bkt);V1498(Bkt);V2210(Bkt); V2836(Bkt);V3251(Bkt);V3673(Bkt);V3934&V4151(Bkt)

V4704(Bkt)&V4706(Bkt);V5622(Bkt)&V5624(Bkt)

EARLY ENVIRONMENT (see also PARENTS; SIBLINGS) Region Where Grew Up head, V362;V877;V1573;V2285;V2912;V3280;V3700;V4179;V5055;V5634 wife, V5100 Size of Area Where Grew Up head, V312;V786;V1476;V2188;V2814;V3232;V3654;V4130;V4673;V5593 wife, V4750 State and County Where Grew Up head, V's787,788;V's1477,1478;V's2189,2190;V's2815,2816;V's3233,3234; V's3655,3656;V's4131,4132;V's4674,4675;V's5594,5595 wife, V's4751,4752 ECONOMIC STATUS (see INCOME: WELL-OFFNESS MEASURES; PARENTS) EDUCATION Children (see CHILDREN) Head additional training outside regular school system what kind, V4095&V4098;V4686&V4689;V5610&V5613 whether, V314;V795;V1486;V2198;V2324;V3242;V3664;V4094&V4097; V4685&V4688;V5609&V5612 college average ACT score of, V4216;V5088 BS, BA degree, whether, V4099;V4690;V5614 expenditure per pupil, V4217;V5089 MS, MA degree, or beyond, V4100;V4691;V5615 ratings of status post-World War II, V4219;V5091 pre-World War II, V4218;V5090 grades completed, V313(Bkt);V794(Bkt);V1485(Bkt);V2197(Bkt);V2823(Bkt); V3241(Bkt);V3663(Bkt);V4093&V4198(Bkt);V4684&V5074(Bkt) V5608&V5647 whether taking courses/lessons (see SPARE-TIME ACTIVITIES) whether trouble reading, V4096;V4687;V5611 Parents (see PARENTS, Education) Siblings (see SIBLINGS) Wife additional training outside regular school system what kind, V4104;V4697&V4757&V4760;V5569 whether, V4103;V4696&V4756&V4759;V5568

EDUCATION (cont.)

Wife (cont.)

college

average ACT score of, V4220;V5092

BS, BA degree, whether, V4105;V4698&V4761;V5570

expenditure per pupil, V4221

MS, MA degree, or beyond, V4106;V4699&V4762;V5571

ratings of status

post-World War II, V4223;V5095

pre-World War II, V4222;V5094

grades completed, V246(Bkt);V2687(Bkt);V3216(Bkt);V3638(Bkt);V4102& V4199(Bkt);V4695&V4755&V5075(Bkt);V5567&V5648

whether trouble reading, V4758

EMPLOYMENT (see also HOURS; MOBILITY, Jobs and)

Questions pertaining to the employment of the head and wife were asked in three sections of the questionnaire depending on his or her employment status. In order to clarify which questions were asked of which respondents, the following code is used for this section only:

(E)=employed; (U)=unemployed; (R)=retired, student, housewife; (EUR)=answers from all three sections in the same variable; (EU)=employed and unemployed in the same variable; (ER)= employed and retired in the same variable; (UR)=unemployed and retired in the same variable.

Absenteeism, V218(EU);V678(EU)&V679(EU);V's1312(E),1313(E)&V's1341(U),1342(U); V's2018(E),2019(E)&V's2047(U),2048(U);V's2616(E),2617(E)& V's2647(U),2648(U)

Attitudes

enjoyability, V2627

reasons for, V's2628-2630

Decision making, V199(EU)&V213(EU);V691(EU),V692(EU);V's1323(E),1324(E)& V's1348(U),1349(U);V's2029(E),2030(E)&V's2054(U),2055(U)

Difficulties in Obtaining, Due to Past Record, V2750(EUR)

Employment-Marital Status, V3191;V3613

Employment Status

head, V196(EUR);V639(EUR);V1278(EUR);V1325(EUR);V1983(EUR);V2581(EUR); V3114(EUR);V3528(EUR);V3967(EUR);V4458;V5373(EUR)

wife, V4776(head's questionnaire), V4841(EUR)

whether worked in past year

- head, V1350(R);V2056(R);V2654(R);V3167(R);V3583(R);V4039(R);V4475(R) V5479(R)
- wife, V4959(R);V5506

```
EMPLOYMENT (cont.)
     Employment Status (cont.)
          whether ever been employed
               head, V4552(U);V5454(U)
               wife, V4936(U)
     Employment Problems (see BACKGROUND INDEXES)
     Equilibrium, whether (see HOURS, Whether Could/Wanted More/Less Work)
     Five-Year Job Changes, V2973
     Future Possibilities of
          difficulties of finding work, V214(EU)
          length of time looked
               head, V4551(U);V5453(U)
               wife, V4935(U)
          limits, what
               head, V4540(E),V4549(U),V's4589(R),4602(R)
               wife, V4923(E),V4933(U),V's4973(R),4988(R)
          limits, whether
               head, V4539(E),V4548(U),V's4588(R),4601(R);V's5446&5447(U),V's5498&5499(R)
               wife, V4922(E),V4932(U),V's4972(R),4987(R)
          moving, whether considered
               head,
                     V688(EU);V1320(E)&V1345(U);V2026(E)&V2051(U);V2624(E)&
                     V2651(U);V3164(U);V3580(U);V4036(U);V4537(E)&V4550(U)&
                     V4598(R);V5450(U)
               wife, V4920(E)&V4934(U)&V4984(R)
               motivation for moving to a new job, V207(EU)
               wage rate desired
                    head, V689(EU);V1321(E)&V1346(U);V2027(E)&V2052(U);V2625(E)&
                          V2652(U);V3165(U);V3581(U);V4037(U);V5451(U)
                    wife, V4927(U)&V4975(R)
               whether ever moved for better job, V204(EU);V797(EUR);V1481(EUR);
                                                   V2193(EUR);V2819(EUR);V323(EUR);
                                                   V3659(EUR);V4135(EUR)
               whether ever refused to move for job, V205(EU);V798(EUR);V1482(EUR);
                                                      V2194(EUR);V2820(EUR);V3238(EUR);
                                                      V3660(EUR);V4136(EUR)
               whether willing to go further or work different hours
                    head, V4538(E)
                    wife, V4921(E)
               whether steady work in current area, V206(U)
```

```
EMPLOYMENT (cont.)
     Future Possibilities of (cont.)
          moving, whether considered (cont.)
               why wouldn't consider moving, V690(EU);V1322(E)&V1347(U);V2028(E)&
                                              V2053(U);V2626(E);V2653(U);V3166(U);
                                              V3582(U);V4038;V5452(U)
          number of places applied for new job
                     V's235(UR),236(UR);V650(U);V685(R);V1330(u);V1360(U);V2035(U);
               head.
                     V2067(R);V2635(U);V2665(R);V3152(U);V3178(R);V3567(U);V3595(R);
                     V4022(U);V4050(R);V4547(U);V4597(R);V5445(U)&V5497(R)
               wife, V4931(U);V4983(R)
          potential earnings, V210(E);V377(E,Bkt,;.V647(U);V682(ER);V887(EUR,Bkt);
                              V1316(E)&V1327(U)&V1357(R);V2022(E)&V2032(U)&V2064(R);
                              V2620(E)&V2632(U)&V2662(R);V3149(U)&V3175(R);
                              V3564(U)&V3592(R);V4019(U)&V4047(R);V4544(U)&V4591(R);
                              V5442(U)&V5492(R)
          training required
               head,
                     V211(E);V648(U);V683(ER);V1317(E)&V1328(U)&V1358(R);V2023(E)&
                     V2033(U)&V2065(R);V2621(E)&V2633(U)&V2663(R);V3150(U)&
                     V3176(R);V3565(U)&V3593(R);V4020(U)&V4048(R);V4545(U)&
                     V4593(R);V5443(U)&V5493(R)
               wife, V4928(U);V4977(R)
               formal education required
                    head, V4481(E)
                    wife, V4864(E)
               how receive training
                    head, V4594(R);V4654;V5494(R)
                    wife, V4978(R),V5015
               how long before fully trained
                    head, V4484(E)
                    wife, V4867(E)
               learning for better job
                    head, V4485(E)
                    wife, V4868(E)
               receiving training now
                    head, V4595(R);V5495
                    wife, V4979(R)
               skills can't use on present job
                    head, V4486(E)
                    wife, V4869(E)
               type
                    head, V4483(E)
                    wife, V4866(E)
```

```
EMPLOYMENT (cont.)
     Future Possibilities of (cont.)
          training required (cont.)
               want job that uses that skill
                    head, V4487(E)
                    wife, V4870(E)
               whether need
                    head, V4482(E),V4545(U),V4593(R);V5443(U),V5493(R)
                    wife, V4865(E),V4928(U),V4977(R)
          type of job sought
               head, V209(E);V681(ER);V640(U);V1315(E)&V1329(U)&V1356(R);
                     V2021(E)&V2031(U)&V2063(R);V2619(E)&V2631(U)&V2661(R);
                     V3148(U)&V3174(R);V3563(U)&V3591(R);V4018(U)&V4046(R);
                     V4542(U)&V4590(R);V5441(U)&V5491(R)
               wife, V4925(U),V4974(R)
          undesirable jobs, whether, V237(R);V686(UR);V1343(U)&V1361(R);
                                     V2049(U)V2068(R);V2649(U)&V2666(R);
                                     V3162(U)&V3179(R);V3578(U)&V3596(R);
                                     V4034(u)&V4051(R);V5448(U)&V5500(R)
               wage rate on, V238(UR);V378(UR,Bkt);V687(UR);V888(UR,Bkt);
                             V1344(U)&V1362(R);V2050(U)&V2069(R);V2650(U)&
                             V2667(R);V3163(U)&V3180(R);V3579(U)&V3597(R);
                             V4035(U)&V4052(R);V5449(U)&V5501(R)
          what doing to find job, V212(E);V649(U);V684(ER);V1319(E)&V1329(U)&
                                  V1359(R);V2025(E)&V2034(U)&V2066(R);V2623(E)&
                                  V2634(U)&V2664(R);V3151(U)&V3177(R);V3566(U)&
                                  V3594(R);V4021(U)&V4049(R)
               whether
                    head, V1318(E);V2024(E);V2622(E);V4546(U)&V4596(R);V5444(U)&V5496(R)
                    wife, V4930(U);V4982(R)
          whether go to work sometime in the future
               head, V693(R);V1363(R);V2070(R);V2668(R);V's4576(R),4585(R),
                      4587(R),V4599(R);V's5480(R),5488(R),5490(R)
               wife, V4833,V's4960(R),4969(R),4971(R),4985(R)
               number of years until get new job
                    head, V's4577(R),4586(R);V's5481(R),5489(R)
                    wife, V's4961(R),4970(R)
              circumstances relevant to getting job
                head, V694(R);V1364(R);V2071(R);V2669(R);V4600(R)
                wife, V4986(R)
```

```
EMPLOYMENT (cont.)
     Future Possibilities of (cont.)
          whether thinking of seeking new job, V208(E);V235(R);V680(E);V1314(E);
                                                V's1351(R),1355(R);V2020(E);
                                                V's2057(R),2062(R);V2618(E);
                                                V's2655(R),2660(R);V's3147(E),
                                                3168(R),3173(R);V's3562(E),
                                                3584(R),3590(R);V's4017(E),
                                                4040(R),4045(R)
     History
          head
               number of years worked since 18, V3620;V4141;V4630;V5604
               number of years worked full time, V3621;V4142;V4631;V5605
               percent of time worked in nonfull-time years, V3435;V4143;V4632;V5606
               stopped working for a year or more, V4635
                    how found job when started again, V4653
                    one period or several, V4635
                         for one period initial month stopped, V4636
                                                               , V4637
                                                 year
                                                 month started again, V4638
                                                 year
                                                                     , V4639
                         for several periods most recent month stopped, V4640
                                                          year
                                                                        , V4641
                                                          month started again, V4642
                                                          year
                                                                              , V4643
                    wages
                         if never stopped, V4656
                         when went back, V4655
                         why wage different, V4657
                    was it the same job as before, V4652
                    was it the same kind of work, V4651
                    whether received training while not working, V4647
                         how received training to qualify, V4654
                    why return to work, V's4648-4650
                    why stopped working, V's4644-4646
```

```
EMPLOYMENT (cont.)
    History (cont.)
         wife
               number of years worked since 18, V3610;V4110;V4989;V5574
               number of years worked full time, V3611;V4111;V4990;V5575
               percent of time worked in nonfull-time years, V3433;V4112;V4991;V5576
               stopped working for a year or more, V4995
                    how find work when started again, V5014
                    one period or several, V4996
                         for one period initial month stopped, V4997
                                                year
                                                              , V4998
                                                month started again, V4999
                                                year
                                                                    , V5000
                         for several periods most recent month stopped, V5001
                                                         year
                                                                       , V5002
                                                         month started again, V5003
                                                                             , v5004
                                                         year
                         wages
                              if never stopped, V5017
                              when went back, V5016
                              why wages different, V5018
                         was it the same job, V5013
                         was it the same kind of work, V5012
                         whether husband helped with housework and childcare
                               when returned, V5019
                         whether received training while not working, V5008
                               how received training to qualify, V5015
                         why returned to work, V's5009-5011
                         why stopped working, V's5005-5007
    Illness, Whether in Past Year (see also DISABILITY; HOURS, Illness)
         head, V654(E);V1288(E);V1994(E);V2592(E);V3125(E);V3540(E);V3993(E);
               V4497(E),V4563(U);V5406(E),V5465(U)
         others (head's questionnaire), V4494(E),V4560(U);V5403(E),V5462(U)
                 (wife's questionnaire), V4877(E),V4944(U)
         wife, V4880(E),V4947(U);V5512
    Industry (see Occupation, this section)
```

EMPLOYMENT (cont.) Length of Present Employment head, V200(E);V642(E);V1281(E);V1987(E);V2585(E);V3118(E);V3533(E); V's3983(E)&V3984(E);V's4480(E),4488(E);V's5384(E),5392(E),5397(E) wife, V's4863(E),4871(E) month began present job head, V3185(E);4489(E);V5398(E) wife, V4872(E) Occupation (see also Second Job, occupation, this section) head, 1-digit code, V197(EUR);V640(EUR),V977(EUR,Chg);V1279(R), V's1326(U)&1331(U),V1352(R);V1984(E),V's2031(U)& 2036(U),V2058(R);V2582(E),V's2631(U)&2636(U), V2656(R);V3115(E),V's3148(U)&3153(U),V3169(R), V3530(E),V's3563(U),3569(U),V3586(R);V3968(E), V's4018(U)&4023(U),V4041(R);V5584 2-digit code, V4459(E)&V4553(U)&V4578(R);V5374(E)&V5429(E)& V5441(U)&V5455(U)&V5482(R) 3-digit code, V3529(E);V3568(U);V3585(R) employed by government, V3971&V3975;V4462(E)&V4467(E);V5377(E),V5385(E) employs others, V3973&V3977;V4473(E)&V4476(E);V5393(E)&V5395(E) number, V3974&V3978;V4474(E)&V4477(E);V5394(E)&V5396(E) first job, V1495;V2171;V2797;V3223;V3645;V4120;V4664;V5584 industry, V1985(E),V2037(U),V2059(R);V2583(E),V2637(u), V2657(R);V3116(E),V3154(U),V3170(R);V3531(E), V3570(U),V3587(R);V3969(E),V4024(U),V4042(R); V4460(E),V4554(U),V4579(R);V5375(E),V5456(U),V5483(R) same or different while in labor force, V1460;V2172;V2798; V3224:V3646:V4121: V4665;V5585 supervision boss has supervisor, V3982;V4466(E)&V4471(E) number supervised, V3980;V4464(E)&V4469(E);V5380(E)&V5388(E) number of times supervisor checks, V5378(E)&V5386(E) pay and promotions, V3981;V4465(E)&V4470(E);V5381(E),V5389(E) whether, V3979(E)&V4025(U);V4463(E)&V4468(E)&V4555(U)G wife, 1-digit code, V243;V609;V1367;V2074;V2672;V3183;V3601;V4055 2-digit code, V4605(head's questionnaire);V4842(E)&V4937(U)& V4962(R);V5507 3-digit code, V3600 employed by government, V4845(E)&V4850(E) employs others, V4856(E)&V4859(E) number, V4857(E) & V4860(E)first job, V4993

```
EMPLOYMENT (cont.)
    Occupation (cont.)
          wife (cont.)
               industry, V2075;V2673;V3184;V3602;V4056;V4606(head's questionnaire),
                         V4843(E)&V4938(U)&V4963(R);V5508
               same or different while in labor force, V4994
               supervision of others
                    boss has supervisor, V4849(E)&V4854(E)
                    number, V4847(E) \& V4852(E)
                    pay and promotion, V4848(E)&V4853(E)
                    whether, V4846(E)&V4851(E)&V4939(U)
    Previous Employment
          comparison with present
              head.
                     V202(E);V's645(E)&646(E);V's1284(E)&1285(E);V's1990(E)&
                     1991(E);V's2588(E)&2589(E);V's3121(E)&3122(E);V's3536(E)&
                     3537(E);V's3988(E)&3989(E);V's4491(E)&4492(E);V's5400(E)&5401(E)
              wife, V's4874(E)&4875(E)
          industry
              head, V2037(U);V2637(U);V3154(U);V3570(U);V4024(U);V4554(U);V5456(U)
              wife, V4938(U)
          number of employers in past decade, V203(EU)
          occupation
               head, V1331(U);V2036(U);V2636(U);V3153(U);V3563(U);V4023(U);
                     V4553(U);V5455(U)
              wife, V4937(U)
         what happened to previous job
               head, V201(EU);V643(E),V651(U);V1282(E),V1332(U);V1988(E),
                     V2038(U);V2586(E),V2638(U);V3119(E),V3155(U);V3534(E),
                     V3571(U);V3986(E),V4026(U);V4490(E),V4556(U),v4584(R);
                     V5399(E),V5458(U),V5487(R)
              wife, V4873(E),V4940(U),V4968(R)
         whether pay now higher or lower
              head, V644(E);V1283(E);V1989(E);V2587(E);V3120(E);V3535(E);
                    V3987(E);V4493(E);V5402(E)
              wife, V4786(E)
         year last worked
              head, V4557(U);V5459(U)
              wife, V4941(U)
    Retirement Plan, Whether Head is Covered by, V4004
         number of, head, V4517(E)
         number of, wife, V4900(E)
```

```
EMPLOYMENT (cont.)
     Second Job (see also HOURS, Second Job)
       head
             hourly wage on (see HOURLY EARNINGS)
             number of extra jobs, V1300(E);V2006(E);V2604(E);V3137(E);
                                   V3552(E);V4007(E);V4520(E);V5430(E)
             occupation, V228(E);V661(E);V1299(E);V2005(E);V2603(E);
                         V3136(E);V3551(E);V4006(E);V4519(E);V5429(E)
            whether, V227(E);V660(E);V1298(E);V2004(E);V2602(E);V3135(E);
                      V3550(E);V4005(E);V4518(E);V5428(E)
            whether more than one extra job, V662(E)
       wife
            hourly wage on (see HOURLY EARNINGS)
             number of extra jobs, V4903(E)
             occupation, V4902(E)
            whether, V4901(E)
     Self-Employed, Whether
            head, V198(E);V641(E);V988(E);V1280(E);V1986(E);V2584(E);
                   V3532(E);V3970(E);V4461(E);V5376(E)
            wife, V4844(E)
     Skipping Work (see Absenteeism, this section)
    Strike (see also Unemployment, this section)
       whether in past year
            head, V4502(E),V4565(U);V5411(E),V5476(U)
            wife, V4885(E),V4949(U);V5516
    Tardiness, V217(EU);V676(EU)&V677(EU);V's1310(E),1311(E)&V's1339(U),
                1340(U);V's2016(E),2017(E)&V's2045(U),2046(U);V's2614(E),
                2615(E)&V's2645(U),2646(U)
    Unemployment, Whether in Past Year (see also HOURS, Unemployed)
       head, V219(EU);V656(E);V1290(E);V1996(E);V2594(E);V3127(E);V3542(E);
             V3995(E);V4504(E),V4567(U);V5413(E),V5469(U)
       wife, V4887(E),V4951(U);V5518
       number of periods of
             head, V3997(E)&V4031(U);V4506(E)&V4569(U);V's5415(E)&5416(E)
                  V's5471(U)&5472(u)
            wife, V4059;V4889(E)&V4953(U);V's5520&5521
    Vacation, Whether in Past Year (see also HOURS, Vacation)
       head, V652(E);V1286(E);V1992(E);V2590(E);V3123(E);V3538(E);V3991(E);
             V4500(E),V4558(U);V5409(E),V5460(U)
       wife, V4883(E),V4942(U);V5514
```

```
EMPLOYMENT (cont.)
      Wages (see HOURLY EARNINGS; INCOME, Labor, wages)
      Whether Good Job in Same Line
         head, V4543(U),V4592(R)
         wife, V4926(U),V4976(R)
      Whether Find New Job as Good as Present Job
         head, V4532(E)
         wife, V4915(E)
      Whether Keep Present Job or Quit
         head, V4533(E)
         wife, V4916(E)
         why might quit
               head, V4534(E)
               wife, V4917(E)
          go back later
               head, V4535(E)
               wife, V4918(E)
          when go back
               head, V4536(E)
               wife, V4919(E)
       Whether Still Working
          head, V5486
       Why Not Work Extra
          head, V4526(E)
          wife, V4909(E)
       Wife (see also Occupation, this section; HOURS, Wife)
          employed before marriage, V4819,V4825
               full or part time, V4820,V4826
          employed first years of marriage, V4821,V4827
               full or part time, V4822,V4828
          employed when had preschool children, V4823
               full or part time, V4824
          future possibilities, V's2080-2083&V2218;V's2678-2682;V3189;V3607
          how husband feels about wife working, V4836;V5533
          whether employed, V243;V608;V1366;V2073;V2671;V3182;V3599;V4054;
                            V4604(head's questionnaire), V4841; V5525
          whether more work available, V2078;V2676;V3187;V3605;V4061;V4907
          whether less work available, V2079;V2677;V3188;V3606;V4062;V4911
```

EMPLOYMENT (cont.)

Would Work if Had Enough Money head, V4541(E),V4574(U) wife, V4924(E),V4958(U)

EXPENDITURES (see heading indicating type of expenditure, e.g., FOOD, Expenditures; HOME OWNERSHIP, mortgages; RENT, etc.)

Total Family Fixed, V332&V347(Bkt)

EXPENSES

Reason for Unusual, V724;V1389;v2101;V2707 Whether Unusual, V275;V723;V1388;V2100;V2706

FAMILY COMPOSITION (see also FAMILY SIZE), V114;V547&V542(chg);V1114&V1109(Chg); V1814&V1809(Chg>;V2415&V2410(Chg); V3015&V3010(Chg);V3415&V3410(Chg); V3815&V3810(Chg);V4315&V4310(Chg) V5215&V5210(Chg)

Eight-Year Change in, V4206 Five-Year Change in, V2972

, , ,

Nine-Year Change in, V5098

Ten-Year Change in, V5664

Head, Whether Same/New, V791;V1461;V2165;V2791;V3217;V3539;V4114;V4658;V5578 Number in FU

adults, V116;V894;V1591;V2303;V2930;V3295;V3715;V4194;V5070;V5644
children, V398;V550;V1242;V1945;V2545;V3098;V3511;V3924;V4439;v5353
moved in, V128;V543;V1110;V1810;V2411;V3011;V3411;V3811;V4311;v5211
moved out, V130;V545;V1112;V1812;V2413;V3013;V3413;V3813;V4313;V5213
Quality of Match, V541;V1115;V1815;V2416;V3016;V3416;V3816;V4316;V5216
Relation to Head

movers in, V129;V544;V1111;V1811;V2412;V3012;V3412;V3812;V4312;vV212
movers out, V131;V546;V1113;V1813;V2414;V3014;V3414;V3814;V4314;V5214
Wife, Whether Same/New, V3215;V3637;V4107;V4694;V5566

FAMILY PLANNING

Expected Total Number of Children, V2686;V4831 How Sure No Children, V615;V4834&4835 Number Years Last Child Born, V4832 When Expects, V614;V1373;V2086;V2685 Whether Expects, V613;V1370;V2084;V2683;V4830 Whether Fertility Problem, V1372 Whether Birth Control, V1371&V1374;V2085;V2684 Whether Expects & When, or How Sure No Children, V248 Number in Dwelling Unit, V113

FARMING (see INCOME, Farm, Gross Receipts From)

FEELINGS QUESTIONS (these variables listed in order of appearance)

Head

carries out plans, whether, V297;V772;V1439;V2150;V2745;V4090 difficulties in employment due to bad past record, whether, V2750 felt life would work out, whether, V295;V770;V1437;V2148;V2743;V4088 finishes things, whether, V298;V773;V1440;V2151;V2746;V4091 has control over life, whether, V2747;V4092 plans ahead, whether, V296;V771;V1438;V2149;V2744;V4089 likes challenge, whether, V299;V774;V1441;V2152 prefers saving or spending, whether, V300;V775;V1442;V2153;V2748 prefers likeable job with less pay, whether, V301;V776;V1443;V2154; V2758 satisfied with self, whether, V302;V777;V1444;V2155;V2749 has limitations, whether, V303;V778;V1445;V2156 gets angry easily, whether, V304;V779;V1446;V2157;V2751 other people's opinions, whether important, V305;V780;V1447;V2158; V2752 trusts others, whether, V306;V781;V1448;V2159;V2753 figures out ways of getting money, whether, V307;V782;V1449;V2160; V2754 thinks about future, whether, V308;V783;v1450;V2161;V2755 life is improving for average man, whether, V309;V784;V1451;V2162; V2756 people have good things undeservedly, whether, V310;V785;V1452; V2163;V2757 ideal number of children, V1453;V2164 prefers child being popular or leader, whether, V2760 prefers child being leader or doing school work, whether, V2761 prefers having friends or doing better, whether, V2762 prefers people paying attention to point of view or doing better, whether, V2763 prefers job with originality or sociability, whether, V2764 prefers job where opinion counts or in which originality is revelant, whether, V2765

```
FEELINGS QUESTIONS (cont.)
```

Head (cont.)
prefers opinion to carry weight or be pleasant, whether, V2767
prefers being liked or being asked advice, whether, V2768
upset during test-taking, whether, V2769
rapidity of heartbeat during tests, V2770
concern about failure, V2771
quantity of perspiration during testing, V2772
attitudes toward testing experience, V2774

Wife

felt life would work out, whether, V5020 plans ahead, whether, V5021 carries out plans, whether, V5022 finishes things, whether, V5023 prefers saving or spending, whether, V5024 thinks about future, whether, V5025

FOOD

Consumption, Total, V334&V349(Bkt);V863&V864(Bkt)&V's960,961(Chg);V1559& V1560(Bkt);V2271&V2272(Bkt);V2898&V2899(Bkt)

ratio to food needs standard, V336&V354(Bkt);V865&V866(Bkt)&V's962, 963(Chg);V1561&V1562(Bkt);V2273& 2274(Bkt);V2900&V2901(Bkt)

Expenditures

amount spent eating out, V4368;V5273

delivered to door

annual cost, V623(Bkt)

whether, V622

milk, cost, V165(Bkt)

whether, V164

restaurant

annual cost, V163(Bkt);V506&V632(Bkt);V1185;V1886;V2480;V3445; V3853

whether, V162

used at home, V37&V166(Bkt);V500&V621(Bkt);V1175V1876;V2476;V3441; V3841;V4354;V5271

```
FOOD (cont.)
     Expenditures
                  (cont.)
          work or school, cost, V502&V630(Bkt);V1177;V1878;V2483
               savings on, V504;V1181;V1882;V2487
               whether, V629
               whether free, V631
     Food Needs Standard, V31;V494&V's957,958(Chq);V1169&V1605;V1870&V2317;
                          V2470&V2892;V3019&V3274;V3439&V3694;V3839&V4173;
                          v4348&V5049;V5256&V5630
     Free, Whether, V269;V637
          value of, V512;V1187;V1888;V489
          wages include, whether, V268
     Frequency of Eating Main Meal Together, V174;V638;V1380;V2092;V2693
     Home-grown, Annual Amount Saved On, V39;V508;V1179;V1880;V2485
          whether, V633
     Meals, and Family Togetherness (see Frequency of Eating Main Meal
                                      Together, this section)
     Saving On, Means of, V's171-173
     Stamps, Food
          amount saved (food stamp bonus)
               in previous year, V45;V510&V635(Bkt);V1183;V1884;V2478;
                                 V3443;V3851;V4364;V5277
               last month, V3846;V4359;V5269
          amount spent
               in previous year, V3849;V4362;V5275
               last month, V3844;V4357;V5267
          cost of, V636(Bkt)
          frequency of use of, V3448
          free food, clothing, or, whether, V269
          number of months used during last year, V4367;V5279
          number to whom food stamps given, V3843;V4356;V5266
          stamp subsidy included in food cost, whether, V2482;V3447;V3848;
                                                         V4361
          whether, V634;V4366;V5537
          whether eligible, V5538
          why did not get, V5539
FUTURE EXPECTATIONS AND CHANGES
     Financial Implications of, V277
     Likelihood of Changes, V276;V729&V768;V1395;V2107;V4083
     Plans, Whether, V769;V1435;V2146
     Reason for Expectation/Plan, V's730,731&V820;V's1396-1398&V1436;V's2108-
                                  2110&V1147;V's4084-4086
```

GEOGRAPHIC MOBILITY (see MOBILITY, Geographic) HANDICAPS AND HEALTH (see BACKGROUND INDEXES; DISABILITY) HOBBIES (see SPARE-TIME ACTIVITIES) HOME OWNERSHIP (see also HOUSING) Housing Status (see also HOUSING, Housing Status), V103;V593;V1264;V1967; V2566;V3108;V3522;V3939; V4450;V5364 House Value, V5;V449&V824(Bkt);V1122&V1511(Bkt);V1823&V2223(Bkt);V2423& V2849(Bkt);V3021&V3255(Bkt);V3417&V3675(Bkt);V3817&V4153(Bkt); V4318&V5028(Bkt);V5217 Imputed Rent, V320;V823;V1510;V2222;V2848 Insurance, Whether Included in Mortgage, V1970;V2569 Mortgage payments, V8;V453;V1126;V1827;V2427&V2847;V4322;V5221 principal remaining, V451;V1124;V1825;V2425;V4320;V5219 whether, V104;V594;V1265;V1968;V2567 whether additional, V595;V1266;V1971;V2570 Property Taxes, Annual Amount, V6;V822;V1509;V2221;V2846;V3254;V3674; V4152;V4325;V5224 whether included in mortgage, V1969;V2568;V4324;V5223 Utilities Payments (see UTILITIES) HOME PRODUCTION Amount Saved On (see ADDITIONS & REPAIRS, Amount Saved; CAR REPAIRS, Amount Saved; CLOTHING, Amount Saved by Sewing; FOOD, Home-Grown, Annual Amount Saved On) Hours (see HOURS, Home Production) HOURLY EARNINGS (see also AREA DATA) Head average, V337&V355(Bkt);V871&V872(Bkt)&V's953-955(Chg)&V984(Chg); V1567&V1568(Bkt);V2279&V2280(Bkt);V2906&V2907(Bkt); V3275&V3276(Bkt);V3695&V3696(Bkt);V4174&V4175(Bkt); V5050&V5051(Bkt);V5631 how paid if not salary/hourly, V4515(E);V5462(E) main job, V1297&V1586(Bkt);V2003&V2298(Bkt);V2601&V2925(Bkt);V3134& V3290(Bkt);V3549&V3710(Bkt);V4003&V4189(Bkt);V4510&V4513& V5065(Bkt);V5421&V5424 V667&V890(Bkt);V1295&V1585(Bkt);V2001&V2297(Bkt);V2599& overtime. V2924(Bkt);V3132&V3289(Bkt);V3547&V3709(Bkt);V4001& V4188(Bkt);V4512&V4514&V4516&V5064(Bkt);V5423&V5425&V5427&V5435 whether overtime rate, V1294;V2000;V2598;V3131;V3546;V4000;V4511;V5422

```
HOURLY EARNINGS (cont.)
     Head (cont.)
          second job, V299&V438(Bkt);V663&V889(Bkt);V1301&V1587(Bkt);V2007&
                      V2299(Bkt);V2605&V2926(Bkt);V3138&V3291(Bkt);V3553&
                      V3711(Bkt);V4008&V4190(Bkt);V4521&V5066(Bkt);V5431
          whether hourly rate, V1296;V2002;V2600;V3133;V3548;V4002;V4509;V5420
     Wife
          average, V338&V356(Bkt);V873&V874(Bkt)&V956(Chq)&V986(Chq);V1569&
                   V1570(Bkt);V2281&V2282(Bkt);V2908&V2909(Bkt);V3277&
                   V3278(Bkt);V3697&V3698(Bkt);V4176&V4177(Bkt)V5052&V5053(Bkt);V5632
          how paid if not salary/hourly, V4898(E)
          main job, V4893&V4896&V4899&V5105(Bkt)
          overtime, V4895&V4897&V4908&V5104(Bkt)
               whether overtime rate, V4894
          second job, V4904&V5106(Bkt)
          whether hourly rate, V4892
HOURS (see also JOURNEY TO WORK: EMPLOYMENT)
     Child Care (see also CHILDREN, Child Care)
          annual, V5258
          hours per week, V5528
    Home Production, Annual, V61;V464&V907&V947(Chq);V1137&V1507;V1838&
                              V2219;V2438&V2936
    Housework (see HOUSEWORK)
     Illness
         head
               annual, V51;V467;V1140;V1841;V2441;V3425;V3825;V4336;V5236
               days, V221
               weeks, V655(Bkt)&V671(Bkt);V1289(E)&V1335(U);V1995(E)&V2041(U);
                      V2593(E)&V2641(U);V3126(E)&V3158(U);V3541(E)&V3574(U);
                      V3994(E)&V4029(U);V4498(E)&V4564(U);V5407(E)&V5466(U)
          wife
               annual, V4723;V5248
               weeks, V4881(E)&V4948(U);V5513
          time missed, others ill
               head
                    annual, V4334&V4562;V5234
                    weeks, V4496(E)&V4562(U);V5405(E)&V5464(U)
                         who ill, V4494(E)&v4561(U);V5405(E)&v5463(U)
               wife
                    annual, V4721;V5246
                    weeks, V4879(E)&V4946(U);V5511
                         who ill, V4871(E)&V4945(U);V5510
```

```
HOURS (cont.)
     Leisure (see also SPARE-TIME ACTIVITIES for related variables)
          head and wife, V's825,826;V's1512,1513;V's2224,2225;V's2850,2851
          per major adult, V73;V's951-952(Chg)
     Nonleisure of major adults, V491;V908&V950(Chg);V1508&V1604;V220&V2316;
                                 V2932&V2937
     Overtime (see also HOURLY EARNINGS, Head, overtime, Wife, overtime)
          whether paid, V1294;V2000;V2598;V3131;V4000;V4511;V5422
          whether worked overtime, V5419
     Second Job
          head
               hours per week, V665;V1303(E);V2009(E);V2607(E);V3140(E);V3555(E);
                                V4009;V4523(E);V5433(E)
               weeks, V664;V1302(E);V2008(E);V2606(E);V3139(E);V3554(E);V4010;
                      V4522(E);V5432(E)
          wife
               hours per week, V4906(E)
               weeks, V4905(E)
     Standard Week, Whether, V224
     Strike (see also HOURS, Unemployment, this section)
          head
               annual, V4340;V5238
               weeks, V4503(E),V4566(U);V5412(E),V5468(U)
          wife
               annual, V4725;V5250
               weeks, V4886(E),V4950(U);V5517
     Unemployment
          head
               annual, V49;V469;V1142;V1843;V2443;V3031;V2427;V3827;V4338;V5240
               weeks, V220;V657(Bkt)&V672(Bkt);V1291(E)&V1336(U);V1997(E)&
                      V2042(U);V2595(E)&V2642(U);V3128(E)&V3159(U);V3543(E)&
                      V3575(U);V3996(E)&V4030(U);V4505(E)&V4568(U);V5414(E)&V5470(U)
          wife
               annual, V3833;V4727;V5252
               weeks, V4060;V4888(E)&V4952(U);V5519
    Vacation
          head
               weeks paid, V3990(E);V4499(E);V5408(R)
               weeks taken, V222;V653(Bkt);V1287(E);V1993(E);V2591(E);V3124(E);
                            V3539(E);V3992(E);V4501(E)&V4559(U);V5410(E)&V5461(U)
```

```
HOURS (cont.)
    Vacation (cont.)
          wife
               weeks paid, V4882(E)
               weeks taken, V4884(E);V4943(U);V5515
     Whether Could Have Had Less Work
          head, V232;V669;V1306;V2012;V2610;V3558;5437
          wife, V4911
     Whether Could Have Had More Work
          head,
                V230;V666;V1304;V2010;V2608;V3141;V3556;V4011;V4524;V5434
          wife, V4907
     Whether Wanted Less Work
          head,
                V233;V670;V1307;V2013;V2611;V3144;V3559;V4014;V4529;V5438
          wife, V4912
     Whether Wanted More Work
          head, V231;V668;V1305;V2011;V2609;V3142;V3557;V4012;V4527;V5436
          wife, V4910
     Work
          head
               annual, V47;V465&V's942-944(Chq)&V985(Chq);V1138;V1839;V2439;
                       V3027;V3423;V3823;V4332;V5232
               hours per week, V225;V659(Bkt);V1293(E)&V1334(U)&V1354(R);
                               V1999(E)&V2040(U)&V2061(R);V2597(E)&V2640(U)&
                               V2659(R);V3130(E)&V3157(U)&V3172(R);V3545(E)&
                               V3573(U)&V3589(R);V3999(E)&V4028(U)&V4044(R);
                               V4508(E)&V4571(U)&V4581(R);V5418(E)&V5474(U)&V5485(R)
               weeks,
                      V223;V658(Bkt);V1292(E)&V1333(U)&V1353(R);V1998(E)&
                      V2039(U)&V2060(R);V2596(E)&V2639(U)&V2658(R);V3129(E)&
                      V3156(U)&V3171(R);V3544(E)&V3572(U)&V3588(R);V3998(E)&
                      V4027(U)&V4043(R);V4507(E)&V4570(U)&V4580(R);V5417(E)&V5473(U)&V5484(R)
          family, V335&V350(Bkt);V867&V868(Bkt),V869&V870(Bkt)&V949(Chg);
                  V1563&V1564(Bkt),V1565&V1566(Bkt);V2275&V2276(Bkt),V2277&
                  V2278(Bkt);V2902&V2903(Bkt),V2904&V2905(Bkt)
          head and wife, annual, V65
          others, annual, V67&V69&V72;V520&V948(Chq);V1221;V1923;V2524;V3077;
                          V3489;V3890;V4405;V5317
          wife
               annual, V53;V475&V945(Chq)&V987(Chq);V1148;V1849;V2449;V3035;
                       V3431;v3831;V4344&V4719;V5244
               hours per week, V245;V611(Bkt);V1369;V2077;V2675;V3186;V3604;
                               V4058;V4608(head's questionnaire)&V4891(E)&
                               V4955(U)&V4965(R);V5523
```

```
HOURS (cont.)
     Work (cont.)
          wife (cont.)
               weeks, V244;V610(Bkt);V1368;V2076;V2674;V3185;V3603;V4057;
                      V4607(head's questionnaire)&V4890(E)&V4956(U)&V4964(R);V5522
HOUSEWORK (see also CHILDREN, Child Care)
     Head
          annual, V4350;V5262
          week, V4609;V5535
     Head's and Wife's Hours, Annual, V59;V895&V946(Chq);V1592;V2304;V2931;
                                      V3296;V3716
     Help With, From Outside FU
          annual hours
               free help only, V57;V839;V1534;V2246;V2872
               total, V487;V1162;V1861;V2461
          cost
               annual, V489;V1160;V1863;V2463;V4713
               week, V4770
          whether, V291;V619;V1378;V2090;V2691;V4769
          whether, if had job, V4980(R)
          whether paid, V620;V1379;V2091;V2692;V4981(R)
     Hours Per Week by Person Doing Major Share, V617;V1376;V2088;V2689;
                                                 V3204;V3623
     Husband Help with Housework and Child Care When Wife Returned to Work, V5019
     Husband's Hours, Annual, V483;V1156;V1857;V2457;V3039;V3451
     Others in FU, Annual Hours, V63;V485;V1158;V1859;V2459;V3041;V3453;V4352;V5264
          whether do housework, V618;V1377;V2089;V2690;V3205;V3624;V4610;V5536
     Relation to Head of Person Doing Major Share, V616;V1375;V2087;V2688;
                                                    V3203;V3622
     Wife
          annual, V4711;V5260
          week, V4768;V5534
     Wife's or Unmarried Head's Hours, Annual, V481;V1154;V1855;V2455;V3037;
                                               V3449;V4350
HOUSING (see also ADDITIONS AND REPAIRS; HOME OWNERSHIP; NEIGHBORHOOD; RENT)
     Cleanliness in Dwelling Unit, V183;V803;V1492;V2204;V2831
```

Cost of,. V848&V849(Bkt);V1544&V1545(Bkt);V2256&V2257(Bkt);V2882&V2883(Bkt)

```
285
```

```
HOUSING (cont.)
     Defects of, V194;V's814-816;V's1503-1505;V's2215-2217;V's2841-2843
          insulation problems, V3955,V3956
          plumbing problems, V3947,V3948
          robberies, V3951,V3952
          structural defects, V3949,V3950
          vermin, problems, V3953,V3954
     Free
          annual rent value, V12;V457;V1130;V1831;V2431;V3025;V3421;V3821;
                             V4330;V5229
          reason for, V105;V596;V1267;V1972;V2571;V3109;V3523;V3940;V4451;V5365
          Work equivalent to rent value, V106;V459;V1132;V1833;V2433
     Furnished, Whether, V4329;V5227
     Heat Included, Whether, V4328;V5228
     Housing Quality, V387&V418;V896&V969(Chg);V1593;V2305;V2938;V4200
     Housing Status (see also HOME OWNERSHIP; HOUSING, Free; RENT), V103;
                                    V593;V1264;V1967;V2566;V3108;V3522;
                                    V3939;V4450;V5364
     Public Housing, Whether, V193;V813;V1502;V2214;V2840
     Rooms
          actual minus required, V381;V891;V1588;V2300;V2927;V3292;V3712;
                                 V4191;V5067(Bkt);V5642
          actual number of, V102;V592;V1263;V1966;V2565;V3107;V3521;V3937;
                            V4448;V5362
          persons per, V382&V411(Bkt);V892&V893(Bkt);V1589&V1590(Bkt);V2301&
                       V2302(Bkt);V2928&V2929(Bkt);V3293&V3294(Bkt);V3713&
                       V3714(Bkt);V4192&V4193(Bkt);V5068&V5069(Bkt);V5643
          required number of, V124;V591;V1168;V1869;V2469;V3018;V3438;V3838;
                              V4347;V5255
          value per, V373&V374(Bkt);V884&V885(Bkt);V1582&V1583(Bkt);V2294&
                     V2295(Bkt);V2921&V2922(Bkt);V32876V3288(Bkt);V3707&
                     V3708(Bkt);V4186&V4187(Bkt);V5062&V5063(Bkt);V5641
     Satisfaction With, V3936
     Type of Structure, V190;V810;V1499;V2211;V2837;V3938;V4449;V5363
ILLNESS (see also DISABILITY; EMPLOYMENT; HOURS)
    Was That Wife/Child/Other, (head's questionnaire) V4495(E)&V4561(U)
    Was That Husband/Child/Other, (wife's questionnaire) V4878(E)&V4945(U)
IMPRESSIONS OF FIRST FIVE-YEAR INTERVIEWING PERIOD
     Combined Level-Trend, V2790
    Financial References, V2844
```

```
IMPRESSIONS OF FIRST FIVE-YEAR INTERVIEWING PERIOD (cont.)
    Level, V2788
    Quality of Life, V2845
    Trend of Changes, V2789
INCOME (see also ASSETS; BUSINESS; LUMP SUM PAYMENTS; WELL-OFFNESS MEASURES)
    ADC, AFDC
          head and wife, V80&V256(Bkt);V523&V704(Bkt)&V832(Bkt);V1209&V1520(Bkt);
                         V1911&V2232(Bkt);V2512&V2858(Bkt);V3065&V3262(Bkt);
                         V3477&V3682(Bkt);V3877&V4160(Bkt);V4392&V5036(Bkt);V5303
          others, V3896;V4410;V5322
          whether, V4068
    ADC, AFDC, Supplemental Security or other welfare
          whether
               head and wife, V5543
               other, V5549
          help pay bills, V5544
               what, V5545
          Medicaid from
               head & wife, V5546
               others, V5550
    Alimony and Child Support (combined)
          head and wife, V261(Bkt);V709(Bkt);V1215&V1525(Bkt);V1917&V2237(Bkt);
                         V2518&V2863(Bkt);V3071&V3267(Bkt);V3483&V3687(Bkt):
                         V3883&V4165(Bkt);V4398&V5401(Bkt)
          others, V3901;V4415
     Alimony
          head and wife, V5294
    Assets (see ASSETS)
     Bonuses, Whether (see also Labor, Head, overtime and bonuses, this section), V700
     Business (see also Labor, this section; ASSETS, Business Income, annual amount,
              total), V698
     Child Support
          head and wife, V5310
          others, V5328
     Comparisons of
          five-year changes, V2844
          reason for change in, V271;V's721,722;V1387;V2099;V2705
          whether 1967 unusual, V270
          with previous year, V274;V720;V1386;V2098;V2704
```

```
INCOME (cont.)
    Contributions, Help From Relatives
         head and wife, V262(Bkt)&V's710,713(Bkts);V1216(Bkt);V1918(Bkt);
                         V2519(Bkt);V3072(Bkt);V3484(Bkt);V3885(Bkt);V4399;V5311
         others, V3903(Bkt);V4417;V5330
         whether, V712
    Cost of Earning, V84;V533;V1537;V2249;V2875
    Farm, Gross Receipts From, V249;V695(Bkt);V1381(Bkt);V2093(Bkt);
                                V2694(Bkt);V3206(Bkt);V3625(Bkt);V4065(Bkt);
                                v4611(Bkt);V5540(Bkt)
    Labor
         head
              business, V1190(Bkt);V1891(Bkt);V2492(Bkt);V3045(Bkt);
                         V3457(Bkt);V3857(Bkt);V4372;V5282
               farm, V254(Bkt-total income);V702(Bkt-total income);V1189(Bkt);
                     V1890(Bkt);V2491(Bkt);V3044(Bkt);V3456(Bkt);V3856(Bkt);
                     V4371;V5281
              overtime and bonuses, V252(Bkt);V700(Bkt);V1193(Bkt);V1894(Bkt);
                                     V2495(Bkt);V3048(Bkt);V3460(Bkt);V3860(Bkt);
                                     V4375;V5285
              professional practice or trade, V253(Bkt);V701(Bkt);V1194(Bkt);
                                               V1895(Bkt);V2496(Bkt);V3049(Bkt);
                                               V3461(Bkt);V3861(Bkt);V4376;V5286
              roomers and boarders, V1195(Bkt);V1896(Bkt);V2497(Bkt);V3050(Bkt);
                                     V3462(Bkt);V3862(Bkt);V4377;V5287
              total, V74;V514&V828(Bkt)&V's910-913(Chq);V1196&V1516(Bkt);
                     V1897&V2228(Bkt);V2498&V2854(Bkt);V3051&V3258(Bkt);
                     V3463&V3678(Bkt);V3863&V4156(Bkt);V5031&V5032(Bkt);V5627
                     V251(Bkt);V699(Bkt);V1191;V1892;V2493;V3046;V3458;V3858;
              wages,
                     V4373;V5283
         number of others with, V1930;V2531;V3084;V3496;V3908;V4422;V5335
         wife
                     V75;V516&V829(Bkt)&V914(Chq);V1198&V1517(Bkt);V1899&
              total,
                     V2229(Bkt);V2500&V2855(Bkt);V3053&V3259(Bkt);V3465&
                     V3679(Bkt);V3865&V4157(Bkt);V5033(Bkt)
              wages, V4379;V5289
    Miscellaneous
         head and wife, V711(Bkt);V1217(Bkt);V1919(Bkt);V3073(Bkt);V3485(Bkt);
                        V3886(Bkt)
         others, V3904(Bkt)
   Money, Family, V81&V339(Bkt);V529&V827(Bkt)&V's919-922(Chq)&V's990,
                   999(Dec);V1514&V1515(Bkt)&V1610(Dec);V2226&V2227(Bkt)&
                   V2322(Dec);V2852&V2853(Bkt)&V2951(Dec);V3256&V3257(Bkt)&
                   V3302(Dec);V3676&V3677(Bkt)&V3722(Dec);V4154&V4155(Bkt)&
                   V4202(Dec);V5029&V5030(Bkt)&V5077(Dec);V5626&V5651(Dec)
```

```
INCOME (cont.)
    Money, Family (cont.)
          five-year average, V2970&V2971(Bkt)
         ratio to needs, V325&V407(Bkt);V835&V836(Bkt)&V's923-926(Chg)&
                          V's991,1002(Dec);V1530&V1531(Bkt)&V1611(Dec);
                          V2242&V2243(Bkt)&V2323(Dec);V2868&V2869(Bkt)&
                          V2952(Dec);V3272&V3273(Bkt)&V3303(Dec);V3692&
                          V3693(Bkt)&V3723(Dec);V4171&V4172(Bkt)&V4203(Dec);
                          V5046(Bkt)&V5047&V5078(Dec);V5629&V5652(Dec)
    Nonmoney, V931(Chq)
    Pensions, Retirement (non-Social Security)
          head, V259(Bkt);V707(Bkt);V1213&V1523(Bkt);V1915&V2235(Bkt);
                V2516&v2861(Bkt);V3069&V3265(Bkt);V3481&V3685(Bkt);V3881&
                V4163(Bkt);V4396&V5039(Bkt);v5307
          others, V3899;V4413;V5325
    Real Net
         minus cost of earning income and hours of free child care (version 1)
               V323&V341(Bkt);V842&V843(Bkt)&V932(Chg)&V993(Dec);V1538&
               V1539(Bkt)&V1613(Dec);V2250&V2251(Bkt)&V2325(Dec);V2876&
               V2877(Bkt)&V2954(Dec)
         minus housing, V324&V342(Bkt);V856&V857(Bkt)&V's938-939(Chg)&
                         V's996,1001(Dec);V1552&V1553(Bkt)&V1616(Dec);V2264&
                         V2265(Bkt)&V2328(Dec);V2890&V2891(Bkt)&V2957(Dec)
         minus housing ratio to food needs, V327&V410(Bkt);V858&V859(Bkt)&
                                             V989(Chq)&V's997,1004(Dec);
                                             V1554&V1555(Bkt)&V1617(Dec);
                                             V2266&V2267(Bkt)&V2329(Dec):
                                             V2893&V2894(Bkt)&V2958(Dec)
         minus journey to work and support of outside dependents (Version 2)
               V850&V851(Bkt)&V933(Chq)&V1000(Dec);V1546&V1547(Bkt);V2258&
               V2259(Bkt);V2884&V2885(Bkt)
         ratio to needs, V326&V408(Bkt);V844&V845(Bkt);V852&V853(Bkt)&V's934,
                          935(Chq)&V's994,1003(Dec);V1540&V1541(Bkt);V1548&
                          V1549(Bkt)&V1614(Dec); V2252&V2253(Bkt); V2260&V2261(Bkt);
                          V2326(Dec);V2878&V2879(Bkt)&V2886&V2887(Bkt)&V2955(Dec)
          total, V322&V340(Bkt);V840&V841(Bkt);V1535&V1536(Bkt);V2247&V2248(Bkt);
                 V2873&V2874(Bkt)
    Receivers
```

number of other, V265;V717&V978(Chg);V1227;V1929;V2530;V3083;V3495; V3907;V4421;V5534

whether, V4072

with labor income, V1930;V2531;V3084;V3496;V3908;V4422;V5334

Social Security

head and wife, V258;V706(Bkt);V1212&V1522(Bkt);V1914&V2234(Bkt); V2515&V2860(Bkt);V3068&V3264(Bkt);V3480&V3684(Bkt); V3880&V4162(Bkt);V4395&V5038(Bkt);V5306

```
INCOME (cont.)
    Social Security (cont.)
          others, V3898;V4412;V5324,V5551
         whether, V4070;V4614;V5547
         whether Medicaid From Social Security
               head and wife, V5548
               others, V5552
    Supplemental Security Income
         head and wife, V3884&V4166(Bkt);V4400&V5042(Bkt);V5312
         others, V3902;V4416;V5329
         whether others had, V4073
         whether with ADC or welfare, V4069
         whether with Social Security, V4071;V4615
    Taxable
          head and wife, V76&V234(Bkt);V518&V830(Bkt)&V's915,916(Chg);
                         V1205&v1518(Bkt);V1906&V2230(Bkt);V2507&V2856(Bkt);
                         V3060&V3260(Bkt);V3472&V3680(Bkt);V3872&V4158(Bkt);
                         V4386&V5034(Bkt);V5297
          others, V's77-79;V521&V831(Bkt)&V917(Chg);V1222&V1519(Bkt);V1924&
                  V2231(Bkt);V2525&V2857(Bkt);V3078&V3261(Bkt);V3490&V3681(Bkt);
                  V3891&V4159(Bkt);V4406&V5035(Bkt);V5318
    Taxes (see TAXES)
    Transfers
          family, V918(Chg)
          head and wife, total, V525&V833(Bkt);V1220&V1526(Bkt);V1922&V2238(Bkt);
                                V2523&V2864(Bkt);V3076&V3268(Bkt);V3488&
                                V3688(Bkt);V3889&V4167(Bkt);V4404&V5043(Bkt);V5316
          miscellaneous, V1527&V1528(Bkt);V2239&V2240(Bkt);V2865&V2866(Bkt);
                         V3269&V3270(Bkt);V3689&V3690(Bkt);V4168&V4169(Bkt);
                         V4401&V5044&V5045(Bkt);V5313&V5628
          others
               miscellaneous, V4418;V5331
               total, V527&V834(Bkt);V1225&V1529(Bkt);V1927&V2241(Bkt);
                      V2528&V2867(Bkt);V3081&V3271(Bkt);V3493&V3691(Bkt);
                      V3905&V4170(Bkt);V4419&V5046(Bkt);V5332
          retirement (see Pensions, Retirement, this section; Social Security,
                      this section)
          welfare (see Welfare, this section)
          wife, V1218(Bkt);V1920(Bkt);V2521(Bkt);V3074(Bkt);V3486(Bkt);
                V3887(Bkt);V4402;V5314
    Uncommitted, V333&V348(Bkt)
```

```
INCOME (cont.)
     Unemployment and Workmen's Compensation (combined)
          head, V260(Bkt);V708(Bkt);V1214&V1524(Bkt);V1916&V2236(Bkt);V2517&V2862(Bkt);
                V3070&V3266(Bkt);V3482&V3686(Bkt);V3882&V4164(Bkt);V4397&V5040(Bkt)
          others, V3900;V4414
     Unemployment
          head, V5308
          others, V5326
    Variance in, Whether, V272
          why, V273
     Welfare, Non-ADC (see also ADC, AFDC, this section)
          effect of local welfare changes on respondent, V2699
          head and wife, V257(Bkt);V705(Bkt);V1211&V1521(Bkt);V1913&V2233(Bkt);
                         V2514&V2859(Bkt);V3067&V3263(Bkt);V3479&V3683(Bkt);
                         V3879&V4161(Bkt);V4394&V5037(Bkt);V5305
          local changes in welfare regulations, whether, V2697
               type of change, V2698
         maximum allowable earnings while receiving welfare, V2700
         others, V3897;V4411;V5323
         whether helped with bills, V5544
             what paid for, V5545
    Wife
         annual amount, V716(Bkt)
         income type, V263;V715
         labor (see Labor, Wife, this section)
         total, V264(Bkt)
         whether, V714
    Workmen's Compensation
         head, V5309
         others, V5327
INDEXES (see ATTITUDE INDEXES; BACKGROUND INDEXES; BEHAVIOR INDEXES)
INDUSTRY (see EMPLOYMENT, Occupation)
INHERITANCE (see LUMP SUM PAYMENTS)
INSURANCE (see also CARS, Insurance; HOME OWNERSHIP, Insurance)
    Free Medical Care, Whether, V158;V742;V1408;V2120;V2717
    Medical, Whether, For Head, V158;V740;V1406;V2118;V2715
          whether for whole family, V158;V741;V1407;V2119;V2716;V5546
     Settlements (see LUMP SUM PAYMENTS)
```

INTELLIGENCE TESTING Ammons Quick-Test, V195&V376(Bkt) Sentence Completion Word Test, V's2730-2742 score, V2949 INTERVIEW INFORMATION (see also DEMOGRAPHIC DATA) 1968 ID Number head's, V3;V534;V1230;V1932;V2533;V3085;V3497;V3906;V4423;V5336 wife's, V4731 1969 ID Number head's, V442;V1233;V1933;V2534;V3086;V3498;V3910;V4424;V5337 wife's, V4732 1970 ID Number head's,V1102;V1934;V2535;V3087;V3499;V3911;V4425;V5338 wife's,V4733 1971 ID Number head's, V1802;V2536;V3088;V3500;V3912;V4426;V5339 wife's, V4734 1972 ID Number head's, V2402;V3089;V3501;V3913;V4427;V5340 wife's, V4735 1973 ID Number head's, V3002;V3502;V3914;V4428;V5341 wife's, V4736 1974 ID Number head's, V3402;V3915;V4429;V5342 wife's, V4737 1975 ID Number head's, V3802;V4430;V5343 wife's, V4738 1976 ID Number head's, V4302;V5344 wife's, V4708 1977 ID Number head's, V5202

```
INTERVIEW INFORMATION (cont.)
    Date of Interview
         head, V99;V553;V1236;V1939;V2539;V3092;V3505;V3918;V4433;V5347
         wife, V4741
    Distance to Center of Nearest SMSA, V189(Bkt);V809(Bkt);V1498(Bkt);
                                         V2210(Bkt);V2836(Bkt);V3251(Bkt);
                                         V3673(Bkt);V3934&V4151(Bkt)
    Family Number, V3
    Household Number, V133
    Interviewer's ID Number
         head, V98;V552;V1235;V1938;V2538;V3091;V3504;V3917;vV432;V5346
         wife, V4740
    Interviewer's Social Security Number
         head, V97;V551;V1234;V1937;V2537;V3090;V3503;V3916;V4431;V5345
         wife, V4739
    Language Problems, Whether, V805;V1494;V2206;V2832
    Length of Interview
         head, V100;V554;V1237;V1940;V2540;V3093;V3506;V3919;V4434;V5348
         wife, V4742
    Number of Calls
        head's, V182; V802; V1491; V2203; V2829; V3249; V3671; V4150; V4701; V5619
        wife's,V5027
    Number of Questions Repeated, V185
    Number of Replies Repeated, V186
    Primary Sampling Unit, V92&V132;V535&V536;V1231&V1232;V1935&V1936
    Reading Material in DU, Whether, V184;V804;V1493;V2205;V2830
    Refusal, Whether Initially, V1107;V1807;V2408;V3008;V3408;V3808;V4308;V5208
    Respondent, Relation to Head
       head's, V180;V800;V1489;V2201;V2827;V3248;V3670;V4149;V4700;V5618
       wife's, V5026
    Segment, V's134,135
    Size of Largest City in PSU, V95;V539;V1506;V1816;V2406;V3006;V3406;
                                 V3806;V4306;V5206
    Study Number, V1;V441;V1101;V1801;V2401;V3001;V3401;V3801;V4301;V5201
    SRC Placement Number, V96;V540
    Subfamily Number, V4
    Telephone in Home, Whether, V548
    Telephone Interview, Whether
       head's, V1108;V1808;V2409;V3009;V3409;V3809;V4309;V5209
       wife's, V4709
    Who Present at Interview, V179;V799;V1488;V2200;V2826
```

```
JOBS (see EMPLOYMENT; HOURS)
JOURNEY TO WORK (see also TRANSPORTATION)
     Head
          annual cost, V471;V1144;V1845;V2445
          annual hours, V473;V1146;V1847;V2447;V3033;V3429;V3829;V4342;V5242
          miles, V674;V1309(E)&V1338(U);V2014(E)&V2043(U);V2612(E)&V2643(U);
                 V3145(E)&V3160(U);V3560(E)&V3576(U);V4015(E)&V4032(U);
                 V4530(E)&V4572(U)&V4582(R);V5439(E)&V5475(U)
          mode of, V673;V1308(E)&V1337(U);V2015(E)&V2044(U);V2613(E)&V2644(U);
                   V3146(E)&V3161(U);V3561(E)&V3577(U);V4016(E)&V4033(U);
                   V4531(E)&V4573(U)&V4583(R);V5440(E)&V5476(U)
          parking costs, whether, V675
     Wife
          annual cost, V477;V1150;V1851;V2451
          annual hours, V479;V1152;V1853;V2453;V3835;V4729
          miles, V4063;V4913(E)&V4956(U)&V4966(R)
          mode of, V4064;V4914(E)&V4957(U)&V4967(R)
LABOR DATA (see AREA DATA)
LABOR INCOME (see INCOME, Labor)
LABOR UNION
     Dues, Annual Amount, V767(Bkt);V1229;V1931;V2532
     Membership in, Whether
          head, V294;V766;V1434;V2145;V2787;V3636;V4087;V4479(E)&V4624;V5383(E)&
                V5391(E)&V5559
          wife, V4862(E)&V4929(U)
     Present Job Covered, Whether
          head, V4378(E);V5382(E)&V5390(E)
          wife, V4861(E)
LEISURE (see HOURS, Leisure; SPARE-TIME ACTIVITIES)
LINKAGE TO 1968 DATA, V2978
LOCAL AREA DATA (see AREA DATA)
```

LOCATION MEASURES (see also DEMOGRAPHIC DATA; EARLY ENVIRONMENT; INTERVIEW INFORMATION; MOBILITY; PARENTS) Region current, V361;V876;V1572;V2284;V2911;V3279;V3699;V4178;V5054;V5633 number in which head has lived, V789;V1479;V2191;V2817;V3235;V3657; V4133;V4676;V5596 number of times changed in first 5 years, V2977 State and County current, V's93,94;V's537,538&V's981,982(Chg);V's1103-1105;V's1803-1805;V's2403-2405;V's3003-3005;V's3403-3405;V's3803-3805; V's4303-4305;V's5203-5205 number of states in which head has lived, V790;V1480;V2192;V2818; V3236;V3658;V4134;V4677;V5597 number of times changed state in first 5 years, V2976 number of times changed county in first 5 years, V2975 LUMP SUM PAYMENTS Amount, V266(Bkt);V719(Bkt);V1385(Bkt);V2097(Bkt);V2703(Bkt);V3210(Bkt); V3629(Bkt);V4075(Bkt);V4619(Bkt);V5554(Bkt) Source, V267 Whether, V718;V1384;V2096;V2702;V3209;V3628;V4074;V4618;V5553 MAJOR ADULTS Number of, V71;V492;V1166;V1867;V2467;V3043;V3455;V3855;V4370;V5280 MARGINAL TAX RATE (see TAXES, Marginal Tax Rate) MARRIAGE Age at First Marriage (Head), V240&V379(Bkt) Children and (see CHILDREN) Head whether first, V247 How Long Widowed/Divorced/Separated, V241 Marital Status, V239;V607&V5671(Chg);V1365&V5672(Chg);V2072&V5673(Chg); V2670&V5674(Chq);V3181&V5675(Chq);V3598&V5676(Chq);V4053& V5677(Chg);V4063&V5678(Chg);V5502-V5504&V565~&V5680(Chg) whether ever married, V5503 what happened to previous marriage, V5504 Wife year first married, V4763

```
MEDICAL CARE (see also INSURANCE)
     Help With, Annual Amount, V4617
     Help With, Whether, V4616
MOBILITY (see also EMPLOYMENT)
     Counties, Number of Times Changed in First 5 Years, V2975
     Five-Year Mobility, V2974
     Geographic
          head,
                V363;V878&V979(Chq);V1576;V2288;V2915;V3283;V3703;V4182;V5058;V5637
          wife, V5103
     Jobs and
          motivation for moving to new job, V207
          whether moved for better job, V204;V797;V1481;V2193;V2819;V3237;
                                        V3659;V4678;V5598
          whether refused job due to no desire to move, V205;V798;V1482;V2194;
                                                         V2820;V3238;V3670;V4679;V5599
          whether steady work in current area, V206
     Length of Time at Current Residence, V101
     Moved Since Spring of Previous Year, Whether, V603&V's905,983(Chq);V1274;
                                                    V1979;V2577;V3110;V3524;
                                                    V3941;V4452;V5366
          month moved, V3942;V4453;V5367
          reason for, V604;V1275;V1980;V2578;V3111;V3525;V3943;V4454;V5368
     Moving Soon, Whether, V111;V605;V1276;V1981;V2579;V3112;V3526;V3944;V4455;V5369
          definite move, V3945;V4456;V5370
          reason for, V112;V606;V1277;V1982;V2580;V3113;V3527;V3946;V4457;V5371&V5372
     Regions
          number of different, V789;V1479;V2191;V2817;V3235;V3657;V4133;V4676;V5596
          number of times changed in first 5 years, V2977
     States
          number of different, V790;V1480;V2192;V2818;V3236;V3658;V4134;V4677;V5597
          number of times changed in first 5 years, V2976
MOTIVATION (see ACHIEVEMENT MOTIVATION)
NEEDS STANDARDS
     Annual Food Needs, V31;V494&V's957,958(Chg);V1605;V2317;V2892;V3274;V3694;V5257
          weekly, V1169;V1870;V2470;V3019;V3439;V3839;V4348;V5256
     Annual Income Needs, V32;V495&V959(Chq);V1170;V1871;V2471;V3020;V3440;
                          V3840;V4349;V5257
```

```
296
```

NEIGHBORHOOD Defects of burglaries, V3963&V3964 crimes, V3965&V3966 crowded area, V3961&V3962 juvenile delinquency, V3959&V3960 neatness of area, V3957&V3958 Number of Neighbors Known, V288;V601;V1272;V1977;V2575 Quality, V4201 Relatives in, Whether, V289;V602;V1273;V1978;V2576 Satisfaction With, V3935 Structures highest density, V192;V812;V1501;V2213;V2839 lowest density, V191;V811;V1500;V2212;V2838 OCCUPATION (see EMPLOYMENT, Occupation) ORSHANSKY RATIOS (see INCOME, Money, Family, ratio to needs, Real Net, ratio to needs, Real Net, minus housing, ratio to food needs; SOCIAL SECURITY POVERTY MEASURES; WELL-OFFNESS MEASURES) OVERTIME (see HOURS, Overtime; INCOME, Overtime; HOURLY EARNINGS, Head, overtime) PAST-PRESENT COMPARISONS (see also FUTURE EXPECTATIONS AND CHANGES; INCOME, Comparisons) Amount of Difference, V728;V1394;V2106 Reason for Difference, V762&V727&V819;V's1391-1393;V's2103-2105 Which Year Better, V725;V1390;V2102 PARENTS (see also EARLY ENVIRONMENT) Economic situation of, V317;V792;V1483;V2195;V2821;V3239;V3661;V4137;V4680;V5600 Education of head's father, V318;V793;V1484;V2196;V2822;V3240;V3662;V4138;V4681;V5601 of head's mother, V3634;V4139;V4682;V5602 of wife's father, V3608;V4108;V4753;V5572 of wife's mother, V3609;V4109;V4754;V5573 Occupation of head's father, V1458;V2170;V2796;V3222;V3655;V4119;V4663;V5583 of wife's father, V4746 of wife's mother, V4747

PARENTS (cont.) Region Where Grew Up head's father, V1574;V2286;V2913;V3281;V3701;V4180;V5056;V5635 head's mother, V1575;V2287;V2914;V3282;V3702;V4181;V5057;V5636 wife's father, V5101 wife's mother, V5102 State and/or County Where Grew Up head's father, V's1454,1455;V's2166,2167;V's2792,2793;V's3218,3219; V's3640,3641;V's4115,4116;V's4659,4660;V's5579,5580 head's mother, V's1456,1457;V's2168,2169;V's2794,2795;V's3220,3221; V's3642,3643;V's4117,4118;V's4661,4662;V's5581,5582 wife's father, V4744 wife's mother, V4745 PAYMENTS (see also CARS, Payments; HOME OWNERSHIP, Mortgage, etc.) Other Payments, V28 Total Contractual Payments, V331&V346(Bkt) PENSION PLANS (see also RETIREMENT; INCOME, Pensions, Retirement) Whether Has Company Retirement Plan, V4004 Number covered by (includes Social Security) head, V4517 wife, V4900 PROPERTY TAXES (also see HOME OWNERSHIP, Property Taxes) Annual Amount, V6;V822;V1509;V2221;V2846;V3254;V3674;V4152;V4325;V5224 Whether included in mortgage, V1969;V2568;V4324;V5223 PUBLIC HOUSING (see HOUSING, Public) QUALITY OF LIFE (see IMPRESSIONS) RACE, V181;V801;V1490;V2202;V2828;V3300;V3720;V4204;V5096;V5662 Sex and, V383 REAL INCOME (see INCOME, Real) REGION (see also EARLY ENVIRONMENT, Region; LOCATION MEASURES, Region; MOBILITY, Region; PARENTS, Region) Current, V361;V876;V1572;V2284;V2911;V3279;V3699;V4178;V5054;v5633 State and County, Current, V's93,94;V's537,538,981,982(Chg);V's1103-1105;V's1803-1805;V's2403-2405;V's3003-3005;

V's3403-3405;V's3803-3805;V's4303-4305;V's5203-5205

RELATIVES Time Spent Helping, V290 Whether Living Nearby, V289;V602;V1273;V1978;V2576 RELIGION Frequency of Attendance at Services, V284;V763;V1430;V2142;V3783 Preference head, V1431;V2187;V2813;V3231;V3653;V4129;V4693;V5617 wife, V4765 Record, Whether May head, V4692;V5616 wife, V4765 RENT (see also HOUSING, Free, for rental value where the DU is free or part of compensation for employment) Imputed, For Homeowners (see HOME OWNERSHIP, Imputed Rent) Payments, Annual, V10;F455;V1128;V1829;V2429;V3023;V3419;V3819;V4326;V5225 REPAIRS (see ADDITIONS & REPAIRS TO DWELLING UNIT; CARS, Repairs) RETIREMENT (see also INCOME, Pensions, Retirement) Whether Has Company Retirement Plan, V4004 number covered by (includes Social Security) head, V4517 wife, V4900 Whether Retired, V5477 because of health, V5478

ROOMERS (see ASSETS, Income; INCOME, Labor, head)

ROOMS (see HOUSING, Rooms)

SAFETY (see CARS, Seat Belts)

SAVINGS (see ASSETS)

SEAT BELTS, USE OF (see CARS, Seat Belts)

SEX OF HEAD, V119;V1010;V1240;V1943;V2543;V3096;V3509;V3922;V4437;V5351

SIBLINGS Brother, Oldest Living age (see AGE, Brother) education, V570;V1470;V2181;V2807 financial situation, V571;V1471;V2182;V2808 whether, V568;V1468;V2179;V2805 Number of head, V316;V567;V1467;V2178;V2804;V3230;V3652;V4127;V4671;V5591 wife, V4748 Older, Whether head, V3635;V4128;V4672;V5592 wife, V4749 Sister, Oldest Living age (see AGE, Sister) education, V574;V1474;V2185;V2811 financial situation, V575;V1475;V2186;V2812 whether, V572;V1472;V2183;V2809 whether older, V3635 SISTERS (see SIBLINGS, Sister, Oldest Living) SOCIAL SECURITY ADMINISTRATION POVERTY MEASURES (see also ORSHANSKY RATIOS), V's399-406,V409(Bkt) SOCIAL SECURITY INCOME (see INCOME, Social Security) SPARE-TIME ACTIVITIES (see also RELIGION), V's280-282;V's756,757,821;V's1422-1424;V's2134-2136;V's2775-2777 Bars, Frequency, V293;V765;V1433;V2144;V2785 Clubs, Frequency, V292;V764;V1432;V2143;V2784 Courses or Lessons, Whether, V285;V759;V1426;V2138;V2779 type of course or lesson, V760;V1427;V2139;V2780 Newspapers, Frequency, V287;F762;V1429;V2141;V2782 Number of Mentions, V283;V758;V1425;V2137;V2778 Television, Hours Spent Watching, V286;V761;V1428;V2140;V2781 SPLIT SAMPLE FILTER, V2969;V4205;V5097;V5662 SPLITOFF HEAD AND WIFE INTERVIEW MATCH Head, V4317 Wife, V4710

SPLITOFF INDICATOR (see also FAMILY COMPOSITION & CHANGE), V909;V1106;V1806; V2407;V3007;V3407; V3807;V4307;V5207 STATE AND COUNTY (see EARLY ENVIRONMENT, Region; LOCATION MEASURES, State and County; MOBILITY, State and County) STRIKES (see also EMPLOYMENT, Unemployment; HOURS, Unemployment) Head annual, V4340;V5238 weeks, V4503(E)&V4566(U);V5412(E)&V5468(U) Wife annual, V4725;V5250 weeks, V4886(E)&V4950(U);V5517 Whether in past year head, V4502(E)&V4565(U);V5411(E)&V5467(U) wife, V4885(E)&V4949(U);V5516 STRUCTURE, TYPE OF (OF DWELLING UNIT) (see HOUSING, Type of Structure) TAXES (see also DEPENDENTS; HOME OWNERSHIP, Property Taxes; MARGINAL TAX RATE) Income of family, V83;V532 of head and wife, V1208;V1910;V2511;V3064;V3476;V3876;V4390;V5301 of others, V1224;V1926;V2527;V3080;V3492;V3893;V4409;V5321 Low Income Credit, V5076;V5649 Marginal Tax Rate, V4391;V5302 TELEPHONE (see also INTERVIEW INFORMATION, Telephone in Home, Telephone Interview) Telephone in Home, whether, V548 Telephone Interview, whether head's, V1108;V1808;V2409;V3009;V3409;V3809;V4309;V5209 wife's, V4709 TELEVISION (see SPARE-TIME ACTIVITIES, Television) TIME (see HOURS) TIME USE (see HOURS; SPARE-TIME ACTIVITIES) TOTAL INCOMES (see INCOME, Money; INCOME, Real) TRANSFER INCOME (see appropriate subheadings under INCOME)

```
TRANSPORTATION (see also CARS; JOURNEY TO WORK)
    Public, V142
                    V577;V1250;V1953;V2553;V3103;V3516;V3929;V4444;V5358
          adequacy,
          availability, V576;V1249;V1952;V2552;V3102;V3515;V3928;V4443;V5357
TRAVEL TO WORK (see JOURNEY TO WORK)
UNEMPLOYMENT (see also EMPLOYMENT, Hours, unemployed)
     Head
          annual, V49;V469;V1142;V1843;V2443;V3031;V3427;V3827;V4338;V5240
          weeks, V220;V657(Bkt)&V672(Bkt);V1291(E)&V1336(U);V1997(E)&V2042(U);
                 V2595(E)&V2642(U);V3128(E)&V3159(U);V3543(E)&3575(U);V3996(E)&
                 V4030(U);V4505(E)&V4568(U);V5414(E)&V5470(U)
     Wife
          annual, V3833;V4727;V5252
          weeks, V4060;V4888(E)&V4952(U);V5519
     Whether in Past Year
                 V219(EU);V656(E);V1290(E);V1996(E);V2594(E);V3127(E);V3542(E);
          head.
                V3995(E);V4504(E)&V4567(U);V5413(E)&V5469(U)
          wife, V4887(E)&V4951(U);V5518
          number of periods of,
               head,
                      V3997(E)&V4031(U);V4506(E)&V4569(U);V's5415(E)&5416(E),
                     V's5471(U)&5472(U)
               wife, V4059;V4889(E)&V4953(U);V's5520&5521
UNION MEMBERSHIP (see also LABOR UNIONS)
     Membership in, whether
          head, V294;V766;V1434;V2145;V2787;V3636;V4087;V4479(E)&V4624;
                V's5383(E)&5391(E),V5559
          wife, V4861(E)
UTILITIES
     Annual Payments, V14;V460;V1133;V1834;V2434;V5231
VACATION (see also EMPLOYMENT; HOURS)
     Head
          weeks paid, V3990(E);V4499(E);V5408(E)
          weeks taken, V222;V653(Bkt);V1287(E):V1993(E);V2591(E);V3124(E);
                       V3539(E);V3992(E):V4501(E)&V4559(U);V5410(E)&V5461(U)
     Wife
          weeks paid, V4882(E)
          weeks taken, V4884(E),V4943(U);V5515
```

VACATION (cont.) Whether in Past Year head, V652(E);V1286(D);V1992(E);V2590(E);V3123(E);V3538(E);V3991(E); V4500(E)&V4558(U);V5409(E)&V5460(U) wife, V4883(E)&V4942(U);V5514 VETERANS (see DEMOGRAPHIC DATA, Armed Services) VOTING RECORD, V2786 WAGE (see HOURLY EARNINGS) WEIGHT Family, 1968, V439;V1609;V2321 1972, V2968;V3301;V3721;V4224;V5099 Updated, 1972, V5665 Individual, 1972, V5767 Updated, 1975, V5821 Updated, 1977, V5873 WELL-OFFNESS MEASURES Money Income, V328&V343(Bkt), V435; V837&V838(Bkt)&V's927-930(Chg)&V's992, 1005(Dec);V1532&V1533(Bkt)&V1612(Dec);V2244&V2245(Bkt)& V2324(Dec);V2870&V2871(Bkt)&V2953(Dec) Net Real Income, V329&V344(Bkt),V436;V846&V847(Bkt);V854&V855(Bkt)&V's936, 937(Chq)&V's995,1006(Dec);V1542,V1543(Bkt),V1550&V1551(Bkt)& V1615(Dec);V2254&V2255(Bkt),V2262&V2263(Bkt)&V2327(Dec); V2880&V2881(Bkt),V2888&V2889(Bkt)&V2956(Dec) Net Real Income Minus Housing, V330&v345(Bkt),V437;V860&V861(Bkt),V862& V's940,941(Chq)&V's998,1007(Dec);V1556& V1557(Bkt);V1558(Bkt)&V1618(Dec);V2268& V2269(Bkt), V2270&V2330(Dec); V2895&V2896(Bkt), V2897&V2959(Dec) WORD TEST (see INTELLIGENCE TESTING)

WORK (see EMPLOYMENT; HOURS; HOUSEWORK)

PART 2: Numerical Index of Ten-Year Family Code

This index lists the 1977 variables in numerical order with the comparable 1968-1976 variables included. Note that the 1976 heads' and wives' data are no longer listed in separate columns, since the 1977 questionnaire does not include so many data items referring to the wife as 1976.

Where blanks occur, there is no similar data item for that particular 1977 variable. Thus, this index does not contain all the merged-tape family variables. An attempt has been made to annotate small differences such as coding formats or field width variations; the code for interpretation of these will be found following this index. All variables listed herein should be comparable for analysis purposes with, perhaps, some recoding. Again, despite careful checking, errors may exist, and the user should consult the tape codes before doing analysis.

NUMERICAL INDEX OF TEN-YEAR FAMILY CODE

Description of Variable	<u>1977</u>	<u>1968</u>	<u>1969</u>	1970	<u>1971</u>	<u>1972</u>	1973	1974	<u>1975</u>	1976	
1977 Interview Number	5202										
Current State	5203	93	537	1103	1803	2403	3003	3403	3803	4303	
Current County	5204	94		1104	1804	2404	3004	3404	3804	4304	
Current State and County	5205		538	1105	1805	2405	3005	3405	3805	4305	
Size Largest City in SMSA	5206	95ª	539 ^a	1506	1816	2406	3006	3406	3806	4306	
Splitoff Indicator	5207		909	1106	1806	2407 ^b	3007	3407	3807	4307	
Whether Refused	5208			1107	1807	2408	3008	3408	3808	4308	305
Whether Phone Interview	5209			1108 [°]	1808	2409	3009	3409	3809	4309	
Family Composition Change	5210		542 [°]	1109	1809	2410	3010	3410	3810	4310	
Number Moved In	5211	128 ^{d,e}	543 ^e	1110	1810	2411	3011	3411	3811	4311	
Mover-in's Relation to Head	5212	129	544	1111	1811	2412	3012	3412	3812	4312	
Number Moved Out	5213	130 ^{d,e}	545 ^e	1112	1812	2413	3013	3413	3813	4313	
Mover-out's Relation to Head	5214	131	546	1113	1813	2414	3014	3414	3814	4314	
Current Family Composition	5215	114 ^f	547	1114	1814	2415	3015	3415	3815	4315	

Description of Variable	1977	1968	1969	1970	<u>1971</u>	1972	<u>1973</u>	1974	1975	1976
Quality of Match	5216		541	1115	1815	2416	3016	3416	3816	4316
Home Owner's House Value	5217	5 ^g	449 ^g	1122 ^g	1823 ^g	2423 ^g	3021 ^g	3417 ^g	3817	4318
Accuracy of House Value	5218	7	450	1123	1824	2424	3022	3418	3818	4319
Remaining Mortgage Principal	5219		451	1124	1825	2425				4320
Accuracy of Remaining Mortgage Principal	5220	319	452	1125	1826	2426				4321
Annual Mortgage Payments	5221	8 ^{c c}	453 ^{cc}	1126 ^{cc}	1827 ^{cc}	2427 ^{cc}				4322
Accuracy of Mortgage Payments	5222	9	454	1127	1828	2428				4323 306
Whether Taxes Included In Mortgage Payments	5223				1969	2568				4324
Annual Property Taxes	5224	6 ^{dd}	822^{dd}	1509 ^{dd}	2221^{dd}	2846^{dd}	3254^{dd}	3674^{dd}	4152^{dd}	4325
Renter's Annual Rent	5225	10	455	1128	1829	2429	3023	3419	3819	4326
Accuracy of Annual Rent	5226	11	456	1129	1830	2430	3024	3420	3820	4327
Whether Heating Included In Rent	5227									4328
Whether DU is Rented Furnished	5228									4329
Annual Value if Rented	5229	12	457	1130	1831	2431	3025	3421	3821	4330

Description of Variable	<u>1977</u>	1968	1969	1970	<u>1971</u>	1972	1973	<u>1974</u>	<u>1975 </u>	1976
Accuracy of Value if Rented	5230	13	458	1131	1832	2432	3026	3422	3822	4331
Utilities	5231 ^e	14 ^g	460	1133	1834	2434				
Annual Work Hours	5232	47	465	1138	1839	2439	3027	3423	3823	4332
Accuracy, Annual Work Hours	5233	48	466	1139	1840	2440	3028	3424	3824	4333
Illness Hours of Others-Head	5234									4334
Accuracy of Illness Hours of Others-Head	5235									4335
Annual Hours of Illness-Head	5236	51 ^h	467	1140	1841	2441	3029	3425	3825	4336
Accuracy, Annual Hours of Illness-Head	5237	52	468	1141	1842	2442	3030	3426	3826	4337 307
Annual Strike Hours-Head	5238									4340
Accuracy, Annual Strike Hours-Head	5239									4341
Annual Unemployment Hours- Head	5240	49	469	1142	1843	2443	3031	3427	3827	4338
Accuracy of Annual Unemploy- ment Hours-Head	5241	50	470	1143	1844	2444	3032	3428	3828	4339
Annual Journey to Work Hours-Head	5242		473	1146	1847	2447	3033	3429	3829	4342
Accuracy of Journey to Work Hours-Head	5243		474	1147	1848	2448	3034	3430	3830	4343
Wife's Annual Work Hours	5244	53	475	1148	1849	2449	3035	3431	3831	4344, 4718 ^{aa}

Description of Variable	<u>1977</u>	<u>1968</u>	<u>1969</u>	1970	1971	<u>1972</u>	<u>1973</u>	1974	<u>1975</u>	1976	
Accuracy, Wife's Annual Work Hours	5245	54	476	1149	1850	2450	3036	3432	3832	4345 4720 ^ª	a
Illness Hours of Others - Wife	5246									4721	
Accuracy of Illness Hours of Others - Wife	5247									4722	
Annual Hours of Illness - Wife	5248									4723	
Accuracy of Annual Hours of Illness - Wife	5249									4724	
Annual Strike Hours - Wife	5250									4725	
Accuracy of Annual Strike Hours - Wife	5251									4726	308
Annual Unemployment Hours - Wife	5252								3833	4727	
Accuracy of Annual Unemploy- ment Hours - Wife	- 5253								3834	4728	
Family Size	5254	115 ^e	493 ^e	1167	1868	2468	3017	3437	3837	4346	
Number of Rooms Required	5255	124	591	1168	1869	2469	3018	3438	3838	4347	
Weekly Food Need	5256			1169	1870	2470	3019	3439	3839	4348	
Annual Need Standard	5257	32	495	1170	1871	2471	3020	3440	3840	4349	
Annual Child Care Hours	5258									4716	
Annual Child Care Cost	5259									4717	

Description of Variable	1977	1968	1969	1970	<u>1971</u>	1972	1973	1974	1975	1976	
Annual Housework Hours - Wife	5260		481 ^{bb}	1154^{bb}	1855 ^{bb}	2455 ^{bb}	3037 ^{bb}	3449 ^{bb}		4711	
Accuracy of Housework Hours - Wife	5261		483 ^{bb}	1155 ^{bb}	1856 ^{bb}	2456^{bb}	3038 ^{bb}	3450^{bb}		4712	
Annual Housework Hours - Head	5262		481, 483 ^{bb}	1154, 1156 ^{bb}	1855, 1857 ^{bb}	2455, 2457 ^{bb}	3037, 3039 ^{bb}	3449, 3451 ^{bb}		4350	
Accuracy of Housework Hours - Head	5263		482, 484 ^{bb}	1155, 1157 ^{bb}	1856, 1858 ^{bb}	2456, 2458 ^{bb}	3452 ^{bb}	3450, 3452 ^{bb}		4351	
Annual Housework Hours of Others	5264		485	1158	1859	2459	3041	3453		4352	
Accuracy of Others' Housework Hours	5265		486	1159	1860	2460	3042	3454		4353	
Number of Persons for Whom Food Stamps Issued	5266								3843	4356	309
Amount Spent on Food Stamps <u>Last Month</u>	5267								3844	4357	
Accuracy, Amt. Spent on Food Stamps Last MO.	5268								3845	4358	
Amt. Saved with Food Stamps <u>Last Month</u>	5269								3846	4359	
Accuracy, Amt. Saved with Food Stamps <u>Last MO.</u>	5270								3847	4360	
Annual Food Expenditure	5271	37 ⁱ	500 ⁱ	1175 ⁱ	1876^{i}	$2476^{i,z}$		3441	3841	4354	
Accuracy, Food Expenditure	5272	38 ⁱ	501 ⁱ	1176 ⁱ	1877 ⁱ	2477		3442	3842	4355	
Annual Amt. Spent Eating out	5273		506	1185	1886	2480		3445	3853	4368	
Accuracy, Annual Amt. Spent Eating Out	5274		507	1186	1887	2481		3446	3854	4369	

Description of Variable	1977	1968	1969	1970	1971	1972	1973	1974	1975	1976	
Amt. Spent on Food Stamps, Previous Year	5275								3849	4362	
Accuracy, Amt. Spent on Food Stamps, Prev. Yr.	5276								3850	4363	
Amt. Saved with Food Stamps, Previous Yr.	5277	45 ^{g,j}	510 ^j	1183 ^j	1884 ^j	2478		3443	3851	4364	
Accuracy, Amt. Saved with Food Stamps, Prev. Yr.	5278	46 ^j	511 ^j	1184 ^j	1885 ^j	2479		3444	3852	4365	
Number of Months Used Food Stamps Last Year	5279									4367	
Number of Major Adults	5280	71 ^k	492	1166	1867	2467	3043	3455	3855	4370	
Labor Part of Farm Income- Head	5281			1189 ^m	1890 ^m	2491 ^m	3044 ^m	3456 ^m	3856 ^m	4371	310
Labor Part of Business Income - Head	5282			1190 ^m	1891 ^m	2492 ^m	3045 ^m	3457 ^m	3857 ^m	4372	
Annual Wages - Head	5283			1191	1892	2493	3046	3458	3858	4373	
Accuracy, Head's Annual Wages	5284			1192	1893	2494	3047	3459	3859	4374	
Bonus, Overtime, Commis- sions - Head	5285			1193 ^m	1894 ^m	2495 ^m	3048 ^m	3460 ^m	3860 ^m	4375	
Professional Practice or Trade - Head	5286	253	701	1194 ^m	1895 ^m	2496 ^m	3049 ^m	3461 ^m	3861 ^m	4376	
Labor Part of Income from Roomers, etc.	5287 ^g			1195 ^m	1896 ^m	2497 ^m	3050 ^m	3462 ^m	3862 ^m	4377	
Accuracy, Head's Labor Income, Except Wages	5288	85	515	1197	1898	2499	3052	3464	3864	4378	

Description of Variable	1977	1968	1969	1970	1971	1972	1973	1974	1975	1976
Total Labor Income - Wife	5289	75	516	1198	1899	2500	3053	3465	3865	4379
Accuracy, Wife's Total Labor Income	5290	86	517	1199	1900	2501	3054	3466	3866	4380
Asset Part of Farm Income - Head and Wife	5291			1200 ^m	1901 ^m	2502 ^m	3055 ^m	3467 ^m	3867 ^m	4381
Asset Part of Business Income - Head and Wife	5292			1201 ^m	1902 ^m	2503 ^m	3056 ^m	3468 ^m	3868 ^m	4382
Asset Part of Income from Roomers, etc.	5293 ^g			1202 ^m	1903 ^m	2504 ^m	3057 ^m	3469 ^m	3869 ^m	4383
Alimony - Head and Wife	5294 ^g			1215 ⁱⁱ	1917 ⁱⁱ	2518 ⁱⁱ	3071 ⁱⁱ	3483 ⁱⁱ	3883 ⁱⁱ	4398 ⁱⁱ
Income from Rent, Interest, Dividends, etc.	5295	255 ^m	703 ^m	1203 ^m	1904 ^m	2505 ^m	3058 ^m	3470 ^m	3870 ^m	4384 311
Wife's Asset Income	5296			1204 ^m	1905 ^m	2506 ^m	3059 ^m	3471 ^m	3871 ^m	4385
Total Taxable Income - Head and Wife	5297	76	518	1205	1906	2507	3060	3472	3872	4386
Accuracy, Head & Wife's Asset Income	5298	87	519	1206	1907	2508	3061	3473	3873	4387
Amt. Contributed to Outside Dependents	5299	82 ^g	530 ^{ª,g}	1228	1908	2509	3062	3474	3874	4388
Number of Dependents	5300			1207	1909	2510	3063	3475	3875	4389
Total Taxes - Head & Wife	5301			1208	1910	2511	3064	3476	3876	4390
Marginal Tax Rate - Head and Wife	5302									4391

Description of Variable	1977	1968	1969	1970	1971	1972	1973	1974	1975	1976
ADC & AFDC Payments - Head and Wife	5303		523	1209	1911	2512	3065	3477	3877	4392
Accuracy, Head & Wife's ADC & AFDC Payments	5304		524	1210	1912	2513	3066	3478	3878	4393
Other Welfare - Head and Wife	5305			1211	1913	2514	3067	3479	3879	4394
Social Security - Head and Wife	5306			1212	1914	2515	3068	3480	3880	4395
Other Retirement Pay - Head	5307			1213	1915	2516	3069	3481	3881	4396
Unemployment Compensation - Head	5308			1214 ^{jj}	1916 ^{jj}	2517 ^{jj}	3070 ^{jj}	3482 ^{jj}	3882 ^{jj}	4397 ^{jj}
Workmen's Compensation - Head	5309 ⁹			1214 ^{jj}	1916 ^{jj}	2517 ^{jj}	3070 ^{jj}	3482 ^{jj}	3882 ^{jj}	4397 ^{jj} 312
Child Support - Head	5310			1215 ⁱⁱ	1917 ⁱⁱ	2518 ⁱⁱ	3071 ⁱⁱ	3483 ⁱⁱ	3883 ⁱⁱ	4398 ⁱⁱ
Help from Relatives - Head	5311 ^g	262 ^m	710 ^m	1216 ^m	1918 ^m	2519 ^m	3072 ^m	3484 ^m	3885 ^m	4400
Supplemental Security Income - Head & Wife	5312 ^g								3884	4399
Miscellaneous Transfers -	5313 ^g		711^{m}	1217 ^m	1919^m	2520 ^m	3073^{m}	3485^{m}	3886 ^m	4401
Head				1218 ^m	1920 ^m	2521 ^m	3074 ^m	3486^{m}	3887 ^m	4400
Wife's Transfer Income	5314									4402
Accuracy, Transfers except ADC-Head & Wife	5315			1219	1921	2522	3075	3487	3888	4403
Total Transfer Income - Head and Wife	5316		525	1220	1922	2523	3076	3488	3889	4404
Annual Work Hours - Others	5317		520	1221	1923	2524	3077	3489	3890	4405

Description of Variable	1977	1968	1969	1970	1971	1972	1973	1974	1975	1976
Total Taxable Income - Others	5318	79	521	1222	1924	2525	3078	3490	3891	4406
Accuracy, Others' Taxable Income	5319		522	1223	1925	2526	3079	3491	3892	4407
Asset Portion of Others' Taxable Income	5320 ^m								3894	4408 ^m
Total Taxes - Others	5321			1224	1926	2527	3080	3492	3893	4409
ADC, AFDC Income - Others	5322								3896	4410
Other Welfare - Others	5323								3897	4411
Social Security - Others	5324								3898	4412
Retirement Income - Others	5325								3899	4413 313
Unemployment - Others	5326								3900 ^{jj}	4414 ^{jj}
Workmen's Comp Others	5327								3900 ^{jj}	4414 ^{jj}
Child Support - Others	5328								3901 ⁱⁱ	4415 ⁱⁱ
Supplemental Security Income - Others	5329								3902	4416
Help from Relatives - Others	5330								3903 ^m	4417
Misc. Transfers - Others	5331								3904 ^m	4418
Total Transfer Income of Others	5332		527	1225	1927	2528	3081	3493	3905	4419
Accuracy, Others' Transfer Income	5333		528	1226	1928	2529	3082	3494	3906	4420
Number of Income Receivers (other than Head & Wife)	5334	265°	717 ^e	1227	1929	2530	3083	3495	3907	4421

Description of Variable	1977	1968	1969	1970	1971	1972	1973	1974	1975	1976	
Number of Labor Income Receivers (other than Head & Wife)	5335				1930	2531	3084	3496	3908	4422	
1968 Interview Number	5336	3	534	1230	1932	2533	3085	3497	3909	4423, 4731	
1969 Interview Number	5337		442	1233	1933	2534	3086	3498	3910	4424, 4732	
1970 Interview Number	5338			1102	1934	2535	3087	3499	3911	4425, 4733	
1971 Interview Number	5339				1802	2536	3088	3500	3912	4426, 4734	
1972 Interview Number	5340					2402	3089	3501	3913	4427, 4735 314	4
1973 Interview Number	5341						3002	3502	3914	4428, 4736	
1974 Interview Number	5342							3402	3915	4429, 4737	
1975 Interview Number	5343								3802	4430, 4738	
1976 Interview Number	5344									4302	
Interviewer's Social Security Number	5345	97	551	1234	1937	2537	3090	3503	3916	4431, 4739	
Interviewer's Interview Number	5346	98	552	1235	1938	2538	3091	3504	3917	4432, 4740	
Date of Interview	5347	99 ¹	553 ¹	1236 ¹	1939	2539	3092	3505	3918	4433, 4741	
Length of Interview	5348	100	554	1237	1940	2540	3093	3506	3919	4434, 4742	

Description of Variable	1977	1968	1969	1970	1971	1972	1973	1974	1975	1976
Number in Family	5349	115	549	1238	1941	2541	3094	3507	3920	4435
Age of Head	5350	117	1008	1239	1942	2542	3095	3508	3921	4436
Sex of Head	5351	119	1010	1240	1943	2543	3096	3509	3922	4437
Age of Wife	5352	118	1011	1241	1944	2544	3097	3510	3923	4438, 4743
Number of Children in FU	5353	398 ^g	550	1242	1945	2545	3098	3511	3924	4439
Age of Youngest Child	5354	120 ^m	1013 ^m	1243	1946	2546	3099	3512	3925	4440
Whether Children Under 25 in FU	5355		555	1244	1947	2547	3100	3513	3926	4441
Whether Children Stopped School	5356		559 ⁿ	1248	1951	2551	3101	3514	3927	4442
Whether Public Trans- portation Near	5357		576	1249	1952	2552	3102	3515	3928	4443
Adequacy of Public Transportation	5358		577	1250	1953	2553	3103	3516	3929	4444
Whether Owns Car or Truck	5359	140 ⁿ	578	1251	1954	2554	3104	3517	3930	4445
Number of Cars and Trucks Owned	5360	143	581	1254	1957	2557			3931	4446
Total Miles Driven During Year	5361							3520	3932	4447
Actual Number of Rooms	5362	102	592	1263	1966	2565	3107	3521	3937	4448
Type of Housing	5363	190^{n}	810 ⁿ	1499 ⁿ	2211 ⁿ	2837 ⁿ			3938	4449
Whether Owns or Rents	5364	103	593	1264	1967	2566	3108	3522	3939	4450
Reason for Free Rent	5365	105	596	1267	1972	2571	3109	3523	3940	4451

Description of Variable	1977	1968	1969	1970	1971	1972	1973	1974	1975	1976	
Whether Moved Since Spring	5366		603	1274	1979	2577	3110	3524	3941	4452	
Month of Most Recent Move	5367								3942	4453	
Why Moved	5368		604 ⁿ	1275 ⁿ	1980 ⁿ	2578 ⁿ	3111 ⁿ	3525 ⁿ	3943	4454	
Whether Might Move	5369	111 ⁿ	605 ⁿ	1276	1981	2579	3112	3526	3944	4455	
Certainty of Future Move	5370								3945	4456	
Why Might Move	5371	112"	606 ⁿ	1277 ⁿ	1982 ⁿ	2580 ⁿ	3113 ⁿ	3527 ⁿ	3946	4457	
Why Might Move If Don't Know	5372										
Employment Status - Head	5373	196	639	1278	1983	2581	3114	3528	3967	4458	
Occupation Code - Head (E)	5374	197 ^{n, o}	640 ^{n, o}	1279 ⁿ	1984 ⁿ	2582^n	3115 ⁿ	3530 ⁿ	3968 ⁿ	4459	
Industry Code - Head (E)	5375				1985	2583	3116	3531	3969	4460	316
Whether Works for Self, Someone Else, or Both (E)	5376	198	641	1280	1986	2584	3117	3532	3970	4461	
(Works for <u>Someone Else</u>):											
Whether Works for Government (E)	5377								3971	4462	
How Often Supervisor Checks Up (E)	5378										
Whether Supervises Other Employees (E)	5379								3979 ^{ee}	4463	
Number Supervised (E)	5380								3980 ^{m,ee}	4464	
Whether Has Say About Others's Pay/Promotions											
(E)	5381								3981 ^{ee}	4465	

Description of Variable	1977	1968	1969	1970	1971	1972	1973	1974	1975	1976
Whether Current Job Covered By Union Contract (E)	5382									4478 ^{kk}
Whether Member of That Union (E)	5383									4479 ^{kk}
Number of Months Worked For Present Employer	5384									4480^{kk}
Works for Both <u>Someone</u> lse and Sel <u>f</u>):										
When for Others, Whether Works for Government (E)	5385								3975	4467
How Often Supervisor Checks-up	5386									317
Whether Supervises Other Employees (E)	5387								3979 ^{ee}	4468
Number Supervised (E)	5388								3980 ^{m,ee}	4469
Whether Has Say About Others' Pay/Promotions (E)	5389								3981 ^{ee}	4470
Whether Current Job Covered By Union Contract (E)	5390									4478 ^{kk}
Whether Member of That Union (E)	5391									4479 ^{kk}
Number of Months Worked For Present Employer	5392									4480
When for Self, Whether Employ Other People (E)	5393								3973	4473
Number of Persons Employed (E)	5394								3974 ^m	4474

Desc	cription of Variable	1977	1968	1969	1970	1971	1972	1973	1974	1975	1976	
Works	<pre>for <u>Self Only</u>):</pre>											
	ther Employ Other cople (E)	5395								3977	4476	
Numb	per Persons Employed (E)	5396								3978 ^m	4477	
	per of Months at resent Position (E)	5397	$200^{n,ff}$	642 ^{ff}	1281 ^{ff}	1987 ^{ff}	2585 ^{ff}	3118 ^{ff}	3533 ^{ff}	3983, 3984 ^{ff}	4488	
Mont	h Started Job (E)	5398								3985	4489	
	Happened to Previous bb (E)	5399	201°	643	1282	1988	2586	3119	3534	3986	4490	
	ther Present Job etter or Worse (E)	5400	202 ⁿ	645	1284	1990	2588	3121	3535	3988	4491	318
Why	Better or Worse (E)	5401		646	1285	1991	2589	3122	3536	3989	4492	
Pres	sent Job Pay More? (E)	5402		644	1283	1989	2587	3120	3537	3987	4493	
Be	ther Missed Work ecause Others were ll (E)	5403		654 ^{gg}	1288 ^{gg}	1994 ^{gg}	2 5 9 2 ^{g g}	3125 ^{gg}	3540 ^{gg}	3993 _{aa}	4494	
	ation to Head of ll Other (E)	5404									4495	
Du	per of Weeks Missed de to Others' Illness E) - Head	5405	221 ^{m,gg}	655 ^{m,gg}	1289 ^{gg}	1995 ^{gg}	2593 ^{gg}	3126 ^{gg}	3541 ^{gg}	3994 ^{gg}	4496	
	ther Missed Work Because elf Ill (E)	5406		654 ^{gg}	1288 ^{gg}	1994 ^{gg}			3540 ^{gg}	3993 ^{gg}	4497	
Du	per of Weeks Missed ue to Illness of elf (E) - Head	5407	221 ^{m,gg}	655 ^{m,gg}	1289 ^{gg}	1995 ^{gg}	2593 ^{gg}	3126 ^{gg}	3541 ^{gg}	3994 ^{aa}	4498	

Description of Variable	1977	1968	1969	1970	1971	1972	1973	1974	1975	1976
Number of Weeks Paid Vacation (E) - Head	5408								3990	4499
Whether Took Vacation (E)	5409		652	1286	1992	2590	3123	3538	3991	4500
Number Weeks of Vacation (E) - Head	5410	222 ^m	653 ^m	1287	1993	2591	3124	3539	3992	4501
Whether on Strike (E)	5411		656 ^{gg}	1290 ^{gg}	1996 ^{gg}	2594 ^{gg}	3127 ^{gg}	3542 ^{gg}	3995 ^{gg}	4502
Number of Weeks Missed on Strike (E) - Head	5412	220 ^{m,o,} gg	657 ^{m,gg}	1291 ^{gg}	1997 ^{gg}	2595 ^{gg}	3128 ^{gg}	3543 ^{gg}	3996 ^{aa}	4503
Whether Unemployed	5413		656 ⁹⁹	1290 ^{gg}	1996 ^{gg}	2594 ^{gg}	3127 ^{gg}	3542 ^{gg}	3995 ^{gg}	4504
Number of Weeks Unemployed (E) - Head	5414	220 ^{m,o,}	657 ^{m,gg}	1291 ^{gg}	1997 ^{gg}	2595 ^{gg}	3128 ^{gg}	3543 ^{gg}	3996 ^{gg}	4505
Whether Unemployed 1, 2, or More Periods (E) - Head	5415									
Number of Periods of Unemployment (E)	5416								3997	4506
Number of Weeks Worked on Main Job in Previous Year (E)	5417	2 2 3 ^{m , o}	658 ^m ,°	1292	1998	2596	3129	3544	3998	4507
Number of Hours/Week Worked on Main Job (E)	5418	225 ^{m, o}	659 ^{m, °}	1293	1999	2597	3130	3545	3999	4508
Whether Overtime	5419									
Whether Salaried or Paid by Hour (E)	5420					2600^{hh}	3133 ^{hh}	3548^{hh}	4002^{hh}	4509
Regular Salary (per (Hour Basis) (E)	5421			1297^{hh}	2003 ^{p,hh}	$2601^{\rm hh}$	3134^{hh}	354g ^{hh}	4003^{hh}	4510

Description of Variable	1977	1968	1969	1970	1971	1972	1973	1974	1975	1976
Whether Paid for Overtime (E)	5422			$1294^{\rm hh}$	2000 ^{hh}	2598^{hh}	3131 ^{hh}	3546^{hh}	4000^{hh}	4511
Salaried Overtime (per Hour Basis) (E)	5423		667^{hh}	1295 ^{hh}	2001 ^{hh}	$259g^{hh}$	3132^{hh}	$3547^{\rm hh}$	$4001^{\rm hh}$	4512
Regular Hourly Wage for Hourly Employees (E)	5424			1297 ^{hh}	2003 ^{p,hh}	2601^{hh}	$3134^{\rm hh}$	$3549^{\rm hh}$	$4003^{\rm hh}$	4513
Overtime Hourly Wage for Hourly Employees (E)	5425		667^{hh}	1295^{hh}	2001 ^{hh}	$259g^{hh}$	3132^{hh}	3546^{hh}	4001^{hh}	4514
Mode of Pay if not Salaried or Hourly (E)	5426									4515
Overtime Hourly Pay for Nonsalaried, Nonhourly Employees (E)	5427			1297 ^{hh}	2003 ^{p,hh}	2601 ^{hh}	3134 ^{hh}	3549 ^{hh}	4003^{hh}	4516
Whether Extra Job (E)	5428	227 ⁿ	660	1298	2004	2602	3135	3550	4005	4518
Occupation-Extra Job	5429	228 ⁿ	661 ⁿ	1299 ⁿ	2005 ⁿ	2603 ⁿ	3136 ⁿ	3551 ⁿ	4006 ⁿ	4519
Total Number of Extra Jobs (E)	5430	227 ⁿ	662 ⁿ	1300	2006	2604	3137	3552	4007	4520
Hourly Wage on Extra Job (E)	5431	229	663	1301	2007	2605	3138	3553	4008	4521
Number of Weeks Worked on Extra Job (E)	5432		664 ^m	1302	2008	2606	3139	3554	4009	4522
Number of Hours/Week Worked on Extra Job (E)	5433		665 ^m	1303	2009	2607	3140	3555	4010	4523
Whether Could Have Worked More	5434	230	666	1304	2010	2608	3141	3556	4011	4524
Pay/Hour for Extra Work (E)	5435									4525

Description of Variable	1977	1968	1969	1970	1971	1972	1973	1974	1975	1976
Whether Wanted More Work (E)	5436	231	668	1305	2011	2609	3142	3557	4012	4527
Whether Could Have Worked Less (E)	5437	232	669	1306	2012	2610	3143	3558	4013	4528
Whether Wanted Less Work (E)	5438	233	670	1307	2013	2611	3144	3559	4014	4529
Number of Miles to Work (E)	5439		674°	1309	2014	2612	3145	3560	4015	4530
Mode Transportation to Work (E)	5440		673 ^{c, o}	1308	2015	2613	3146	3561	4016	4531
Occupation-Job Sought (U)	5441		$640^{n,o}$	1326 ⁿ	2031 ⁿ	2631 ⁿ	3148 ⁿ	3563 ⁿ	4018 ⁿ	4542
Pay Per Hour Sought (U)	5442		647	1327	2032	2632	3149	3564	4019	4544 321
Whether Needs Training (U)	5443		648	1328	2033	2633	3150	3565	4020	4545
What Doing to Find Job (U)	5444		649 ^q	1329	2034	2634	3151	3566	4021	4546
Number of Places Looked for Job (U)	5445	236 ⁿ	650	1330	2035	2635	3152	3567	4022	4547
Whether Bad Jobs - Location (U)	5446									
Whether Bad Jobs - Hours (U)	5447									
Whether Jobs Not Worth Taking (U)	5448	237°	686°	1343	2049	2649	3162	3578	4034	
Pay/Hour - Jobs Not Worth Taking (U)	5449	238°	687°	1344	2050	2650	3163	3579	4035	
Whether Would Move for Job (U)	5450		688°	1345	2051	2651	3164	3580	4036	

Description of Variable	1977	1968	1969	1970	1971	1972	1973	1974	1975	1976	
Pay/Hour to Move (U)	5451		689°	1346	2052	2652	3165	3581	4037		
Why Wouldn't Move for Job(U)	5452		690 ^{n, o}	1347 ⁿ	2053	2653	3166	3582	4038		
Number of Weeks Looking for Work (U)	5453										
Whether Ever Had Job (U)	5454									4552	
Occupation-Last Job (U)	5455			1331 ⁿ	2036 ⁿ	2636 ⁿ	3153 ⁿ	3569 ⁿ	4023 ⁿ	4553	
Industry-Last Job (U)	5456				2037	2637	3154	3570	4024	4554	
Whether Supervised Others (U)	5457								4025	4555	
What Happened to Previous Job (U)	5458	201 ^{n,o}	651 ⁿ	1332 ⁿ	2038 ⁿ	2638 ⁿ	3155 ⁿ	3571 ⁿ	4026	4556	322
Year Last Worked (U)	5459									4557	
Whether Took Vacation (U)	5460									4558	
Number Weeks Vacation (U)	5461									4559	
Whether Missed Work Because Others Ill (U)	5462									4560	
Relation to Head of Ill Other (U)	5463									4561	
Number of Weeks Missed Due To Others' Illness (U)	5464		671 ^{m,g}	^g 1335 ^{gg}	2041 ^{gg}	2641 ^{gg}	3158 ^{gg}	3574 ^{gg}	4029 ^{gg}	4562	
Whether Missed Work Because Self Ill (U)	5465									4563	

Description of Variable	<u>1977</u>	1968	<u>1969</u>	<u>1970</u>	<u>1971</u>	1972	1973	1974	1975	1976	-
Number of Weeks Missed Due to Illness of Self (U)	5466		671 ^{m,gg}	1335 ^{gg}	2041 ^{gg}	2641 ^{gg}	3158 ^{gg}	3574 ^{gg}	4029 ^{gg}	4564	
Whether on Strike (U)	5467									4565	
Number of Weeks Missed on Strike (U)	5468		672 ^{m,g}	^a 1336 ^{gg}	2042 ^{gg}	2642 ^{gg}	3159 ^{gg}	3575 ^{gg}	4030 ^{gg}	4566	
Whether Unemployed (U)	5469		672 ^{m,gg}	^a 1336 ^{gg}	2042 ^{gg}	2642gg	3159 ^{gg}	3575 ^{gg}	4030 ^{gg}	4567	
Number of Weeks Unemployed (U)	5470									4568	
Unemployed 1, 2 or More Periods (U)	5471								4031	4569	
Number of Periods of Unemployment (U)	5472										323
Number of Weeks Worked (U)	5473	223 ^{m, o}	658 ^{m, o}	1333	2039	2639	3156	3572	4027	4570	
Number of Hours/Week Worked (U)	5474	225 ^{m, o}	659 ^{m, o}	1334	2040	2640	3157	3573	4028	4571	
Number of Miles to Work (U)	5475		674°	1338	2043	2643	3160	3576	4032	4572	
Mode of Transportation to Work	5476									4573	
Whether Retired (R)	5477										
Whether Retired Due to Health (R)	5478										
Whether Worked Last Year (R)	5479			1350	2056	2654	3167	3583	4039	4575	
Whether Might Go To Work (R)	5480		693	1351	2057	2655	3168	3584	4040	4576	
Number of Years from Now To Work (R)	5481									4577	

Description of Variable	1977	1968	1969	1970	1971	1972	1973	1974	1975	1976	
Occupation (R)	5482	197°	640°	1352	2058	2656	3169	3586	4041	4578	
Industry (R)	5483				2059	2657	3170	3587	4042	4579	
Number of Weeks Worked	5484	2 2 3 ^{m , o}	658 ^{m, o}	1353	2060	2658	3171	3588	4043	4580	
Hours/Week Worked (R)	5485	2 2 5 ^{m , o}	659 ^{m, o}	1354	2061	2659	3172	3589	4044	4581	
Whether Still Working (R)	5486										
Reason for Leaving Job (R)	5487									4584	
Whether Might Get New Job (R)5488			1355	2062	2660	3173	3590	4045	4585	
Number of Years Until Gets	F 4 0 0									4586	
New Job (R)	5489										
Will/Won't Get Job (R)	5490									4587	324
Type of New Job (R)	5491		681°	1356 ⁿ	2063	2661	3174	3591	4046	4590	
Pay/Hour on New Job (R)	5492		682°	1357	2064	2662	3175	3592	4047	4591	
Whether Training Needed (R)	5493		683°	1358	2065	2663	3176	3593	4048	4593	
How Could Get Training (R)	5494									4594	
Whether Getting Training	5405									4505	
Now (R)	5495									4595	
Whether Looking for Job	5496									4596	
Number of Places Looked for New Job (R)	5497	236 ^{n, o}	685°	1360	2067	2665	3178	3595	4050	4597	
Whether Bad Jobs - Location (R)	5498										
Whether Bad Jobs - Hours (R) 5499										

Description of Variable	<u>1977</u>	1968	1969	<u>1970</u>	1971	<u>1972</u>	<u>1973</u>	1974	<u>1975</u>	1976
Whether Jobs Not Worth Taking (R)	5500	237°	686°	1361	2068	2666	3179	3596	4051	
Pay/Hour - Jobs Not Worth Taking	5501	238°	687°	1362	2069	2667	3180	3597	4052	
Marital Status of Head	5502 ¹¹									
Whether Ever Married	5503									
What Happened Last Marriage	e 5504									
Whether Male Head w/Wife or Friend in FU	5505									
Whether Wife Worked	5506		608	1366	2073	2671	3182	3599	4054	4604
Occupation Code - Wife	5507	243	609	1367	2074	2672	3183	3601	4055	4605, 325 4842, 4937, 4962
Industry Code - Wife	5508				2075	2673	3184	3602	4056	4606, 4843, 4938, 4963
Whether Missed Work Because Others were Ill - Wife	5509									4877, 4944
Relation to Head of Ill Other - Wife	5510									4878, 4945
Number of Weeks Missed Due To Others' Illness - Wife	5511									4879, 4946

Description of Variable	1977	1968	1969	1970	1971	1972	1973	1974	1975	<u>1976</u>
Whether Missed Work Because Self Ill - Wife	5512									4880, 4947
Number of Weeks Missed Due to Illness of Self - Wife	5513									4881, 4948
Whether Took Vacation - Wife	e 5514									4883, 4942
Number Weeks of Vacation - Wife	5515									4884, 4943
Whether on Strike - Wife	5516									4885, 4949
Number Weeks on Strike - Wife	5517									4886, 4950
Whether Unemployed - Wife	5518									4887, 326 4951
Number of Weeks Unemployed · Wife	- 5519									4888, 4952
Whether Unemployed 1, 2 or More Periods - Wife	5520									4889, 4953
Number of Periods of Unemployment - Wife	5521									
Number of Weeks Worked -	5522	244 ^m	610 ^m	1368	2076	2674	3185	3603	4057	4607, 4890, 4954, 4964 ^{ªª}
Number Hours/Week Worked - Wife	5523	245 ^m	611 ^m	1369	2077	2675	3186	3604	4058	4608, 4891, 4955, 4965 ^{aa}

Description of Variable	1977	1968	1969	1970	1971	1972	1973	1974	1975	1976	
Whether Children Under 12 in FU Now	5524										
Whether Wife Employed Now	5525									4776	
Mode of Child Care - lst Mention	5526						3192	3614		4777	
Mode of Child Care - 2nd Mention	5527						3193	3615		4778	
Hours/Week Childcare	5528^{mm}						3195	3617^{mm}		4779	
Whether Childcare Paid	5529										
Cost/Week Childcare	5530						3196	3618		4782, 4783	
Number of Times Childcare Arrangements Failed	5531						3197	3619		4786	327
Who Stayed Home for Child- care Breakdowns	5532									4787	
How Head Feels About Wife Working	5533										
Number of Hours/Week Spent on Housework - Wife	5534									4768 ^{bi}	à
Number of Hours/Week Spent on Housework - Head	5535									4609	
Whether Others Help with Housework	5536		618	1377	2089	2690	3205	3624		4610	
Whether Used Food Stamps Last Year	5537		634 ⁿ								
Whether Eligible for Food Stamps Last Year	5538										

Description of Variable	1977	1968	1969	1970	1971	1972	1973	1974	1975	1976	
Why Didn't Get Food Stamps	5539										
Bkt. Total Farm Receipts	5540	249	695	1381	2093	2694	3206	3625	4065	4611	
Whether Owns Business	5541	250 ⁿ	696 ⁿ	1382	2094	2695	3207	3626	4066	4612	
Whether Business Incorportd.	5542	250 ⁿ	697 ⁿ	1383	2095	2696	3208	3627	4067	4613	
Whether Income From Welfare, ADC, SSI	5543										
Whether Helped With Other Bills	5544										
What Paid For	5545										
Whether Used Medicaid	5546										
Whether Income from Social Security	5547								4070	4614	328
Whether Medicare	5548										
Whether Others with Income, From Welfare, ADC, SSI	5549										
Whether Others Used Medicaid	5550										
Whether Others with Social Security	5551										
Whether Others Have Medicare	5552										
Whether Lump Sum Payments	5553		718	1384	2096	2702	3209	3628	4074	4618	
Bkt. Lump Sum Payments	5554		719 ^s	1385	2097	2703	3210	3629	4075	4619	
'Whether Outside Dependents	5555		732	1399	2111	2708	3211	3630	4076	4620	
Number of Outside Dependents	5556		733 ⁿ	1400 ⁿ	2112	2709	3212	3631	4077	4621	

Description of Variable	1977	1968	1969	1970	1971	1972	1973	1974	1975	1976
Whether Dependent for More Than Half of Support	5557	278 ⁿ	734					3632	4078	4622
Number of Dependents Supported	5558	278 ⁿ	735 ⁿ	1401 ⁿ	2113	2710	3214	3633	4079	4623
Whether Member of Labor Union	5559	294 ⁿ	766	1434	2145	2787		3636	4087	4624
Whether Limitation on Health - Head	5560	216 ⁿ	743 ⁿ 744 ⁿ	1410	2121 ⁿ 2122 ⁿ	2718	3244	3666	4145	4625
How Much Limitation on Health - Head	5561	216 ⁿ				2719 ⁿ	3245 ⁿ	3667 ⁿ	4146 ⁿ	4626 ⁿ
Whether Others in FU	5562									
Whether Others Need Extra Care	5563		748	1414	2126	2722				4627 329
Relationship to Head of Person Needing Extra Care	5564		749 ⁿ	1415	2127	2723				4628
Age of Person Needing Extra Care	5565		750 ^m	1416	2128	2724				4629
Whether New Wife in FU	5566						3215	3637	4101	4694
Wife's Education	5567	246 ^m				2687 ^m	3216 ^m	3638 ^m	4102	4695, 4755
Whether Wife Had Other Training	5568								4103	4696
Type of Training - Wife	5569								4104	4697
Whether College Degree - Wife	5570								4105	4698, 4761
Whether Advanced Degree - Wife	5571								4106	4699, 4762

Description of Variable	1977	1968	1969	1970	1971	1972	1973	1974	1975	1976
Education - Wife's Father	5572							3608	4108	4753
Education - Wife's Mother	5573							3609	4109	4754
Number of Years Worked Since Age 18 - Wife	5574							3610	4110	4989
Number of Years Worked Full Time - Wife	5575							3611	4111	4990
Percent Time Worked Part Time - Wife	5576							3433	4112	4991
Accuracy, Percent Part Time Work - Wife	5577							3434	4113	4992
Whether New Head	5578		791 ^e	1461	2165	2791	3217	3639	4114	4658
State Where Father Grew Up - Head	5579			1454	2166	2792	3218	3640	4115	4659
County Where Father Grew UP - Head	5580			1455	2167	2793	3219	3641	4116	4660
State Where Mother Grew Up - Head	5581			1456	2165	2794	3220	3642	4117	4661
County Where Mother Grew UP - Head	5582			1457	2169	2795	3221	3643	4118	4662
Father's Occupation - Head	5583			1458	2170	2796	3222	3644	4119	4663
Occupation - First Full Time Job - Head	5584			1459	2171	2797	3223	3645	4120	4664
Whether Has Mostly Worked in Same Occupation - Head	5585			1460	2172	2798	3224	3646	4121	4665

Description of Variable	1977	1968	1969	1970	1971	1972	1973	1974	1975	1976
Age of Oldest Child - Head	5586		562	1462	2173	2799	3225	3647	4122	4666
Age of Second Oldest Child Head	- 5587		563	1463	2174	2800	3226	3648	4123	4667
Age of Third Oldest Child Head	5588		564	1464	2175	2801	3227	3649	4124	4668
Total Number of Children	5589		565	1465	2176	2802	3228	3650	4125	4669
Number of Children by Age 25	5590		566	1466	2177	2803	3229	3651	4126	4670
Number of Siblings	5591	316	567	1467	2178	2804	3230	3652	4127	4671
Whether Older Siblings	5592							3635	4128	4672
Type Area Grew Up	5593	312^n	786	1476	2188	2814	3232	3654	4130	4673 331
State Where Grew Up	5594	311 ⁿ	787	1477	2189	2815	3233	3655	4131	4674
County Where Grew Up	5595		788	1478	2190	2816	3234	3656	4132	4675
Number of Regions Lived In	5596		789 ^d	1479	2191	2817	3235	3657	4133	4676
Number of States Lived In	5597		790 ^d	1480	2192	2818	3236	3658	4134	4677
Whether Moved For a Job	5598	204^{t}	797	1481	2193	2819	3237	3659	4135	4678
Whether Refused to Move For a Job	5599	205 ^t	798	1482	2194	2820	3238	3660	4136	4679
Economic Situation of Parents	5600	317	792	1483	2195	2821	3239	3661	4137	4680
Education of Father	5601	318	793	1484	2196	2822	3240	3662	4138	4681
Education of Mother	5602							3634	4139	4682
Whether Veteran	5603	315	796	1487	2199	2825	3243	3665	4140	4683

Description of Variable	1977	1968	1969	1970	1971	1972	1973	1974	1975	1976	
Number of Years Worked Since Age 18	5604							3620	4141	4630	
Number of Years Worked Full Time	5605							3621	4142	4631	
Percent Time Worked Part Time	5606							3435	4143	4632	
Accuracy, Part Time Work	5607							3436	4144	4633	
Education	5608	313 ^m	794 ^m	1485 ^m	2197 ^m	2823 ^m	3241 ^m	3663 ^m	4093	4684	
Whether Received Other Training	5609	314 ⁿ	795 ⁿ	1486 ⁿ	2198 ⁿ	2824 ⁿ	3242 ⁿ	3664 ⁿ	4094	4685	
Type of Training	5610	314 ⁿ						3664	4095	4686	
Whether Has Trouble Reading	5611								4096	4687	332
Whether Received Other Schooling	5612	314 ⁿ	795 ⁿ	1486 ⁿ	2198 ⁿ	2824 ⁿ	3242^{n}	3664 ⁿ	4097	4688	
Type of Other Schooling	5613	314 ⁿ	795 ⁿ	1486 ⁿ	2198 ⁿ	2824 ⁿ	3242^{n}	3664 ⁿ	4098	4689	
Whether College Degree	5614								4099	4690	
Whether Advanced Degree	5615								4100	4691	
Whether Permit Religious Preference	5616									4692	
Religious Preference	5617			1431	2187	2813	3231	3653	4129	4693	
Respondent-by Relation to Head	5618	180 ⁿ	800 ⁿ	1489 ⁿ	2201 ⁿ	2827 ⁿ	3248	3670	4149	4700	
Number of Calls to DU	5619	182	802	1491	2203	2829	3249	3671	4150	4701	

Description of Variable	1977	1968	1969	1970	1971	1972	1973	1974	1975	1976	
Whether Address is Inside Limits of City of 50,000 or More	5620									4702	
City in Which DU is Located	5621	188	808	1497	2209	2835	3250	3672	3933	4703	
Distance to Center of City	5622	189	809	1498	2210	2836	3251	3673	3834	4704	
Nearest City of 50,000 or More	5623	188	808	1497	2209	2835	3250	3672	3933	4705	
Distance to Center of City	5624	189	809	1498	2210	2836	3251	3673	3934	4706	
Whether DU Inside Limits of City of 50,000 or More	5625		807	1496	2208	2834				4707	333
Total FU Money Income	5626	81	529	1514	2226	2852	3256	3676	4154	5029	
Total Labor Income - Head	5627	74	514	1196	1897	2498	3501	3463	3863	5031	
Sum of Miscellaneous Transfers - Head & Wife	5628		525	1527	2239	2865	3269	3689	4168	5044	
Money, Income/Needs	5629	325	835 ^u	1530	2242	2868	3272	3692	4171	5047	
Annual Food Standard	5630	31	494	1605	2317	2892	3274	3694	4173	5049	
Average Hourly Earnings - Head	5631	337^{v}	871	1567	2279	2906	3275	3695	4174	5050	
Average Hourly Earnings - Wife	5632	338 ^v	873	1569	2281	2908	3277	3697	4176	5052	
Current Region	5633	361^n	876 ⁿ	1572	2284	2911	3279	3699	4178	5054	
Region Grew Up	5634	362 ⁿ	877 ⁿ	1573	2285	2912	3280	3700	4179	5055	

Description of Variable	1977	1968	1969	1970	1971	1972	1973	1974	1975	1976
Region Where Father Grew HP	5635			1574	2286	2913	3281	3701	4180	5056
Region Where Mother Grew HP	5636			1575	2287	2914	3282	3702	4181	5057
Geographic Mobility	5637	363	878	1576	2288	2915	3283	3703	4182	5058
Accuracy of Money Income Components	5638	364 ^w	879	1577	2289	2916	3284	3704	4183	5059
Number of Minor Assign- ments	5639		882	1580	2292	2919	3285	3705	4184	5060
Number of Major Assign- ments	5640		883	1581	2293	2920	3286	3706	4185	5061
Value per Room	5641	373 ^g	884	1582	2294	2921	3287	3707	4186	5062
Bkt Actual Minus Required Rooms	5642	381	891	1588	2300	2927	3292	3712	4191	5067
Persons per Room	5643	382 ^g	892	1589	2301	2928	3293	3713	4192	5068
Number of Adults in Family	5644	116 ^g	894	1591	2303	2930	3295	3715	4194	5070
Bkt. Age of Head	5645	368	1009		2319	2934	3298	3717	4196	5072
Bkt. Age of Wife	5646	369	1012		2320	2935	3299	3718	4197	5073
Bkt. Education of Head	5647	313	794	1485	2197	2823	3241	3663	4198	5074
Bkt. Education of Wife	5648	246				2687	3216	3638	4199	5075
Federal Income Tax Low Income Credit	5649									5076
Marital Status	5650	239 ^r	607	1365	2072	2670	3181	3598	4053	4603

Description of Variable	1977	1968	1969	1970	1971	1972	1973	1974	1975	1976	
Decile on Family Money Income	5651	999	990	1610	2322	2951	3302	3722	4202	5077	
Decile on Family Money Income/Needs	5652	1002	991	1611	2323	2952	3303	3723	4203	5078	
Number of Children Ages 1-2	5653								4207	5079	
Number of Children Ages 3-5	5654								4208	5080	
Number of Children Ages 6-13	5655								4209	5081	
Number of Females Ages 14-17	5656								4210	5082	
Number of Males Ages 14-17	5657								4211	5083	335
Number of Females Ages 18-20	5658								4212	5084	
Number of Males Ages 18-20	5659								4213	5085	
Number of Females Ages 21-29	5660								4214	5086	
Number of Males Ages 21-29	5661								4215	5087	
Race (from 1972)	5662	181	801	1490	2202	2828	3300	3720	4204	5096	
Split Sample	5663								4205	5097	
10-Year Family Composition Change	5664										

Description of Variable	1977	1968	1969	1970	1971	1972	1973	1974	1975	1976
1972 Weight	5665					2968 ^y	3301 ^y	3721 ^y	4224 ^y	5099 ^y
Shortage/Surplus of Unskilled Male Labor	5666			1619	2331	2960	3304	3724	4225	5107
Market for Unskilled Females vs. Males	5667			1620	2332	2971	3305	3725	4226	5108
Market for Unskilled Nonwhites vs. Whites	5668			1621	2333	2962	3306	3726	4227	5109
Typical Wage	5669	413		1622	2334	2963	3307	3727	4228	5110
Difference Between Male and Female Wages	5670			1623	2335	2964	3308	3728	4229	5111
Unemployment Rate	5671	414 [×]		1624^{x}	2336 [×]	2965^{x}	3309 [×]	3729^{\times}	4230	5112 336
Change in Marital Status	5680		5672	5673	5674	5675	5676	5677	5678	5679

NONCOMPARABILITY NOTES

^aNo missing data codes for this variable.

^bIn 1972 there are <u>four</u> codes for this variable. However, they may be combined to produce comparable categories.

^cCodes have been added for special situations as they have arisen during the course of the study. See tape codes for specifics.

^dCode is truncated; see tape code.

⁶Missing data code was included for this variable; in other years it was unnecessary.

 $^{\mathrm{f}}$ This variable cannot be made comparable to the other years' variables.

⁹Field width differs. Variables may be made comparable by truncating.

^hIn 1968, illness hours were calculated differently; only eight hours per day were allowed after the first eight weeks, as opposed to twelve in subsequent years.

¹Alcohol and cigarette costs were asked in these years, and subtracted from the food bill if the respondent said they were included. Therefore, these variables may not be strictly comparable.

^jThere is a greater possibility of double counting of food subsidies, which has largely been eliminated since 1972 with V's 2482, 3447, 3848, and 4361.

^kThis variable occasionally includes others; thereafter <u>only</u> Head and/or Wife were included.

Dates differ; check tape codes.

^mBracketed variable only is available. Fields may be bracketed for comparability.

ⁿCoding structure and/or categories differ; see tape code for details.

- $^\circ \mathrm{Combines}$ information on all Heads regardless of variations in employment status.
- ^pIn this variable, code 999 includes those who do not have an hourly wage (e.g., salaried, paid by piecework, or on commission). The other comparable variables include such persons in the 000 code.

^{$^{q}}This variable can be made comparable by recoding such that 3=1 and 1=3.$ ^{r On this variable, code 8 may be combined with code 1 for comparability.}</sup> ^sIf Variable 718 was coded 9, NA, then this variable was also coded 9 in contradistinction to other years, where it was coded 0.

^tNot asked of retired, housewives, students, or permanently disabled Heads. After 1968, all new Heads were asked these questions regardless of employment status. Therefore, these variables provide no information for FU's where the Head is the same as in 1968 and was not in the labor force in 1968.

^uDoes not include adjustment for farmers.

^vIn 1968, 9's were coded instead of 0's when Head did no work for money and therefore had no hourly earnings.

"Contains some components which were not available in later years. Thereafter, new components were added. See tape codes for details.

^xBracket differs from later years'.

^yNote that these are <u>strictly noncomparable</u> to V's 1139, 1609 and 2321, which are <u>1968</u> weights; also, the 1977 V5065 has been updated to account for marriages to nonsample persons since 1972.

²Extra value of food received with food stamps was added into this variable in 1972 if V2482=5.

- ^{aa}Note that V4344, Wife's work hours, is reported by the Head of the family, whereas V4718 is taken from Wife's interview. No attempt has been made to reconcile disparities between these two variables, since comparability of V4344 with other years could be affected. Also, weeks and hours components are located in both interviews.
- ^{bb}In 1976, Head's and Wife's housework hours are asked in the separate interview schedules; in other years they were always reported by the Head. In 1968-1974, V's 481, 1154, etc. report annual housework hours for Wife or unmarried Head, and V's 483, 1156, etc. are those for married male Heads.
- ^{cc}V4322 is comparable only with the 1968 and 1969 mortgage payment variables. In 1970-1972, \$100 was subtracted for insurance premiums if they were included in the payments; property taxes were imputed and then also subtracted if included.
- ^{dd}There was no missing data on property tax variables in 1968-1975 because they were imputed. Refer to tape codes for those years for formula.
- ^{ee}In 1975, these variables include <u>both</u> Heads employed by others <u>and</u> those who work for someone else as well as themselves.
- ^{ff}In 1976, number of <u>months</u> was coded. In previous years, a bracket code on number of <u>years</u> was used; V4480 and V4488 were treated as one question, "HOW long have you had your present job?"
- ^{gg}In previous years, all illness hours were combined, and all strike and unemployment hours were combined.

- ^{hh}In 1976, separate questions were asked of those receiving different forms of compensation. Previously, all were treated identically.
- ⁱⁱThrough 1976, alimony and child support were treated as one; subsequently alimony has been separated and classified as taxable income.
- ^{jj}These variables, from 1968-1976, combine workmen's compensation and unemployment compensation.
- ^{kk}In 1976, these variables included <u>both</u> those working for someone else and those working for someone else and self (V4461=1&3).

 $^{\rm 11}{\rm For}$ marital status ${\rm \underline{strictly}}\ {\rm comparable}$ to previous year, see V5650.

^{mm}For these years, hours spent in public schools have been eliminated from these variables. PART 3: Numerical Index of Ten-Year Individual Code

The 1977 individual variables are listed in numerical order, with the comparable 1968-1976 variables included. Where blanks occur there is no similar data item from previous years for that particular 1977 variable. Thus, this index does not include all the merged-tape individual variables. There are a few differences in field width and coding format, which have been annotated.

NUMERICAL INDEX OF TEN-YEAR INDIVIDUAL CODE

Description of Variable	1977	1968	1969	1970	1971	1972	1973	1974	1975	1976
1977 Interview Number	5847									
Sequence Number	5848		5698	5714	5731	5748	5769	5783	5798	5823
Relationship to Head	5849	5687	5700	5715	5732	5749	5770	5784	5799	5824
Age of Individual	5850	5685	5701	5716	5733	5750	5771	5785	5800	5825
Sex of Individual	5851	5686	5702	5717	5734	5751	5772	5786	5801	5826
Person Number	5852	5684	5699	5719	5735	5752	5773	5787	5802	5827
Marital Status	5853								5803	5828
Moved In/Out.	5854	5690ª	5703	5718	5736	5753	5774	5788	5804	5829
Month Moved In/Out	5855								5805	5830
Year Moved In/Out	5856								5806 ^f	5831 ^f 341
Whether Stopped School	5857	5688 ^b	5704	5720	5737	5754	5775	5789	5807	5832
Highest Grade Finished	5858	5689		5721	5738	5755	5776	5790	5808	5833
Hours/Week Spent on Housework	5859		5705	5722	5739	5757	5777	5791		5834
Whether Disabled/Requires Extra Care	5860		5706 ^e	5723 ^e	5740 ^e	5758				5835
Whether Respondent	5861		5707	5724	5741	5759	5778	5792	5809	5836
Type of Taxable Income	5862	5691°	5708 [°]	5725°	5742 [°]	5760°	5779 [°]	5793 [°]	5810	5837
Total Taxable Income	5863								5812	5838
Accuracy of Taxable Income	5864								5813	5839
Annual Hours Worked	5865	5693^{d}	5710^{d}	5727^{d}	5744^{d}	5762^{d}	5781^{d}	5796^{d}	5816	5840
Accuracy of Annual Work Hours	5866								5817	5841
Annual Unemployment Hours	5867								5818	5842
Accuracy of Annual Unemployment Hours	5868								5819	5843

Description of Variable	1977	1968	1969	1970	1971	1972	1973	1974	<u>1975</u>	1976
Type of Transfer Income	5869							5794 ^g	5811 ^g	5844^{g}
Total Transfer Income	5870								5814	5845
Accuracy of Transfer Income	5871								5815	5846
Revised Person Number	5872									
Individual Weight	5873					5767 ^e			5821 ^e	

NONCOMPARABILITY NOTES

^aIn 1968, no movers-out were coded. See tape code.

^bThe code for this variable is the reverse of that for the other years.

^cCodes for type of income have changed very much over the years, One can extract whether labor vs. asset vs. transfer from the variables listed in the index. See tape codes for further details.

^dMissing data were coded in 1968-1974 on this variable; in 1975 the system was changed, and accuracy codes are now included. See notes below.

^eV5873 includes updates for children born into the sample, as well as for movers in and out.

^fIn 1975 and 1976, only the last digit of year moved in/out was coded.

^gIn 1974, transfer income is defined only as including or not including welfare payments. In 1975 and 1976, transfer income type is divided into the various components that are normally coded on this study. In 1977, this variable is further divided to separate alimony from child support and unemployment from workmen's compensation, and the code of necessity becomes a two-digit one.

NOTES ON COMPARABILITY OF INDIVIDUAL INCOME

Due to a growing demand for more detailed information on individual incomes, each person's income was split into taxable and transfer amounts for 1975, 1976 and 1977 waves. By adding these two components, new variables can be created that will be comparable to the individual's total money income of the 1968 through 1974 waves.

It was also thought unnecessary to continue coding missing data on individual incomes and work hours, as had been done since 1968, because editors must assign amounts for family tape totals anyway. Therefore, each income and hours variable has its own accuracy code for waves VIII. For comparability, one could exclude all cases where an assignment was made in 1975 through 1977, or missing data coded in previous years. Part 4: Index of the 1977 Employment Sections

This index compares the different variables asked of Heads based on their employment status (V5373) in 1977. Some of these variables overlap. In analysis it might be desirable, for instance, to look at weeks worked in 1976 for all Heads regardless of whether they are currently employed or unemployed. With the tabulations in this index, the user can tell at a glance whether or not the same question was asked of all Heads. Using the example given above, one could generate a new variable on weeks worked in 1976 simply by adding V5417 + V5473 + V5484; since one and only one of these variables contains this information for each Head, the other two containing zeros show that the question is inappropriate.

A separate column has been added for comparable data items asked of Wives in Section G so that Head-Wife comparisons may be made.

1977 Comparative Index for Sections D. Employment;E. Unemployed, Looking for Work; F. Retired, Housewife, Student/, and the Portions of Section G that Apply to Working Wives

The following is a list of all comparable variables from all three sections

Description of Variable	Head Employed (V5373=1-2)	Head Unemployed (V5373=3)	Head Retired,etc. (V5373=4-8	Wife (V5506=1)
Occupation	V5374	V5455*	V5482*	V5507*
Industry	V5375	V5456*	V5483*	V5508*
Weeks Worked in 1976	V5417	V5473	V5484	V5522
Hours/Week Worked in 1976	V5418	V5474	V5485	V5523
What Happened to Job	V5399	V5458	V5487	

Variables comparable between Sections D and E only are:

Whether Supervises Others	V5379	V5457	
Whether Missed Work Because Others Ill in 1976	V5403	V5462	V5509
Who Ill/Wife, Child, etc.	V5404	V5463	V5510
Number Weeks Others Ill	V5405	V5464	V5511
Whether Missed Work Because Self Ill in 1976	V5406	V5465	V5512
Number Weeks Self Ill	V5407	V5466	V5513
Whether Took Vacation in 1976	V5409	V5460	V5514
Number Weeks Vacation Taken	V5410	V5461	V5515
Whether on Strike in 1976	V5411	V5467	V5516
Number Weeks on Strike	V5412	V5468	V5517
Whether Unemployed in 1976	V5413	V5469	V5518
Number Weeks Unemployed	V5414	V5470	V5519
Whether One or Several Periods Unemployed	V5415	V5471	V5520
Number Periods Unemployed	V5416	V5472	V5521
Number of Miles to Work	V5439	V5475*	
Mode of Transportation to Work	V5440	V5476**	

*In Sections E, F and G (Wives), these data refer to the last jobs held, usually in 1976, and therefore the information is not <u>current</u> for these respondents.

**In Section F, this job is in a highly-speculative Frame.

Description of Variable	Head Employed (V5373=1-2)	Head Unemployed (V5373=3)	Head Retired,etc. (V5373=4-8)	Wife (V5506=1)
Variables Comparable Between Sections E and F Only Are:				
Occupation Sought		V5441	V5491**	
Hourly wage Sought		V5442	V5492	
Whether Needs Training		V5443	V5493	
Whether Looking For Job In Last Four Weeks		V5444	V5496	
Number of Places Looked For A Job		V5445	V5497	
Whether Jobs Won't Take Because of Location		V5446	V5498	
Whether Jobs Won't Take Because of Hours		V5447	V5499	
Whether Jobs Not Worth Taking		V5448	V5500	
Hourly Wage of Jobs Not Worth Taking		V5449	V5501	
Questions Asked Only of Currently Employed Heads Include:				
Whether Self-employed	V5376			

V5370	
V5377,V5385	
V5378,V5386	
V5380,V5388	
V5381,V5388	
V5393,V5395	
V5394,V5396	
V5382,V5390	
V5383,V5391	
V5384,V5392	
V5397	
V5398	
V5400	
V5401	

**In Section F, this job is in a highly-speculative Frame.

Description of Variable	Head Employed (V5373=1-2)	Head Unemployed (V5373=3)	Head Retired, etc. _(V5373=4-8)	Wife (V5506=1)
Questions asked only of currently	employed Heads	include:	cont.)	
Whether New Job Pays More	V5402			
Weeks Paid Vacation	V5408			
Whether Salaried or Paid by Hour	V5420			
Regular Salary	V5421			
Whether Paid Overtime	V5422			
Overtime Salary	V5423			
Hourly Wage	V5424			
Hourly Wage for Overtime	V5425			
Mode of Pay-Nonsalaried, Non- hourly Employees	V5426			
Overtime Hourly Pay	V5427			
Whether Extra Job in 1976	V5428			
Occupation - Extra Job	V5429			
Number Extra Jobs	V5430			
Hourly Wage Extra Job	V5431			
Number of Weeks Worked-Extra Job	V5432			
Hours per Week Worked-Extra Job	V5433			
Whether Could Have Worked More	V5434			
Pay/Hour To Work More	V5435			
Would Like to Work More	V5436			
Whether Could Have Worked Less	V5437			
Whether Wanted Less Work	V5438			

Questions Asked Only of Currently Unemployed Heads Include:

Whether Willing to Move to Get Job	V5450
How Much Paid to be Willing to Move	V5451
Why Would Not Move For Job	V5452
How Long Looking for Work	V5453
Whether Ever Employed	V5454
Year Last Worked	V5459

Description of Variable	Head Employed (V5373=1-2)	Head Unemployed (V5373=3)	Head Retired,etc. (V5373=4-8)	Wife (V5506=1)
Questions Asked Onl	y of Retired,	Etc. Heads Ir	nclude:	
Whether Worked For Money in 1976			V5479	
Whether Might Work in Future			V5480,V5488	
When Might Get Job			V5481,V5489	
Will/Won't Get Job			V5490	
How Could Get Training			V5494	
Whether Getting Training Now			V5495	